

Sales Overview

Year

201920202021

Month

JanFebMarAprMayJunJulAugSepOctNovDec

Customer City

All

Sub Category

All

Category

All

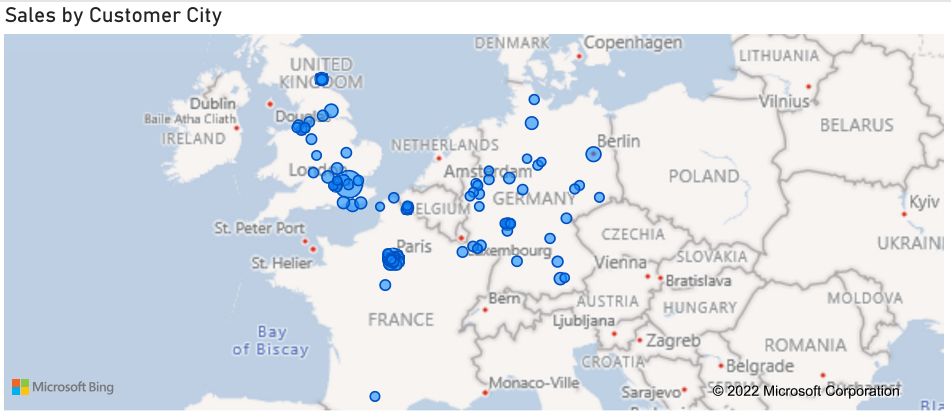
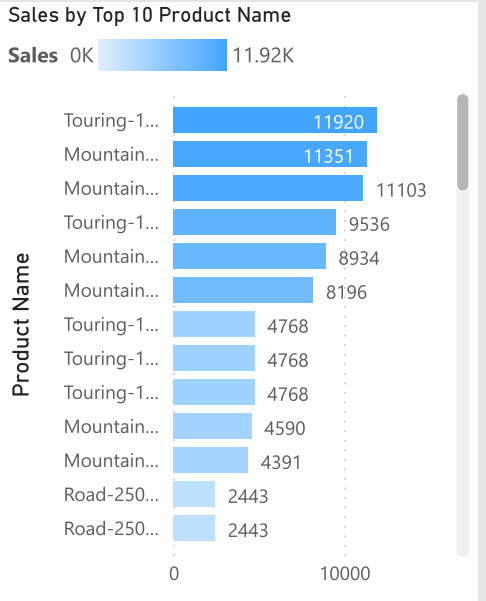
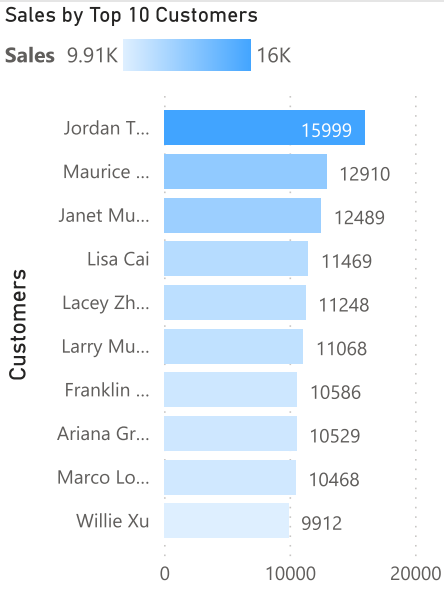
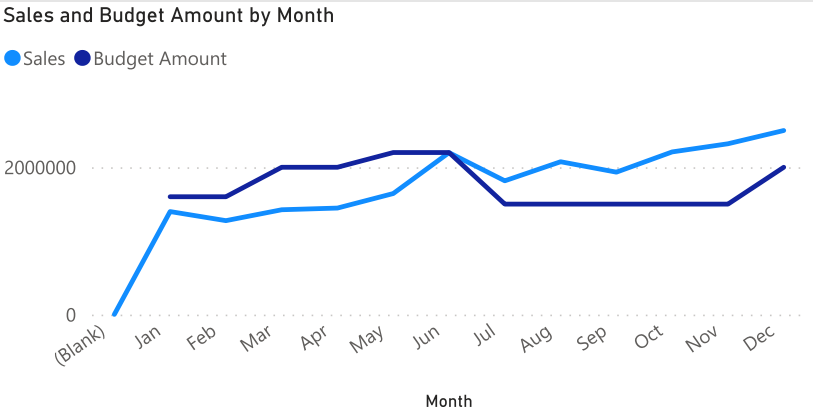
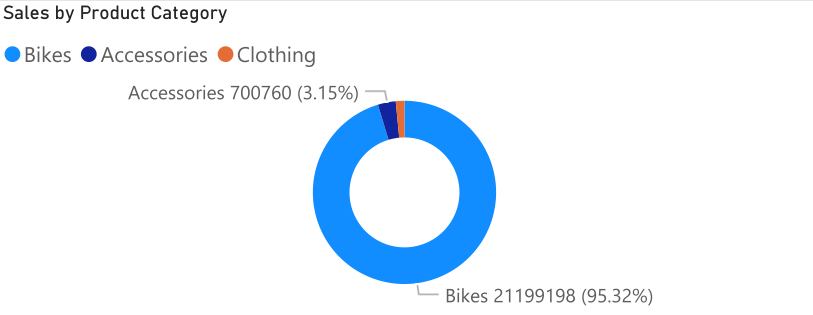
Product Name

All

KPI Name

22239730

Bud. 21100000.001139730.26 ↑



Customer Details

Year

201920202021

Month

JanFebMarAprMayJunJulAugSepOctNovDec

Customer City

All

Sub Category

All

Category

All

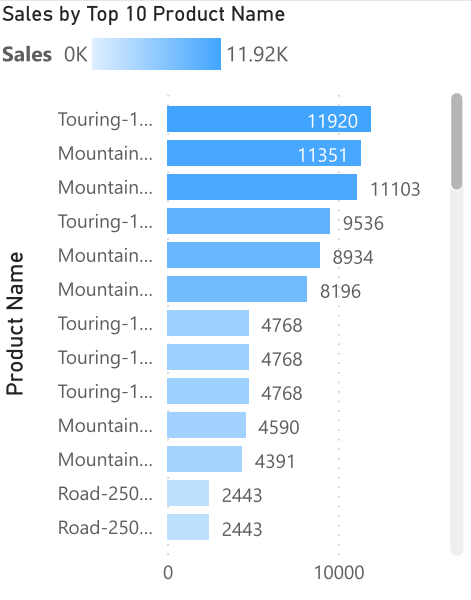
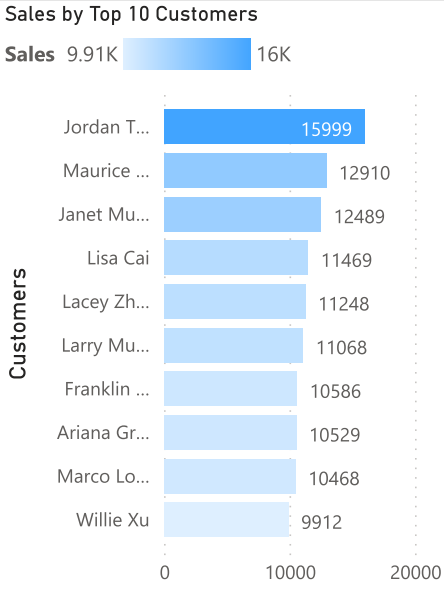
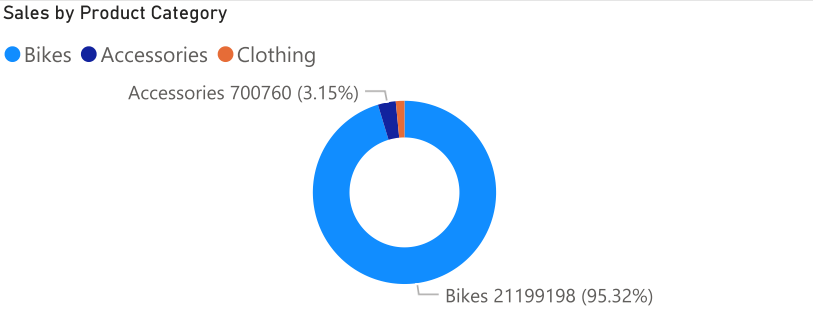
Product Name

All

KPI Name

22239730

Bud. 21100000.001139730.26



Customer Name	Jan	Feb	Mar	Apr	May	Jun	Jul	Aug	Sep	Oct	Nov	Dec	Total	
Jordan Turner	2377	2443			2355		540	2433	540		5311		15999	
Maurice Shan	4885		2322				1269		2384			2049	12910	
Janet Munoz	4876		3122							2419	2071		12489	
Lisa Cai				708	811	554		2588	2049	2428		2330	11469	
Lacey Zheng	2462					594	549	2419			2805	2419	11248	
Larry Munoz	2320				575	540		2384	2049		781	2419	11068	
Franklin Xu								2182	2334	1274	2419	2377	10586	
Ariana Gray		2502					575		2413		2620	2419	10529	
Marco Lopez		2330							2433			5705	10468	
Willie Xu			777			2071	2375			2295	2393		9912	
Katrina Tann			2443			2440	2433	2480					9796	
Total	2854	1398749	1275489	1423390	1446358	1643471	2198338	1816234	2074983	1933673	2208453	2318876	2498862	22239730