

Credit Card Transaction Report

Q4

Q3

Q2

Q1

week_start_date

All

Revenue

57M

Total Interest

8.0M

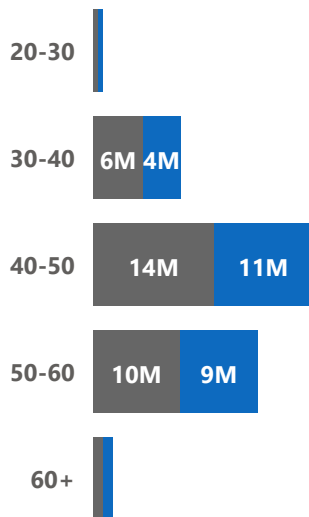
Income

588M

CSS

3.19

Revenue by Age Group



M

31M

F

26M

Swipe

Online

Chip

Gold

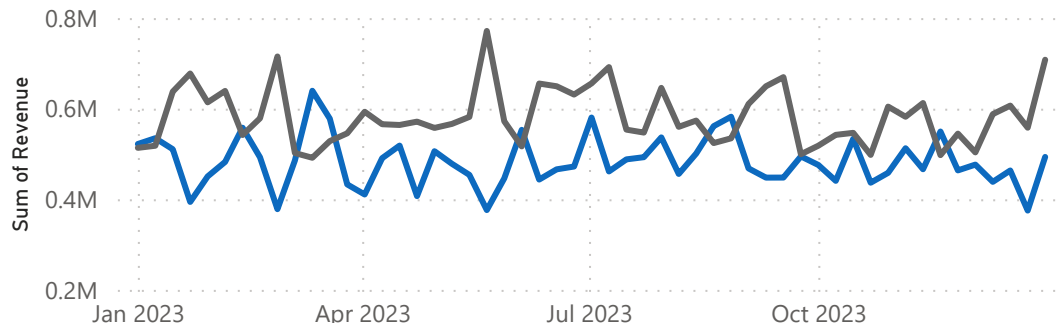
Silver

Blue

Platin...

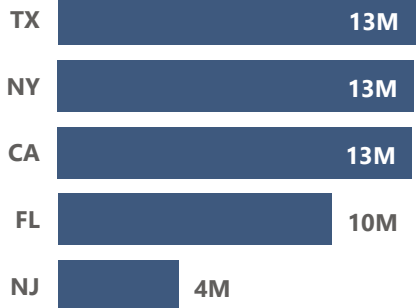
Revenue by week

gender ● F ● M

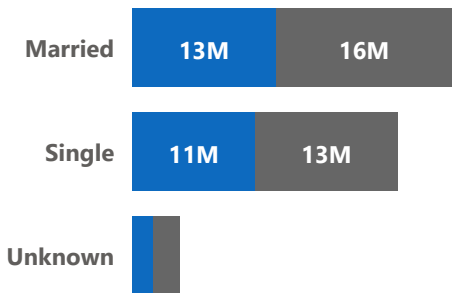


card_category	customer_job	Sum of interest_earned	Sum of Revenue
Blue	Businessman	1703759	11748783
Blue	White-collar	1241346	8754377
Blue	Govt	1078670	7665470
Blue	Selfemployeed	1077857	8066716
Blue	Blue-collar	897034	6535212
Blue	Retirees	615506	4418053
Silver	Businessman	470498	3193887
Gold	Businessman	370303	1764240
Total		7982480	56517011

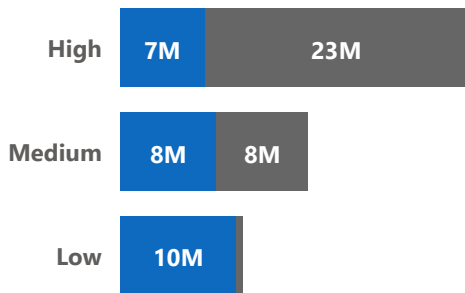
Top States



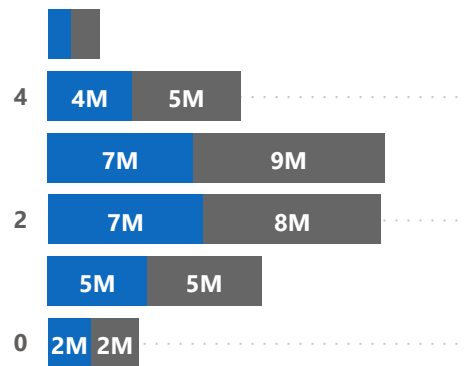
Revenue by Marital



Revenue by Income



Revenue by Dependent



Revenue by Education

