



# FORESIGHT

YOUR GATE TO SUCCESS

# INTRODUCTION

- Basis why Foresight was created :
  - It is common between students to search for information on the internet. But it's not that easy to acquire the correct info they are looking for due to the huge amount of websites on the internet . And that takes plenty of time to check the validity of the info and what source it came from ,Is it trusted ? Is it correct ? .
  - You need as a student to ask these question before you take that info

# INTRODUCTION CONT.

Mostly info comes in the form of a course and there are many websites such as Udemy which offers a huge amount of courses presented by different people .The only problem that what they offer is not validated by anyone and you probably have to purchase the course , which is not always a valid option for students. That's why we developed **Foresight** . To gather the only trusted and most validated info found on the internet .



OUR VISION

# OUR VISION

We share knowledge with the world

Whether you want to learn or to share what you know, you've come to the right place. As a global destination for online learning, we connect people through knowledge.





THE WEBSITE

# LOGIN-CREATE ACCOUNT

WELCOME TO FORESIGHT

## Login in

or use your account

Forgot your password?

[LOG IN](#)



## Hello, Friend!

Enter your personal details and start journey with us

[SIGN UP](#)

WELCOME TO FORESIGHT

## Create Account

or use your email for registration

[SIGN UP](#)

## Welcome Back!

To keep connected with us please login with your personal info

[LOG IN](#)



# LOGIN-CREATE ACCOUNT

The login page is modernly designed to be user-friendly and easy to use . The space in which it was created was well-used and made to fit the "create account" section in the same page to not confuse the user with multiple pages .

If the user wants to login with Facebook or google, the option is there for them to use.

It is accompanied with "forget your password" just in case the user forgot the password to their account .



# LOGIN-CREATE ACCOUNT

We used Firebase to be fully responsible of the authentication part . And it also fully manages users, how they enter the website , create account and their favorites.

# NAVIGATION BAR / FOOTER



**Foresight**

[Home](#)

[Categories](#) ▾

[Contact Us](#)

[About us](#)

[Log in / Sign Up](#)



**Foresight**

[Home](#)

[Categories](#) ▾

[Contact Us](#)

[About us](#)



## SITE MAP

[Home](#)  
[Categories](#)  
[About us](#)  
[Support](#)

## ABOUT FORESIGHT

We help students of all degrees and regions  
prepare for the path ahead - wherever it leads.

## AROUND THE WEB



Copyright © 2021. All Rights Reserved For BAU

Haitham Abdallah Ammar

# NAVIGATION BAR / FOOTER

You can use the navigation bar and the footer to navigate through the website with ease and to display some info related to the user.

Also the navigation bar is responsive to whether the user is signed in or not .

# HOMEPAGE –SECTION 1

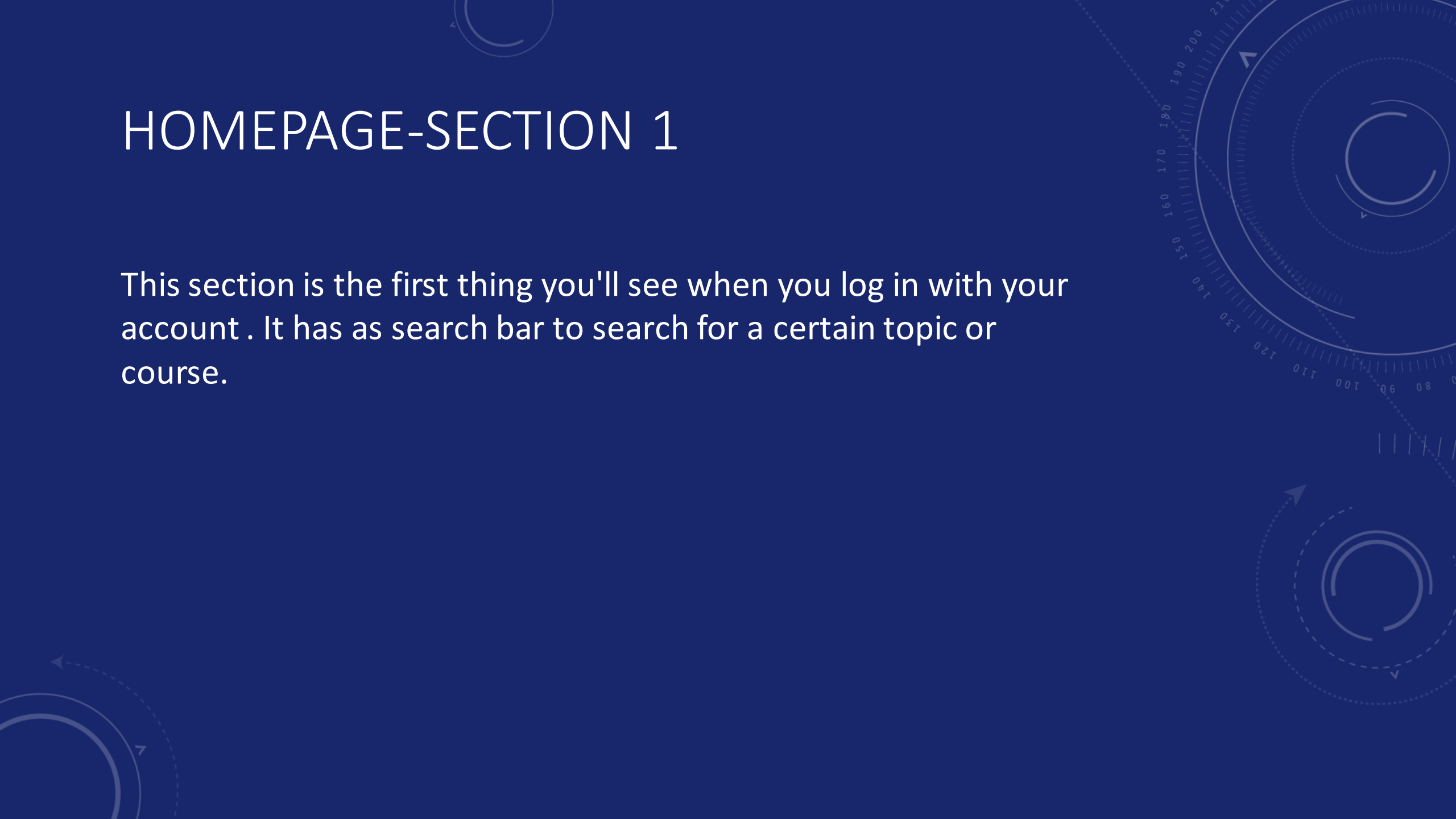
## Learning is easy.

We help students of all degrees and regions prepare for the path ahead - wherever it leads. Our curated collection of business and technical courses help students, programmers, and nonprofits go further by placing learning at the center of their strategies.



# HOMEPAGE-SECTION 1

This section is the first thing you'll see when you log in with your account . It has as search bar to search for a certain topic or course.



# HOMEPAGE –SECTION 2

Explore our schools to find your perfect program.



## Development & Software

Master your language with lessons, quizzes, and projects designed for real-life scenarios.

[Learn More](#)

## Mathematics

Study of such topics as numbers , formulas and related structures (arithmetic theory).

[Learn More](#)

## Health & Fitness

Wide range of courses in this sector, from sports science, sports psychology.

[Learn More](#)

# HOMEPAGE-SECTION 2

This section will display the current categories we have . The user will choose what they want and it will take them to courses page which will display what courses available in that section.

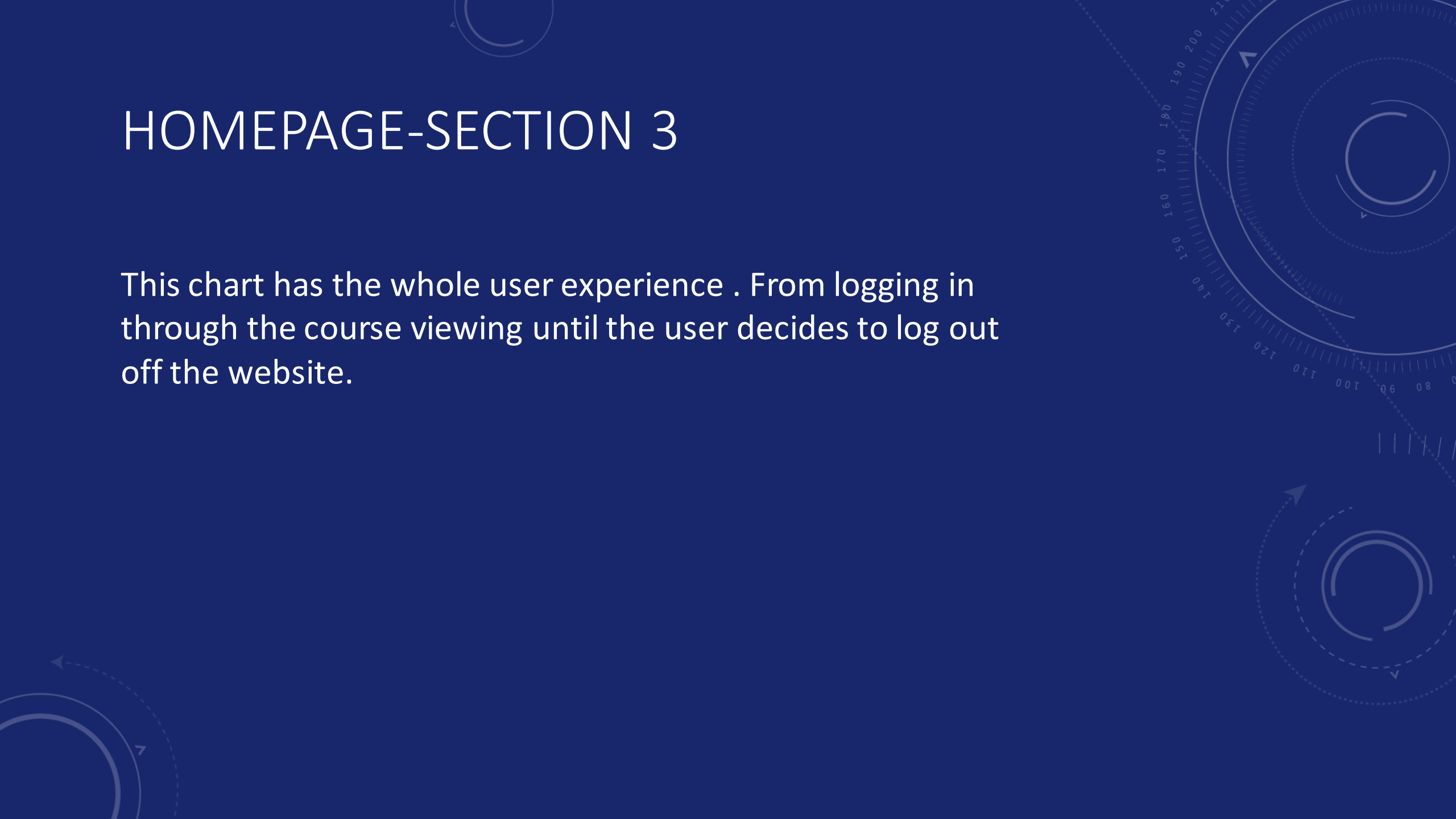


# HOMEPAGE –SECTION 3



# HOMEPAGE-SECTION 3

This chart has the whole user experience . From logging in through the course viewing until the user decides to log out off the website.



# HOMEPAGE –SECTION 4

Our teams are here to help !



Submit

# HOMEPAGE-SECTION 4

This is where you go if you had trouble in the website . Where you can send a message informing us about the problem you had . You just need to fill the fields and press "send message" and your problem will reach us .

# CATEGORIES PAGE

## Development & Software



# CATEGORIES PAGE

When you select a category from (Home page section 2) this page will display the corresponded courses to the category you chose . Then the user can choose a course to view.

# COURSE DETAILS PAGE

Modern HTML From The Beginning

FTU Free Education For Everyone  
www.FreeTutorials.us

## React – The Complete Guide

▶ 0:00 / 1:48


### HTML for beginners

★★★★★

HTML from the beginning all the way up to an expert level!! , Best HTML course in 2021

Free

Instructor

Ammar

Web Developer at Foresight

Course overview

HyperText Markup Language, commonly abbreviated as HTML, is the standard markup language used to create web pages.

Fast paced get to the point training, to learn about creating websites and using HTML code.

By the end of the course you will have the skills and know how to apply HTML to make a real website.

What you'll Learn

- Describe introduction to HTML5 and what basic web design is.
- Identify how to create a simple web page.
- Identify how to format your text.
- Identify adding web links and images.
- Demonstrate creating tables.

Course Details

- 50 hours video
- 57 article
- Downloadable Resources
- Full lifetime access
- Access on Web & Mobile
- Assignments
- Certificate on completion.

Enroll Course



# COURSE DETAILS PAGE

After you select a course from (Categories page) , this page will display details about the course along with the course itself . There is a video section viewing the course contents. And below there is a section showing details about the instructor and the intended goals after you finish the course . Besides only logged users can add the course to their favorites .

# FAVOURITES PAGE

## MY FAVOURITES

---

## MY FAVOURITES

---

### HTML

HTML from the beginning-all the way up to an expert level!!! , Best HTML course in 2021



Remove Fav



### Discrete Mathematics

Discrete Math for Computer Science Students.



### Introduction to Football (Soccer) Tactics

Course for football tactics.

# FAVORITES PAGE

Only logged in users can access this page. Where the users can add the courses they preferred to this page . Users will add courses to their favorites to make it easier to reach and manage . Courses will be displayed in cards showing some details and when you hover over them the card will flip showing (play, remove) buttons where the user can go to the course from the page or remove the course from their favorites.

# PROFILE PAGE



**Full Name**  
example@something.com

Delete Account

## Profile Settings

Name

First name

Surname

Surname

Email ID

Email

## Links

Facebook

Facebook username

Google

example@gmail.com

Save Changes

## Change Password

Old Password

Old Password

New Password

New Password

Confirm New Password

Confirm New Password

# PROFILE PAGE

This page will enable users to change their info after they created an account . They can customize their info as they like.

# ABOUT US PAGE

## About Us

### We share knowledge with the world

Whether you want to learn or to share what you know, you've come to the right place. As a global destination for online learning, we connect people through knowledge.

[Read More](#)



### Work with us

At Foresight, we're all learners and instructors. We live out our values every day to create a culture that is diverse, inclusive, and committed to helping employees thrive.

[Join our team >](#)

### See our research

We're committed to changing the future of learning for the better. Dig into our original research to learn about the forces that are shaping the modern workplace.

[Learn more >](#)

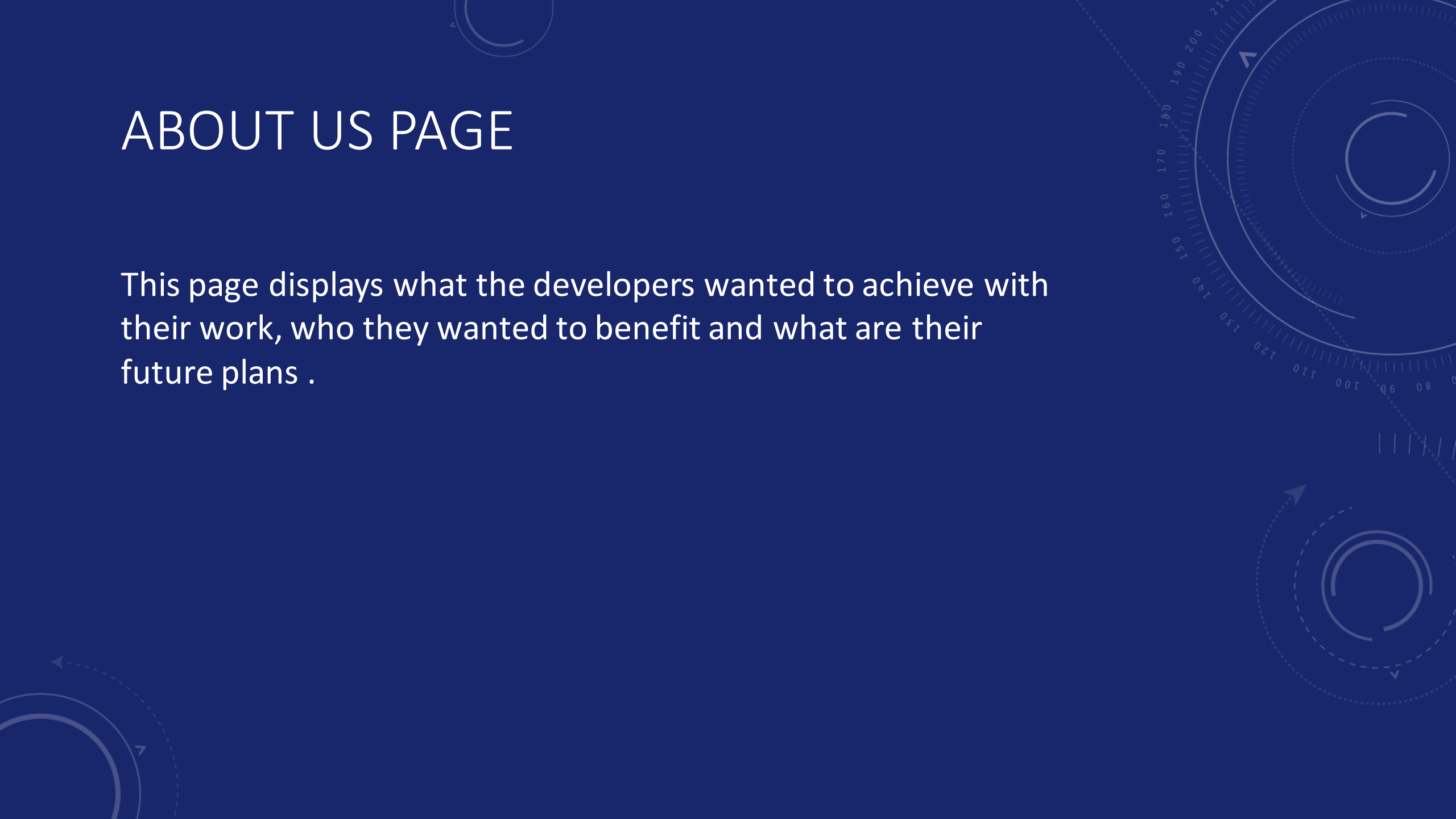
### Read our blog

Want to know what we've been up to lately? Check out the blog to get the scoop on the latest news, ideas, projects and designs, and more.

[Read now >](#)

# ABOUT US PAGE

This page displays what the developers wanted to achieve with their work, who they wanted to benefit and what are their future plans .







TECHNOLOGIES USED

# TECHNOLOGIES USED

We used a lot of different technologies such as :

- Design : Figma, AdobeXD, Photoshop.
- Front-end : HTML , CSS, JavaScript , bootstrap, jQuery, SASS.
- Animations: lottiefiles.
- Back end : Firebase JS.



CONCLUSION

# CONCLUSION

In the end we would like to thank the committee for their time.

And a special thanks to Dr.Hamzah AlDabbas for his continuous support throughout the duration of the project .  
And all the teaching staff who taught us everything we need in our college life.

And big appreciation for Dean of the College of Prince Abdullah bin Ghazi Dr. Khalaf Khtattenh .