



Freelancing: Your Path to Flexibility and Independence

This presentation explores the exciting world of freelancing and how it can offer a fulfilling career path with the flexibility and independence you crave.

by
MohanEswaran

Why Freelance?

Set Your Own Schedule

Enjoy the freedom to work when and where you want. You are your own boss.

Choose Your Clients

Select projects that align with your interests and values.

Unlimited Growth Potential

Build your skills and income with every project you take on.

Unleash Your Creativity

Become your own entrepreneur and explore new ideas.

Determining Your Expertise

Identify Your Skills

What are you good at? What are you passionate about?

Research In-Demand Skills

Explore popular freelancing fields and identify opportunities.

Develop Your Niche

Specialize in a specific area to stand out from the crowd.

Continuous Learning

Stay updated on industry trends and continuously expand your knowledge.



Building Your Online Portfolio

Showcase Your Best Work

Create a professional portfolio website or use platforms like Behance or Dribbble.

Highlight Your Skills

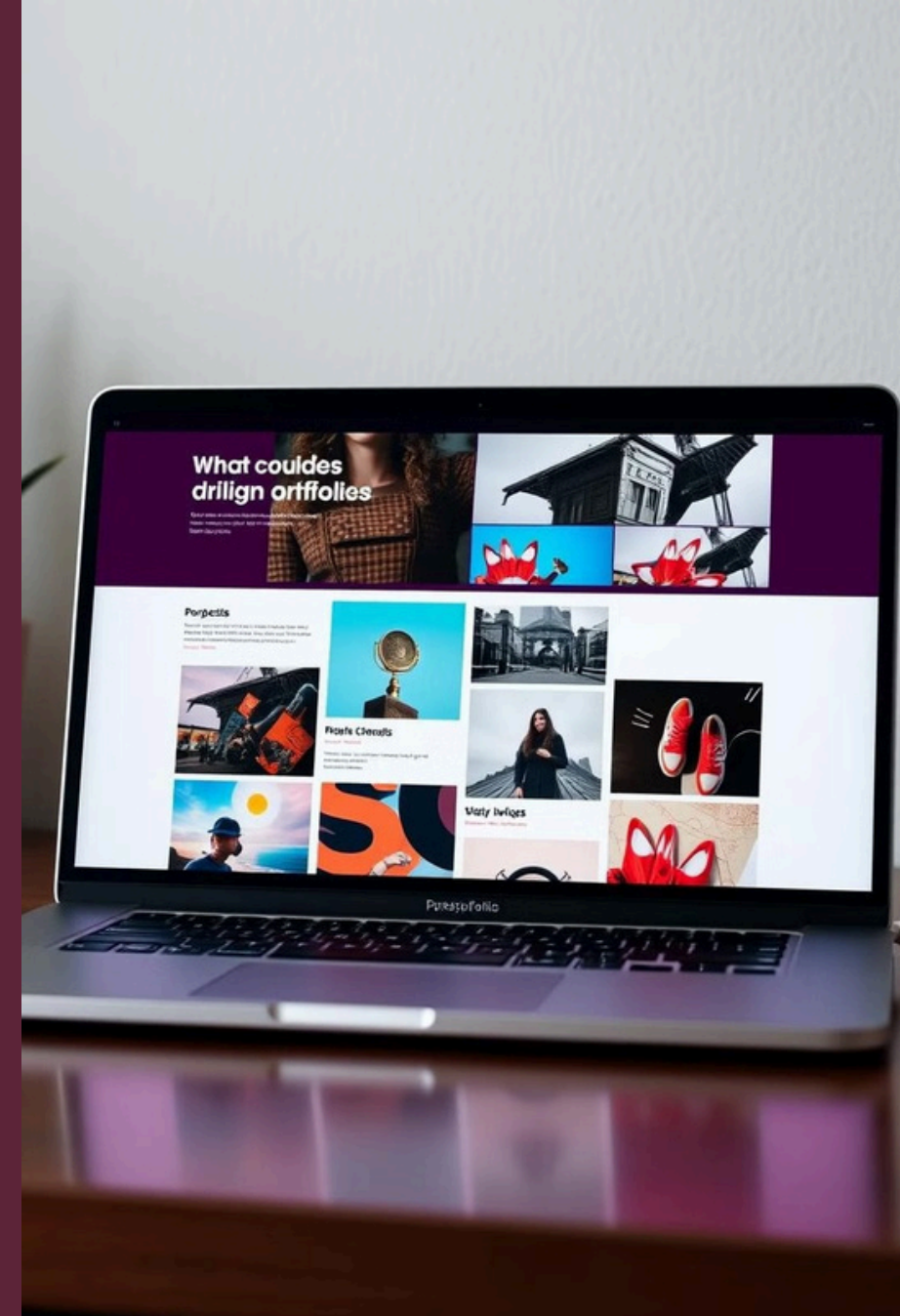
Include projects that demonstrate your abilities and experience.

Tailor Your Portfolio

Customize your portfolio to target specific clients and industries.

Gain Client Testimonials

Positive feedback from previous clients builds trust and credibility.



Crafting a Compelling Pitch



Build Relationships

Personalize your pitch to connect with potential clients.



Set Clear Expectations

Communicate timelines, deliverables, and payment terms.



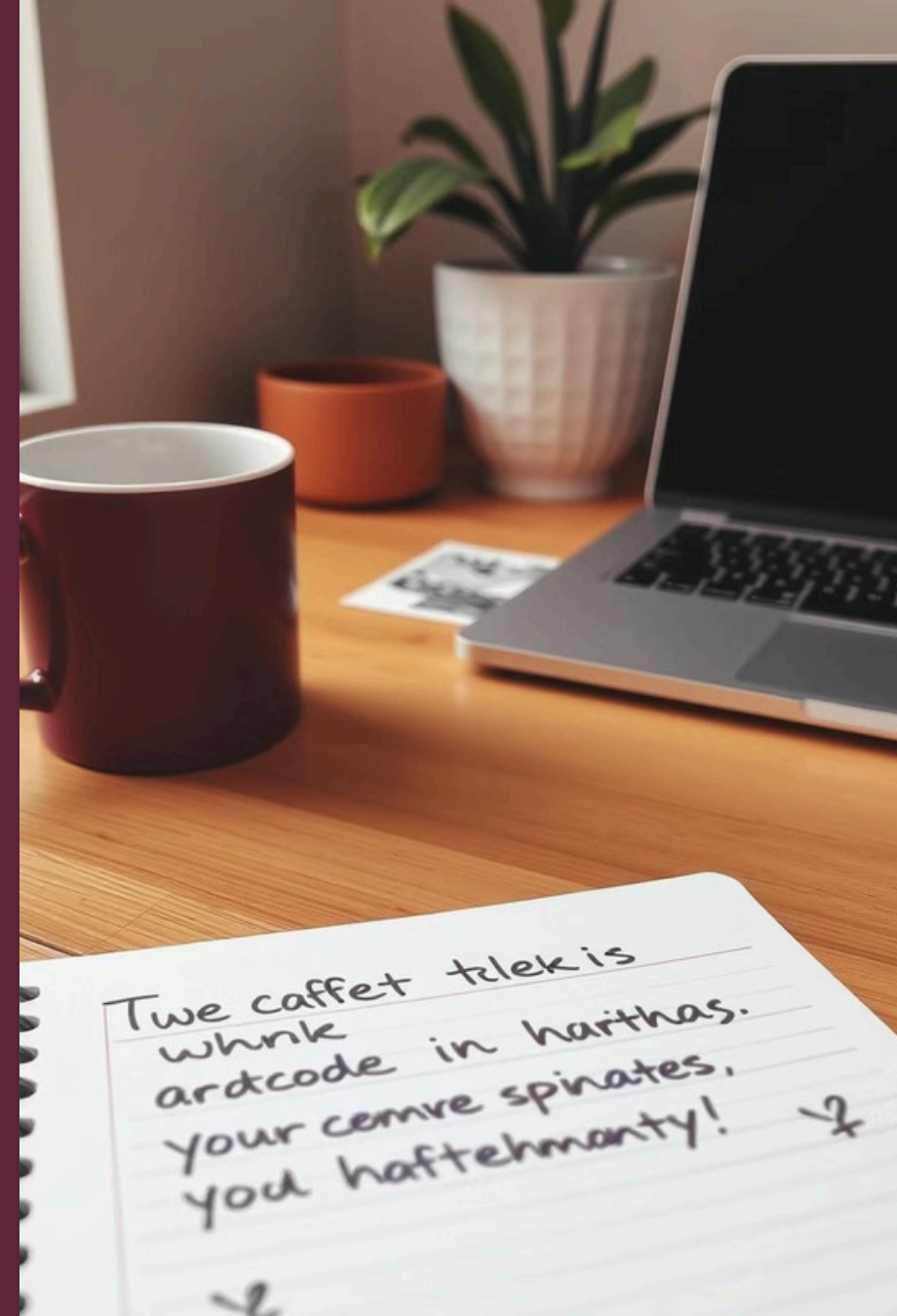
Value Proposition

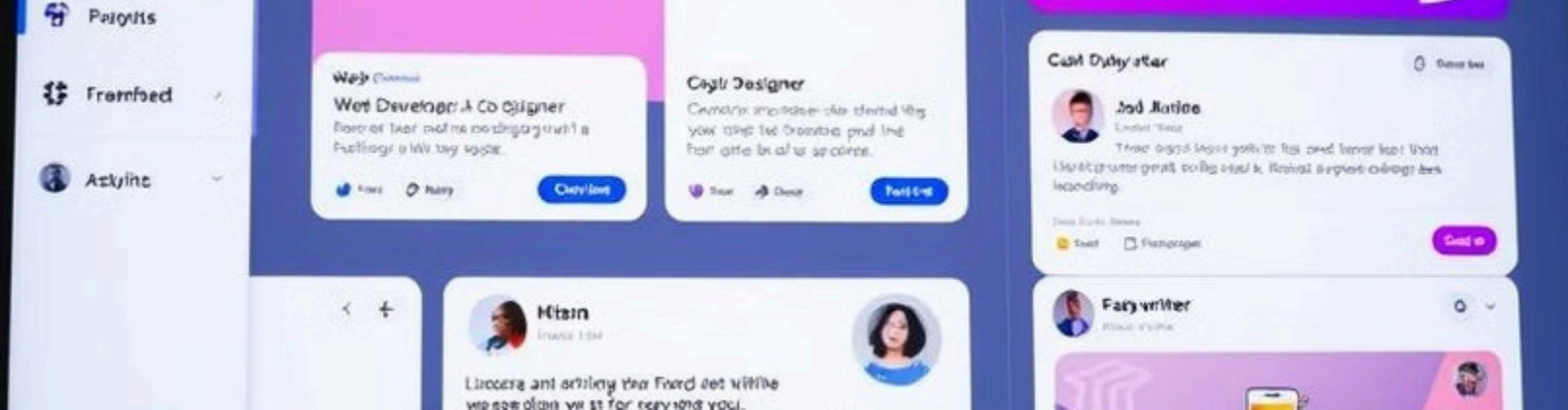
Highlight the benefits your services provide to clients.



Call to Action

Encourage clients to take the next step and hire you.





Navigating the Freelance Marketplace

1

Identify Platforms

Explore popular freelance platforms like Upwork, Fiverr, or Guru.

2

Create a Profile

Showcase your skills, experience, and portfolio.

3

Apply for Projects

Submit proposals that highlight your qualifications and enthusiasm.

4

Build Your Reputation

Deliver high-quality work and receive positive reviews.

Managing Client Relationships

1

Effective Communication

Stay in touch with clients, proactively share updates, and be responsive.

2

Clear Contracts

Establish expectations and protect yourself with detailed agreements.

3

Deliver on Time

Meet deadlines and consistently deliver high-quality work.

4

Build Trust

Be reliable, honest, and transparent with clients.



Scaling Your Freelance Business



Sample Code

```
<html>
<head>
<title>Freelancing Portfolio</title>
</head>
<body>
<h1>My Freelance Portfolio</h1>
<p>Welcome to my portfolio! I am a freelance web developer with a passion
for creating beautiful and functional websites.</p>
</body>
</html>
```



Conclusion

Embrace the freedom and independence that freelancing offers. Take the time to define your expertise, build a strong portfolio, and market your skills effectively. With dedication and hard work, you can build a fulfilling and rewarding freelance career.