

Credit card transaction report

55M

Sum of Revenue

7.84M

Sum of Interest_...

45M

Sum of Total_Tr...

656K

Sum of Total_Tr...

Card_Category	Sum of Revenue	Sum of Total_Trans_Amt	Sum of Interest_Earned
Blue	46139398	36957875	64,95,887.74
Gold	2454072	2024078	3,73,784.16
Platinum	1135608	953314	1,61,629.05
Silver	5586332	4586746	8,12,081.28
Total	55315410	44522013	78,43,382.23

Sum of Client_Num by Qtr_Mod

Q4

Q3

Q2

Q1

Average of Client_Num by Card_Category

Silver

Blue

Gold

Platinum

Week_Start_Date

All

Sum of Client_Num by Gender

F

M

Average of Client_Num by IncomeGroup

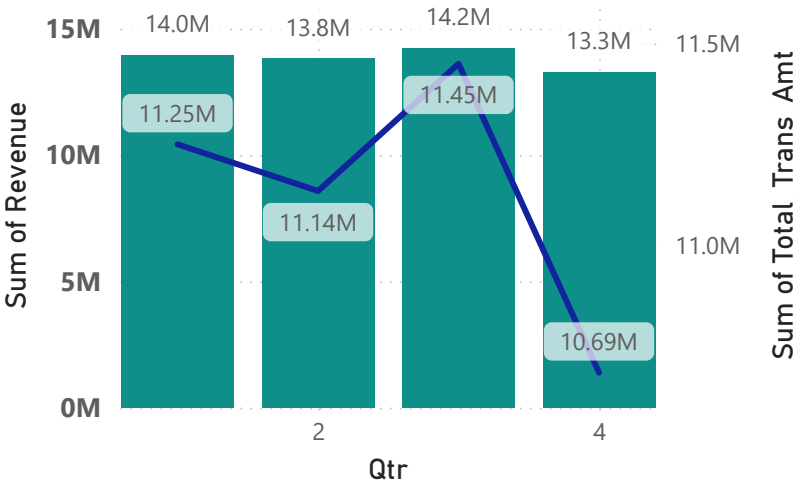
Med

Low

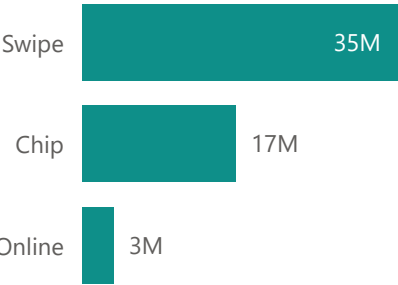
High

Qtr Revenue and Total Trans count

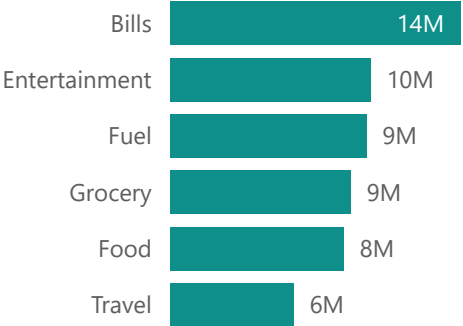
Sum of Revenue Sum of Total_Trans_Amt



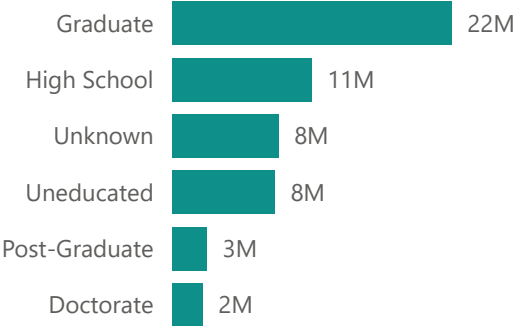
Revenue by use chip



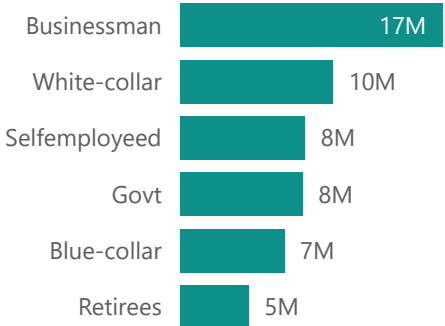
Revenue by Expenditure type



Revenue by Education



Revenue by Customer job



Revenue by Card category

