

Step 1: Scope

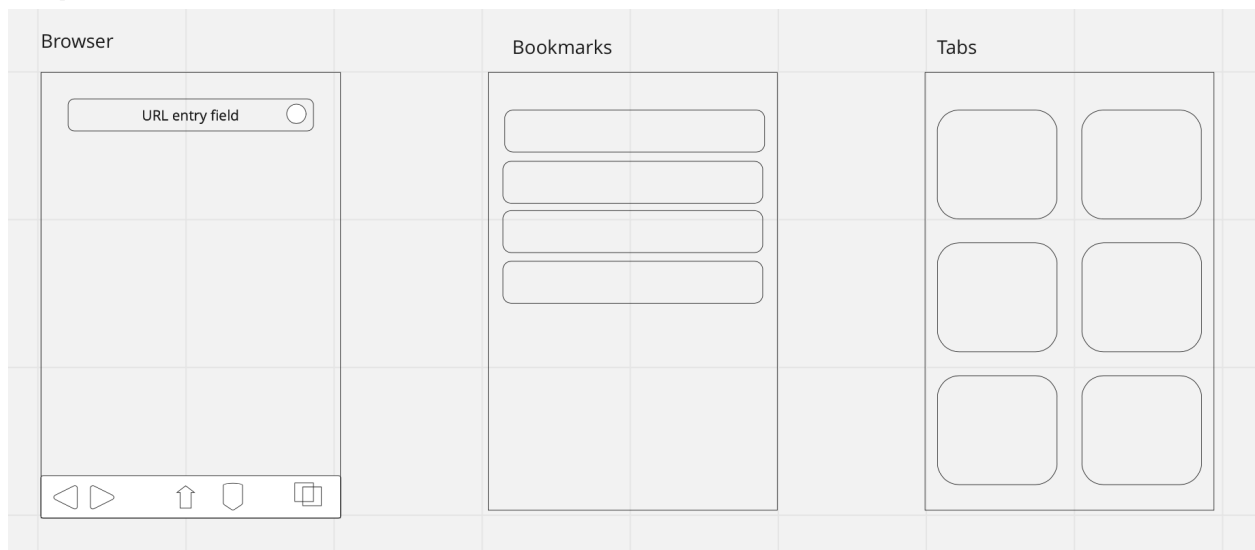
Requirements:

1. Web browser
2. URL entry field
3. Back
4. Forward
5. Reload button
6. Switch tabs
7. Bookmarks
8. add
9. remove
10. display all bookmarks
11. Share

Out of scope:

1. Thumbnails
2. Suggest
3. Saving tabs between app relaunch
4. Bookmark sync

Step 2: Mocks



Step 3: Models

Tab:

id: String

title: String

viewController: BrowserViewController


Bookmark:

id: String

title: String

url: URL

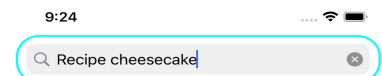
Step 4: High-level design



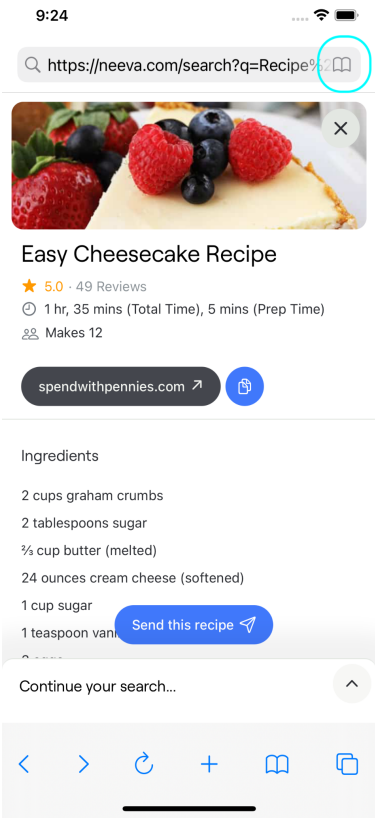
How to run your project

To start the search, enter the text of the query in the field.

1. Go back
2. Go forward
3. Update current website
4. New tab
5. Bookmark
6. All tabs



Save to Favorite



Swipe left to delete a bookmark.
To delete a tab, click on the cross
in the tab.

