

[MENU](#)[ANALYSIS](#)[CONTACT](#)[DATA ANALYSIS](#)

ICPC : EXPLORATORY DATA ANALYSIS & PREDICTION






MENU

ANALYSIS

CONTACT

DATA ANALYSIS



HELLO!

amr.mail18@gmail.com





TABLE OF CONTENT



01

PROJECT INTRODUCTION

Data set definition and understanding

02

PROBLEMS AND QUESTIONS

Questions about the data

03

DATA UNDERSTANDING

Exploratory data analysis and visuals

04

MODEL AND EVALUATION

Model used on data and the evaluation result





MENU

ANALYSIS

CONTACT

DATA ANALYSIS

01

PROJECT INTRODUCTION

Data set [here](#)



[MENU](#)[ANALYSIS](#)[CONTACT](#)

PROJECT PROCESS

PROBLEM DEFINITION

Define problem and questions

01



02

LOAD DATA

Import data set and load it



DATA UNDERSTANDING

Look at data features and info

03



04

EDA

Perform data analysis on the data set



PREPROCESSING

Fix data problems

05



06

MODELING AND EVALUATION

Perform a **ML** model and evaluate it





MENU

ANALYSIS

CONTACT

DATA ANALYSIS

TOOLS AND LIBRARIES



PYTHON



PANDAS



DATASET INFO

- The ICPC World Finals Ranking Dataset provides information about the performance of teams from different universities around the world which participated in the International Collegiate Programming Contest (ICPC) World Finals from 1999 onwards.
- The ICPC is one of the most prestigious programming competitions in the world, where teams of three students compete to solve algorithmic problems in a time-restricted environment. It is organized by the Association for Computing Machinery (ACM), and the competition has several rounds before the finals, including regional competitions and online contests.





MENU


ANALYSIS

CONTACT

DATA ANALYSIS



PROBLEMS & QUESTIONS





UNDERSTANDING DATASET



PROBLEMS

This dataset can be used to perform statistical analyses, trend analyses and machine learning models.



QUESTIONS

1. which country hosts the competition the most ?
2. which university is the most participated in the competition ?
3. what is the average number of teams every year ?
4. which university won the gold prize the most ?
5. which university won the silver prize the most ?
6. which university won the bronze prize the most ?
7. what is the average score scored by teams ?
8. what is the average penalty ?
9. is there a relation between the total number of problems and the score achieved ?
10. is there a relation between the time of competition and the champion ?
11. is there a relation to predict when the competition will be hold





MENU

ANALYSIS

CONTACT

DATA ANALYSIS

03

DATA UNDERSTANDING





DATA COLUMNS AND DESCRIPTION

```
Index(['Year', 'Date', 'Host', 'City', 'Venue', 'Rank', 'University',  
      'Country', 'Team', 'Contestant 1', 'Contestant 2', 'Contestant 3',  
      'Gold', 'Silver', 'Bronze', 'Honorable', 'Score', 'Total',  
      'Score Percentage', 'Penalty', 'Prize'],  
      dtype='object')
```

	Year	Score	Total	Score Percentage	Penalty
count	2308.000	2275.000	2308.000	2275.000	2190.000
mean	2011.682	3.876	11.133	0.349	655.083
std	6.320	2.226	1.608	0.195	391.896
min	1999.000	0.000	8.000	0.000	0.000
25%	2007.000	2.000	10.000	0.200	365.250
50%	2012.000	4.000	11.000	0.330	638.000
75%	2017.000	5.000	12.000	0.500	934.500
max	2021.000	13.000	15.000	1.000	1912.000



MENU

ANALYSIS

CONTACT

DATA ANALYSIS

A PICTURE **IS WORTH**
A THOUSAND WORDS





MENU

ANALYSIS

CONTACT

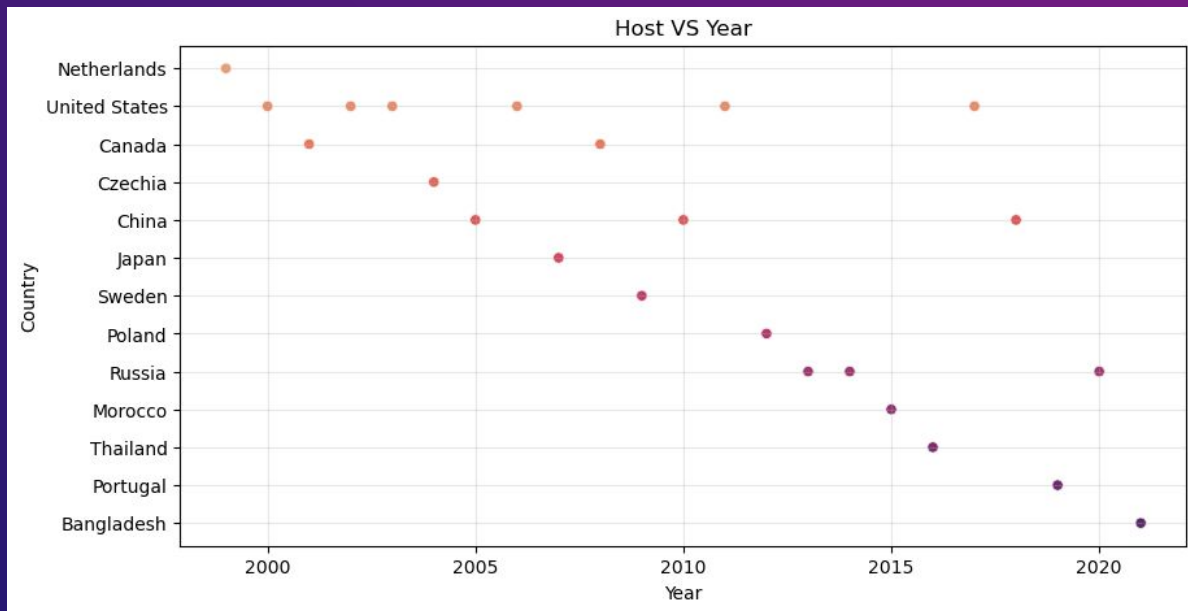
DATA ANALYSIS

VISUALS



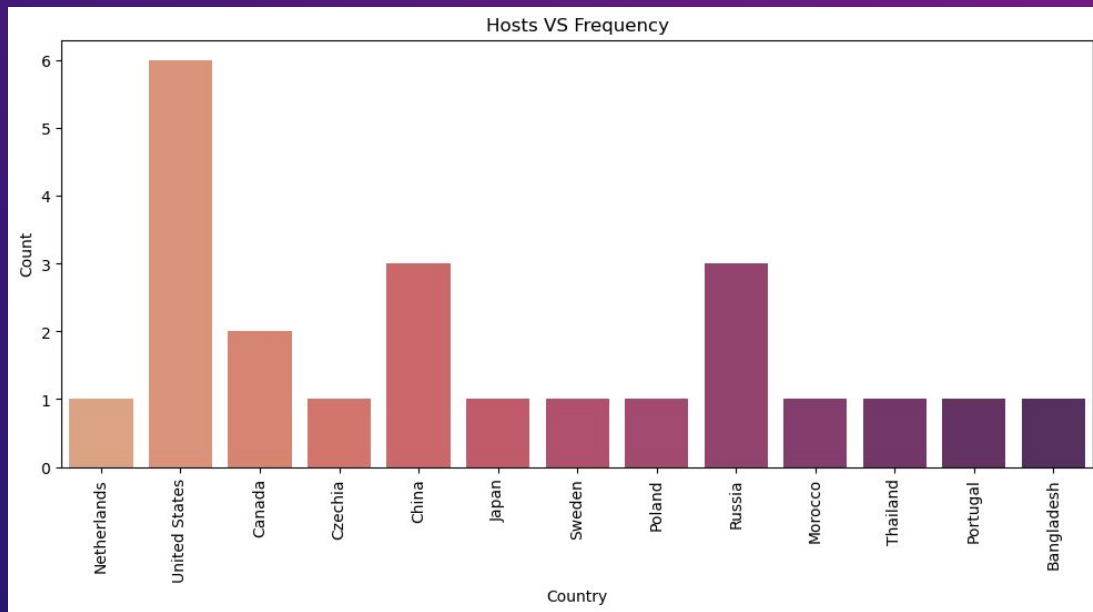
[MENU](#)[ANALYSIS](#)[CONTACT](#)[DATA ANALYSIS](#)

HOST VS YEAR



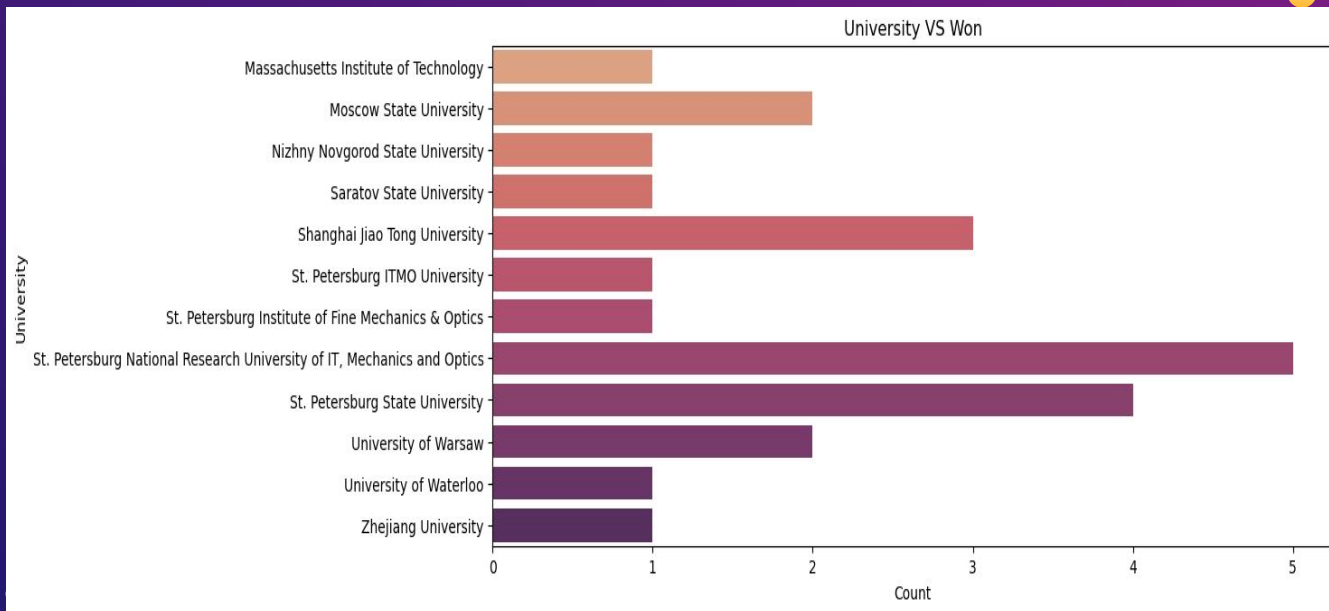
[MENU](#)[ANALYSIS](#)[CONTACT](#)[DATA ANALYSIS](#)

HOSTS VS FREQUENCY



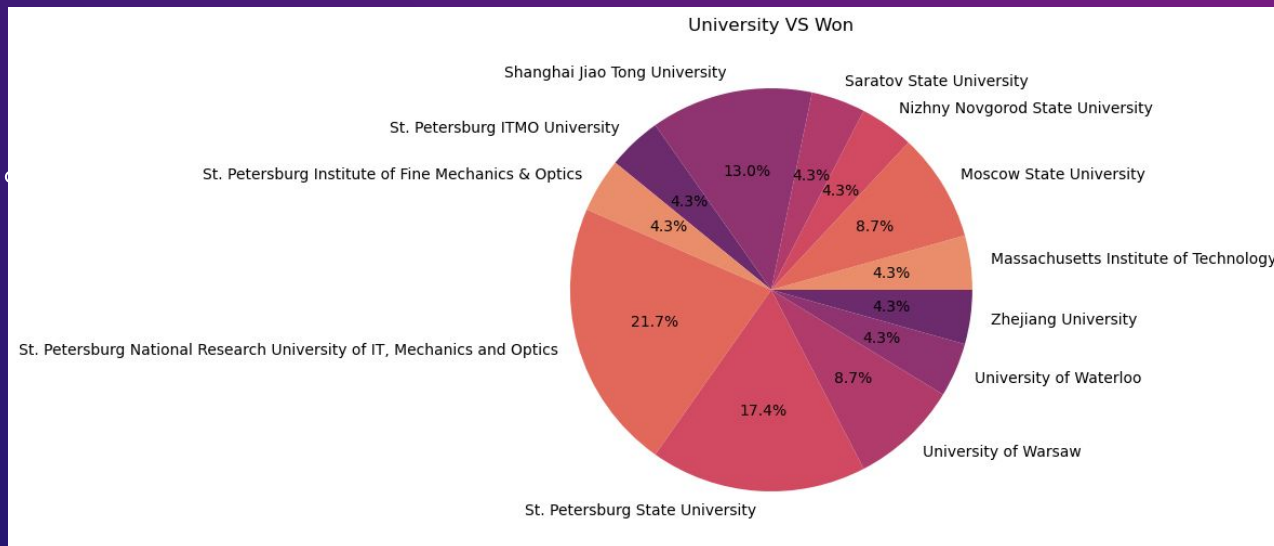
[MENU](#)[ANALYSIS](#)[CONTACT](#)[DATA ANALYSIS](#)

UNIVERSITY VS WON



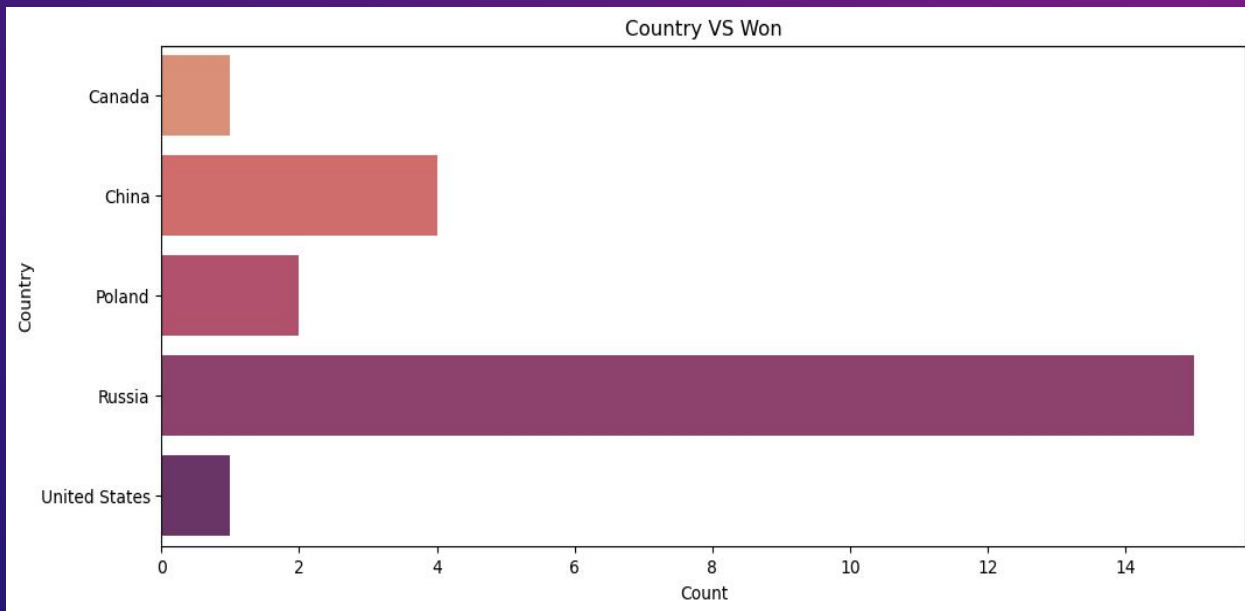
[MENU](#)[ANALYSIS](#)[CONTACT](#)[DATA ANALYSIS](#)

UNIVERSITY VS WON



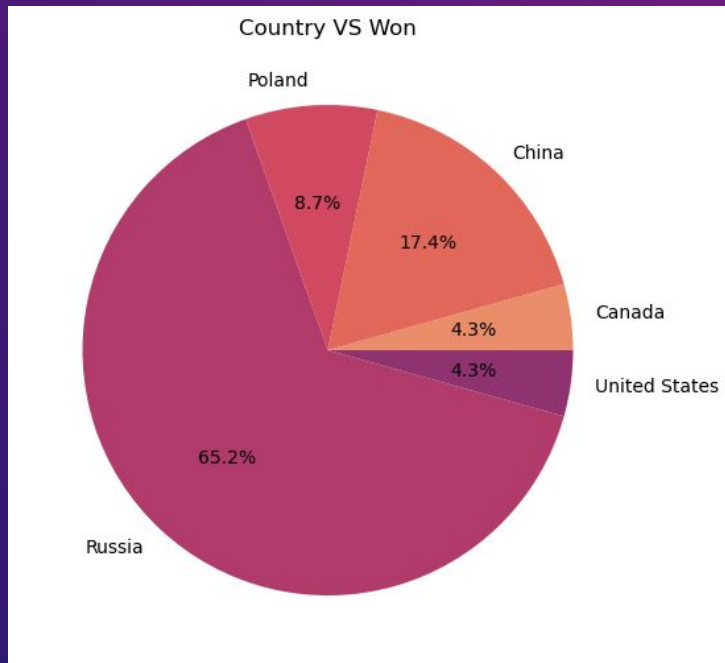
[MENU](#)[ANALYSIS](#)[CONTACT](#)[DATA ANALYSIS](#)

COUNTRY VS WON



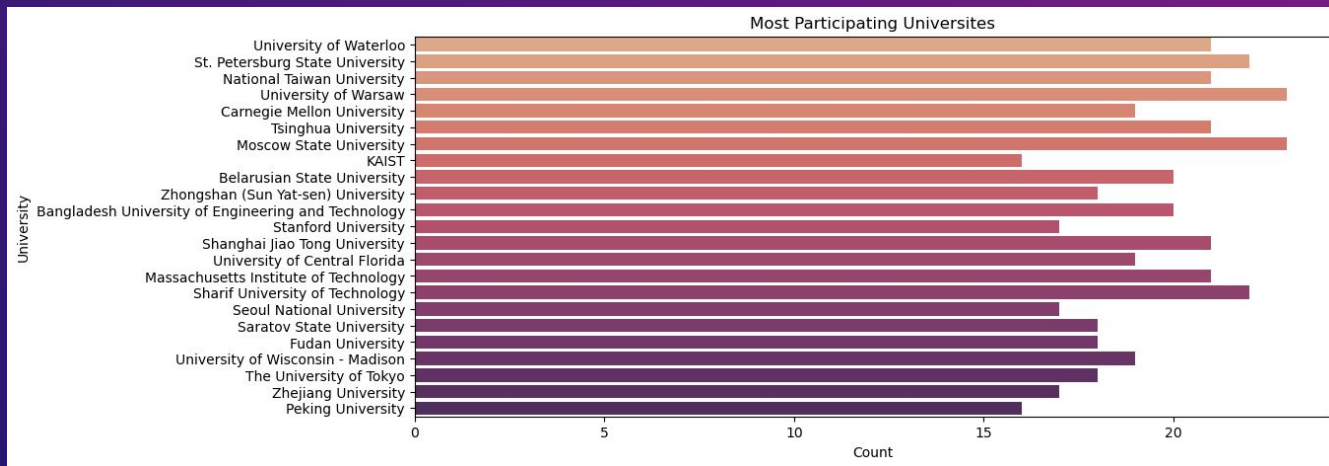
[MENU](#)[ANALYSIS](#)[CONTACT](#)[DATA ANALYSIS](#)

COUNTRY VS WON



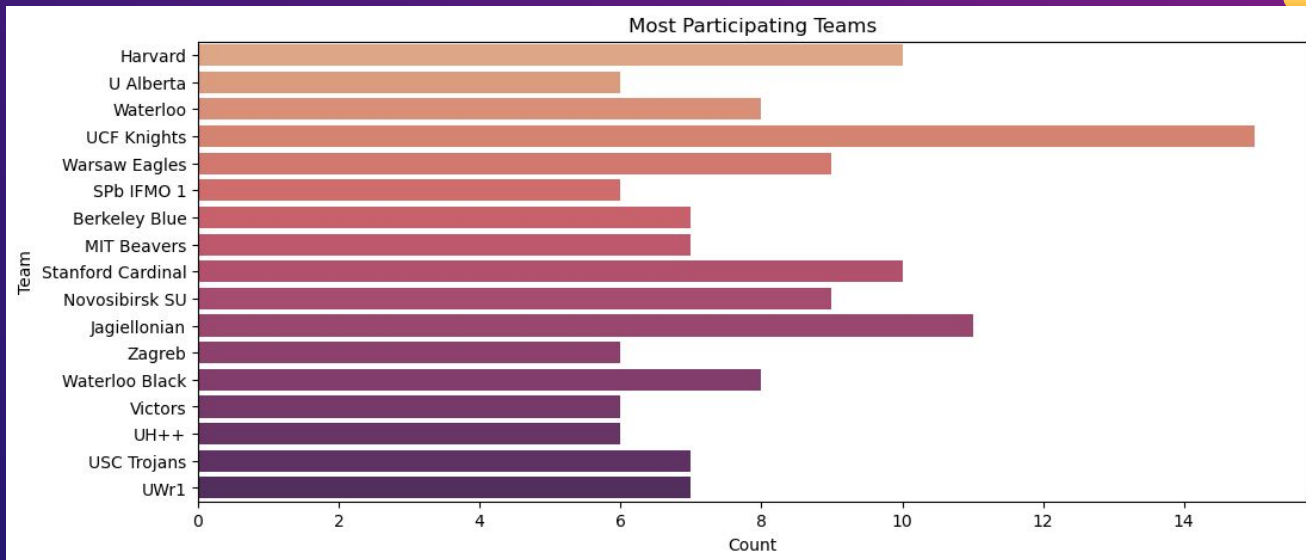
[MENU](#)[ANALYSIS](#)[CONTACT](#)[DATA ANALYSIS](#)

MOST PARTICIPATING UNIVERSITIES



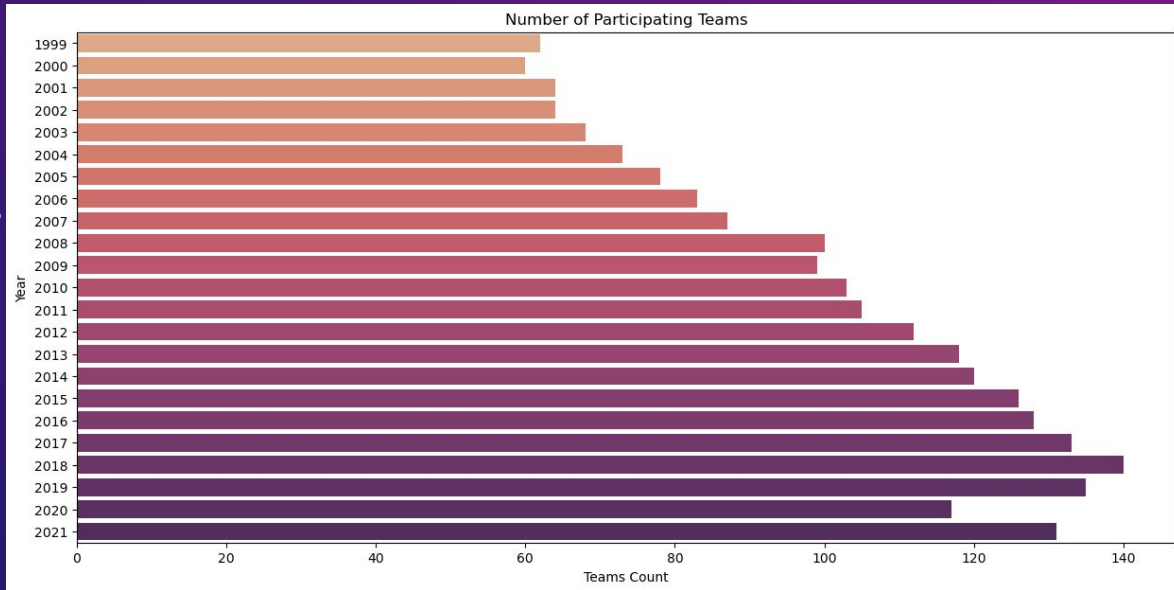
[MENU](#)[ANALYSIS](#)[CONTACT](#)[DATA ANALYSIS](#)

MOST PARTICIPATING TEAMS



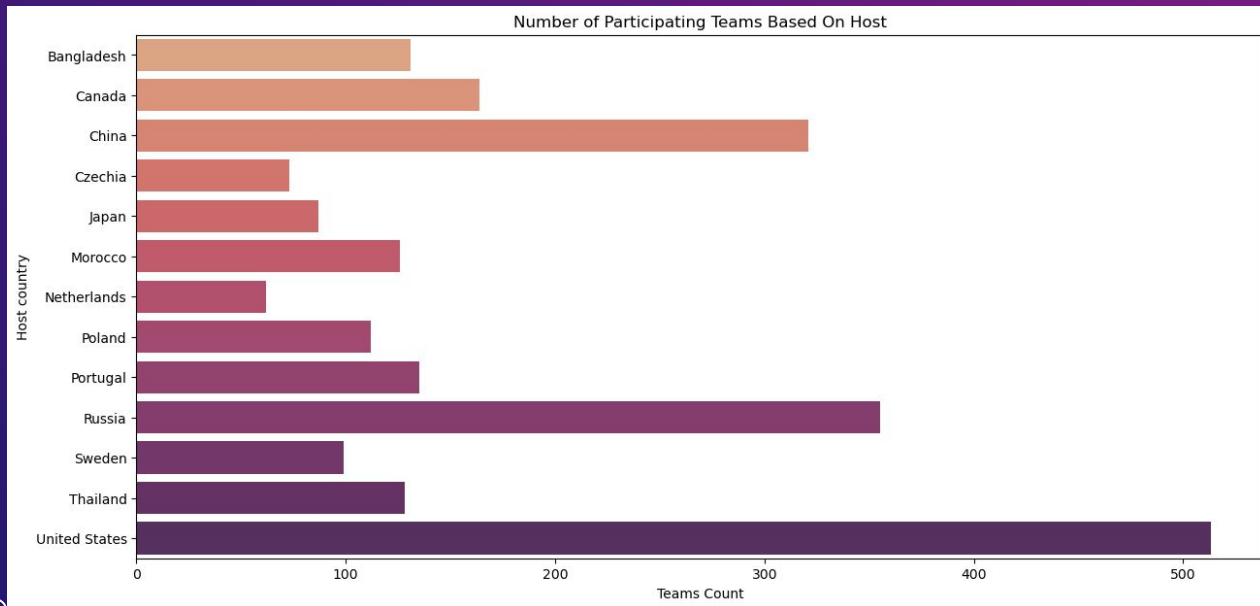
[MENU](#)[ANALYSIS](#)[CONTACT](#)[DATA ANALYSIS](#)

NUMBER OF PARTICIPATING TEAMS



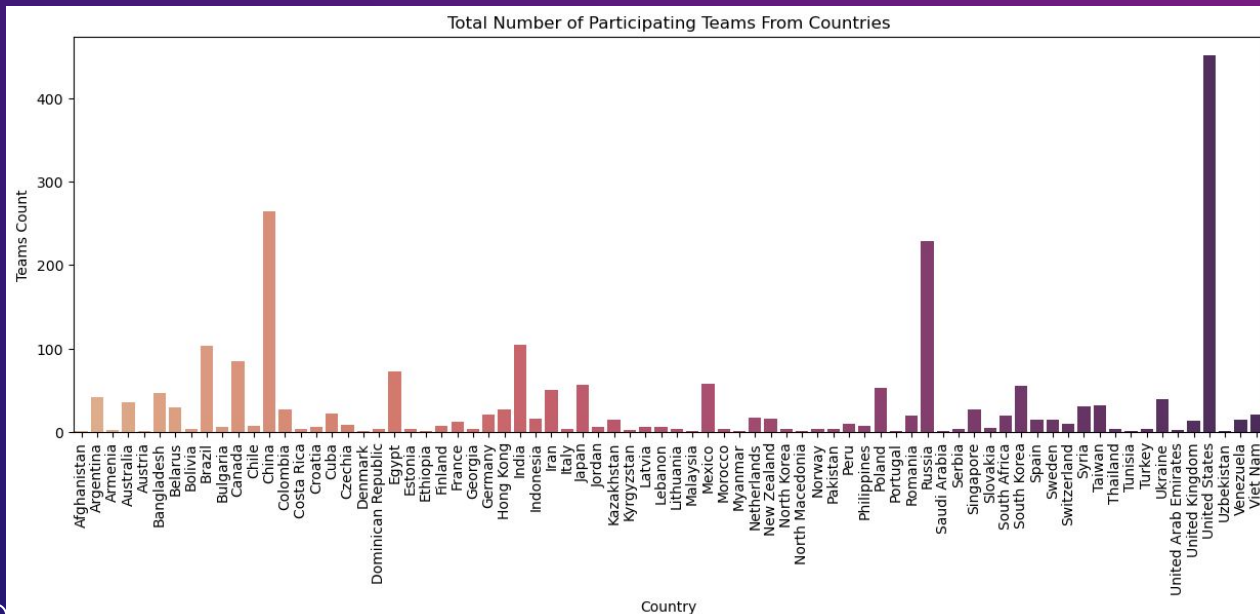
[MENU](#)[ANALYSIS](#)[CONTACT](#)[DATA ANALYSIS](#)

NUMBER OF PARTICIPATING TEAMS



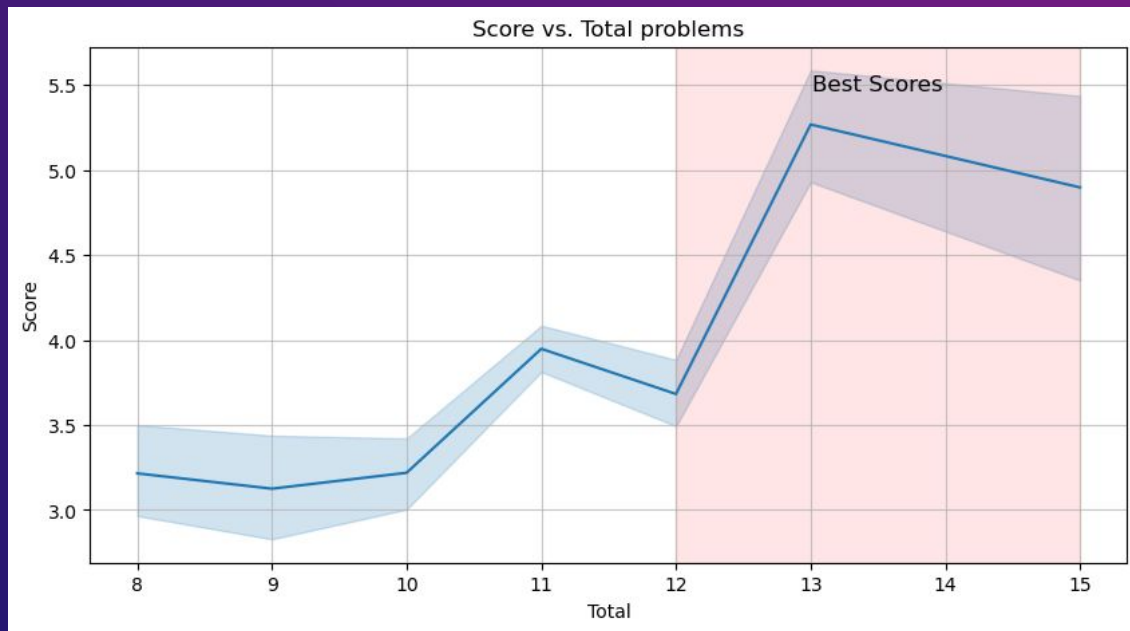
[MENU](#)[ANALYSIS](#)[CONTACT](#)[DATA ANALYSIS](#)

NUMBER OF PARTICIPATING TEAMS



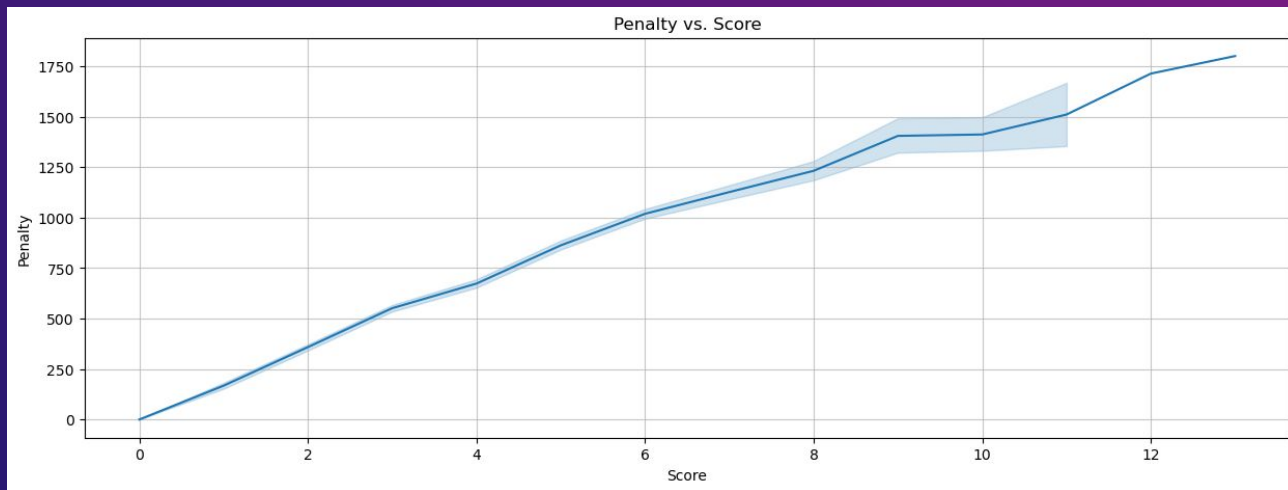
[MENU](#)[ANALYSIS](#)[CONTACT](#)[DATA ANALYSIS](#)

SCORE VS TOTAL PROBLEMS



[MENU](#)[ANALYSIS](#)[CONTACT](#)[DATA ANALYSIS](#)

PENALTY VS SCORE





CONCLUSION

- USA hosts the competition the most with 6 times
- ST. Petersburg National Research University is the most university to win the competition with 5 times (21.7% of years)
- Russia is the most country to win the competition with 15 times (65.2% of years)
- Most participated universities is University of Warsaw and Moscow State University with 23 times
- Most participated team is UCF Knights with 15 times
- In 2018 over 140 team participated the competition and this is the largest number over years
- USA host has the most number of participating teams with over 500 team
- USA Teams are the most participating teams in the competition with over 400 team over years
- There may be a relation between the number of participating teams and the host country or the time the competition is hold
- There may be a relation between Scores and the Total number of problems as from graph best scores are achieved when the total num. of problems is between 12 and 15





MENU

ANALYSIS

CONTACT

DATA ANALYSIS

04

MODELING & EVALUATION





MODEL USED

- Random forest algorithm with 100 subtrees to predict if the team will achieve a gold medal or no

EVALUATION

- Accuracy score : **0.9927**
- Confusion matrix: $\begin{bmatrix} 66 & 2 \\ 1 & 4 \end{bmatrix} \begin{bmatrix} 26 & 1 \end{bmatrix}$





THANKS!

IF YOU HAVE FEEDBACK GO AHEAD

amr.mail18@gmail.com

[LinkedIn](#)

[Kaggle](#)



CREDITS: This presentation template was created by **Slidesgo**, including icons by **Flaticon** and infographics & images by **Freepik**

