



Sales



Detailed



Sales Dashboard



Year



2023

2024

Total Sales

974,693



Total Customers

638



Branch



Branch 1

Branch 2

Branch 3

Branch 4

Branch 5

Brand



Brand A

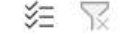
Brand B

Brand C

Brand D

Brand E

Payment



Bank Transfer

Cash

Credit Card

Month



Jan

Feb

Mar

Apr

May

Jun

Jul

Aug


Sep

Oct

Nov

Dec

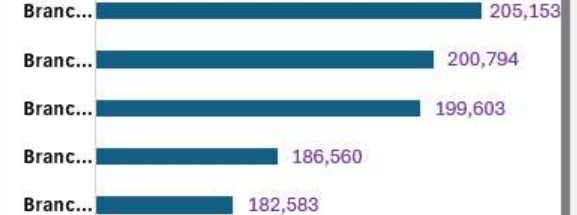
Sales By Brand



Sales By Category



Sales By Branch



Sales By Months





Sales



Detailed



OFF



ON



Sales Dashboard



Year



2023

2024

Total Sales

974,693



Total Customers

638



Branch



Branch 1

Branch 2

Branch 3

Branch 4

Branch 5

Brand



Brand A

Brand B

Brand C

Brand D

Brand E

Payment



Bank Transfer

Cash

Credit Card

Month



Jan

Feb

Mar

Apr

May

Jun

Jul

Aug

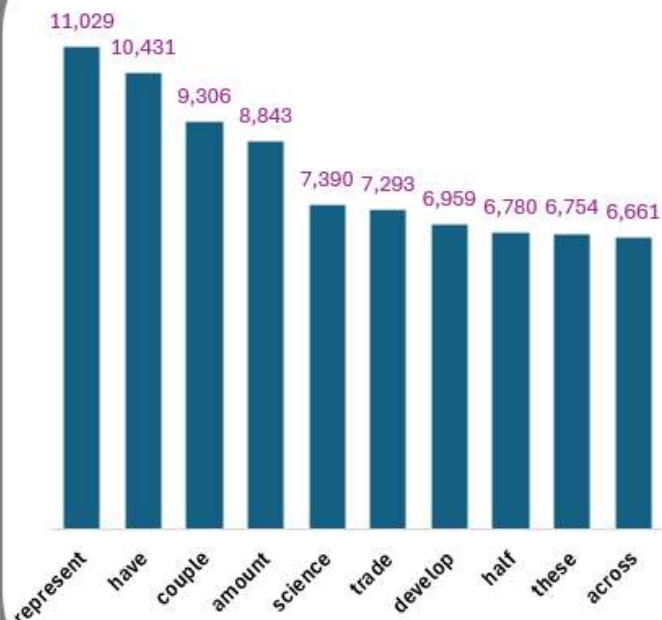
Sep

Oct

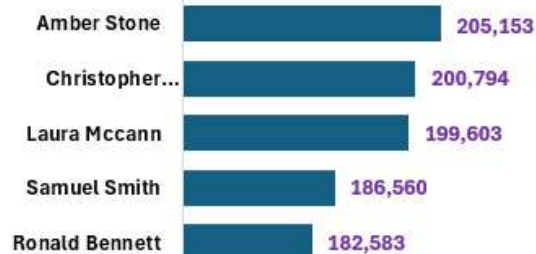
Nov

Dec

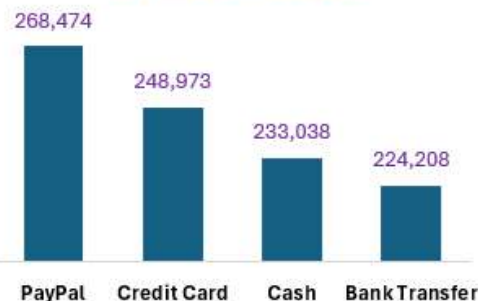
Top 10 of Product



Sales By Manger



Payment method



Top 10 Sales By Customer

