



# Pizza Sales Dashboard

Jan 2022 - Dec 2022

www.dummypizza.com



HOME



Best and Worst Sales



Filter

1/1/2015



12/31/2015



Pizza Category

Select all

Chicken

Classic

Supreme

Veggie

Pizza Size

All



817.86K

Total Revenue



38.31

Avg Order Value



49,574

Total Pizz Sold



21,350

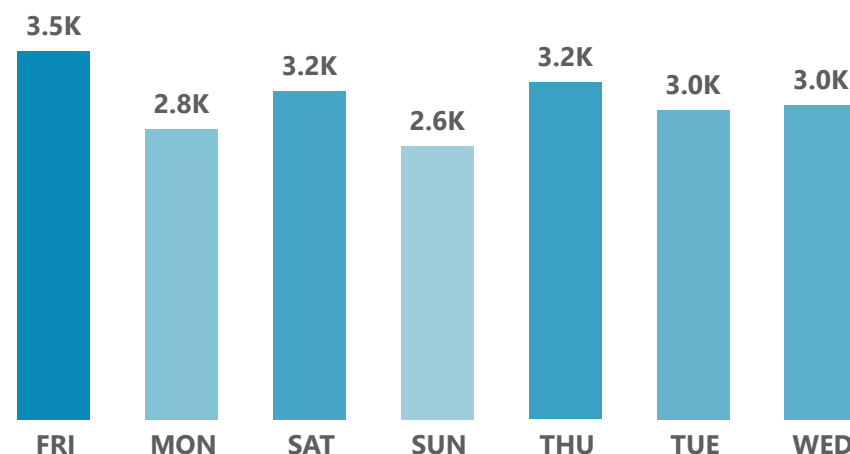
Total Orders



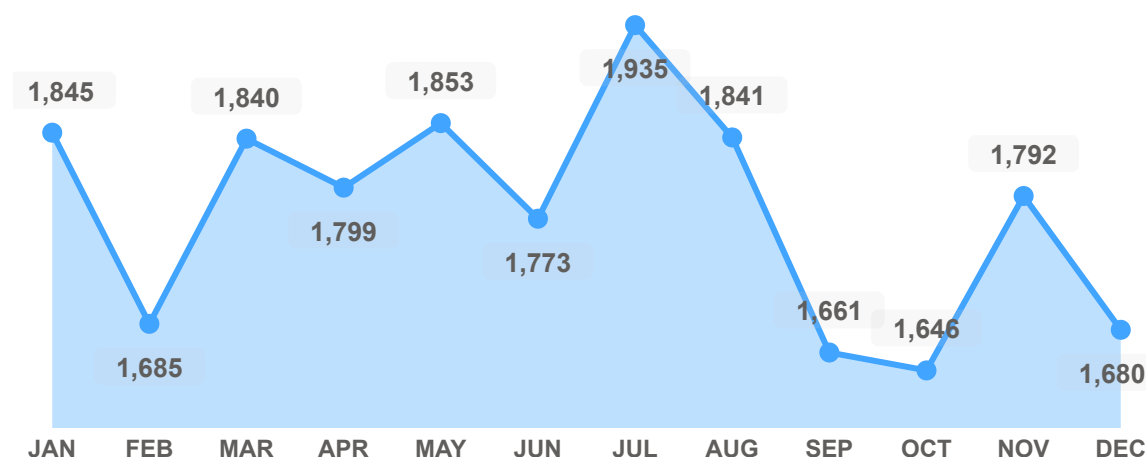
2.32

Avg Pizza per Orders

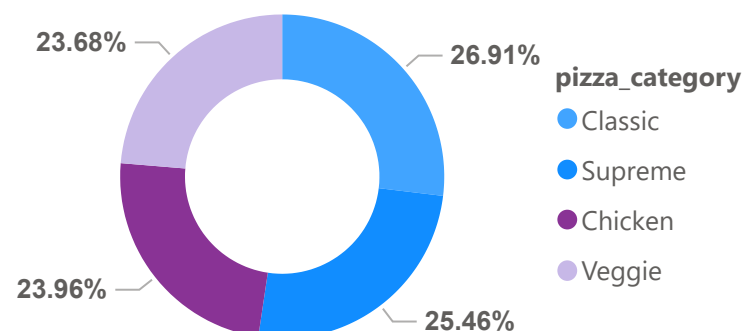
Daily Trend for Total Orders



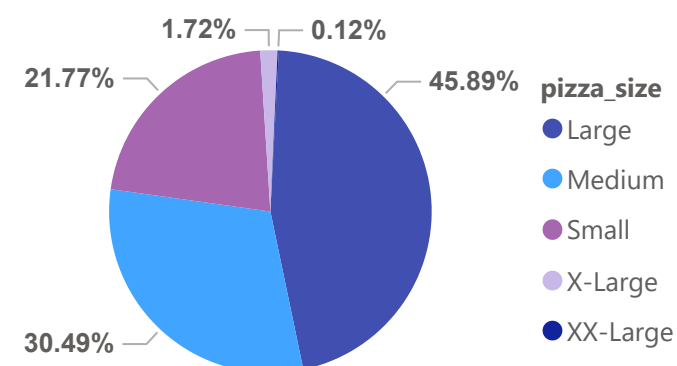
Monthly Trend for Orders



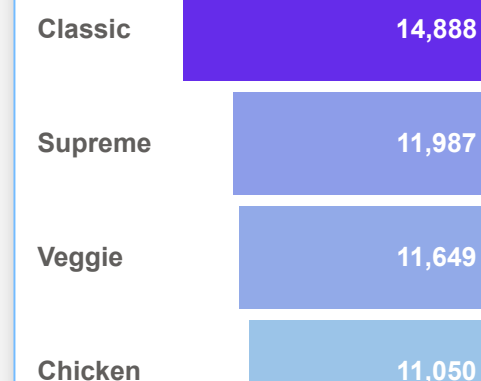
% of Sales by Pizza Category



% of Sales by Pizza Size



Total Pizz Sold by Pizza Category





# Pizza Sales Dashboard

Jan 2022 - Dec 2022



HOME



Best and Worst Sales



817.86K

Total Revenue



38.31

Avg Order Value



49,574

Total Pizz Sold



21,350

Total Orders



2.32

Avg Pizza per Orders

## Top 5 Pizza By Revenue



## Top 5 Pizza By Quantity



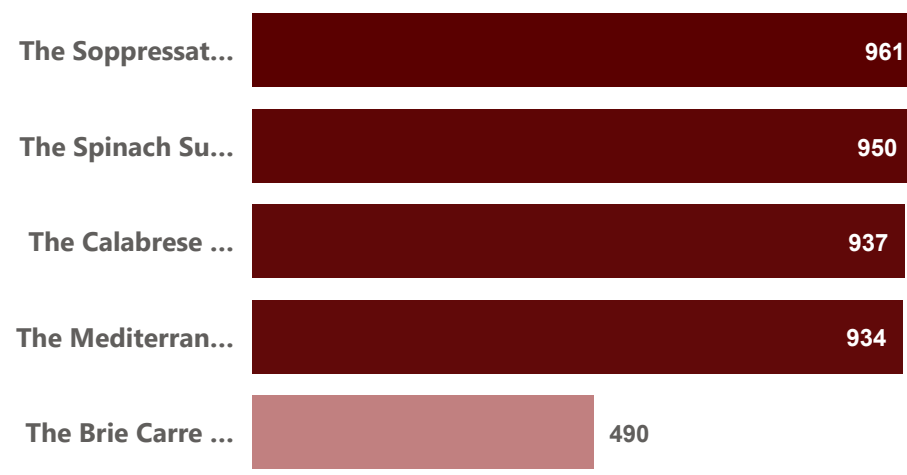
## Top 5 Pizza By Orders



## Bottom 5 Pizza By Revenue



## Bottom 5 Pizza By Quantity



## Bottom 5 Pizza By Orders

