

Credit Card Transaction Report

Q4

Q3

Q2

Q1

F

M

Week_Start_Date

All

Revenue

55M

Amount

45M

Total Interest

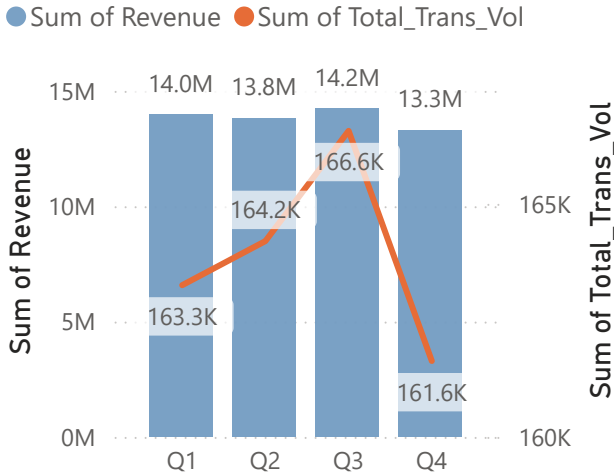
7.84M

Count

656K

Card_Category	Sum of Revenue	Sum of Total_Trans_Amt	Sum of Interest_Earned
Blue	46139398	36957875	64,95,887.74
Gold	2454072	2024078	3,73,784.16
Platinum	1135608	953314	1,61,629.05
Silver	5586332	4586746	8,12,081.28
Total	55315410	44522013	78,43,382.23

Revenue and Total_Trans_Vol by Qtr



Silver

Blue

Gold

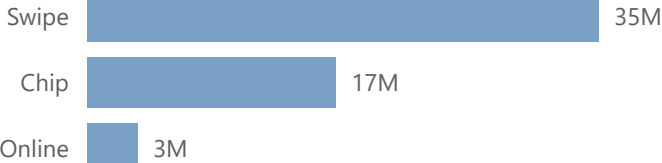
Platinum

Low

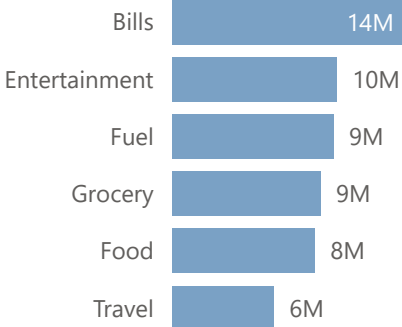
Med

High

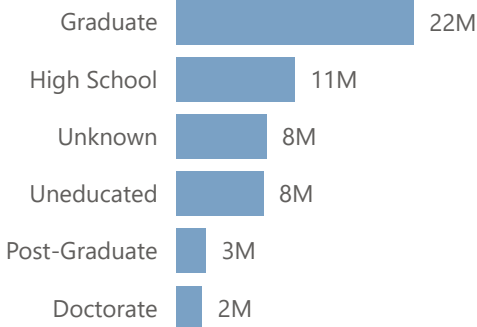
Revenue by Use Chip



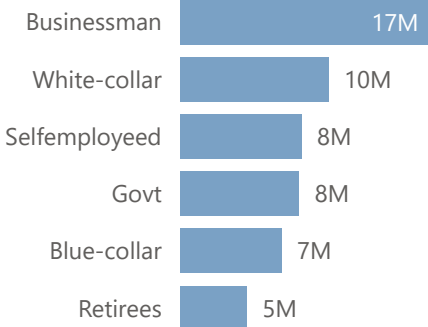
Revenue by Exp Type



Revenue Education level



Revenue by Customer Job



Revenue by Card Category

