



Pepsi Summary Report



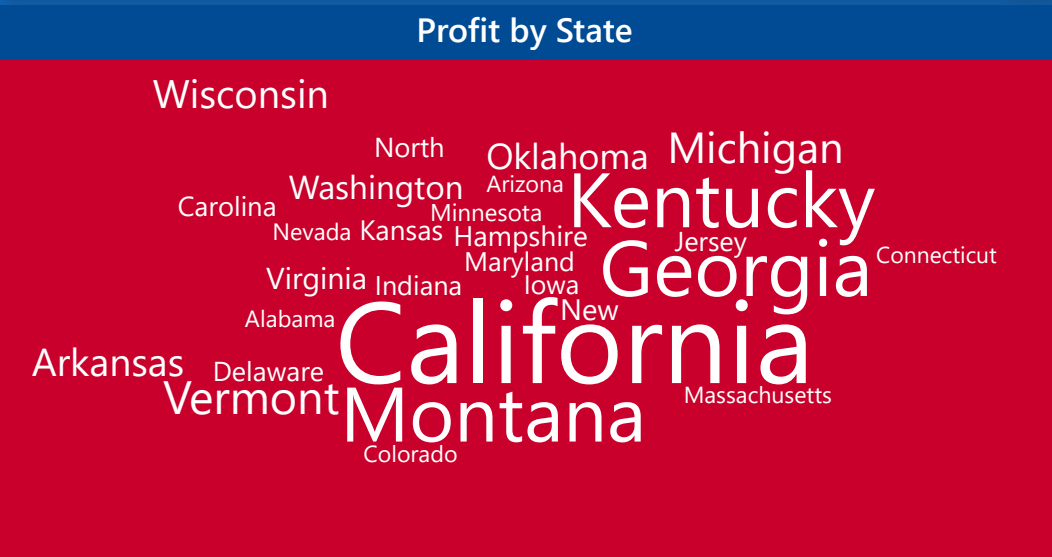
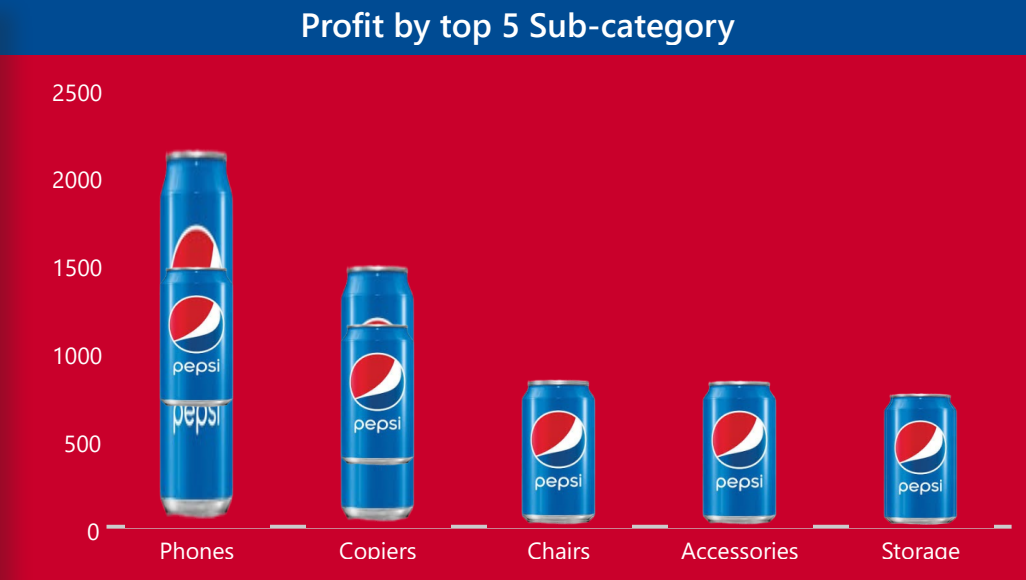
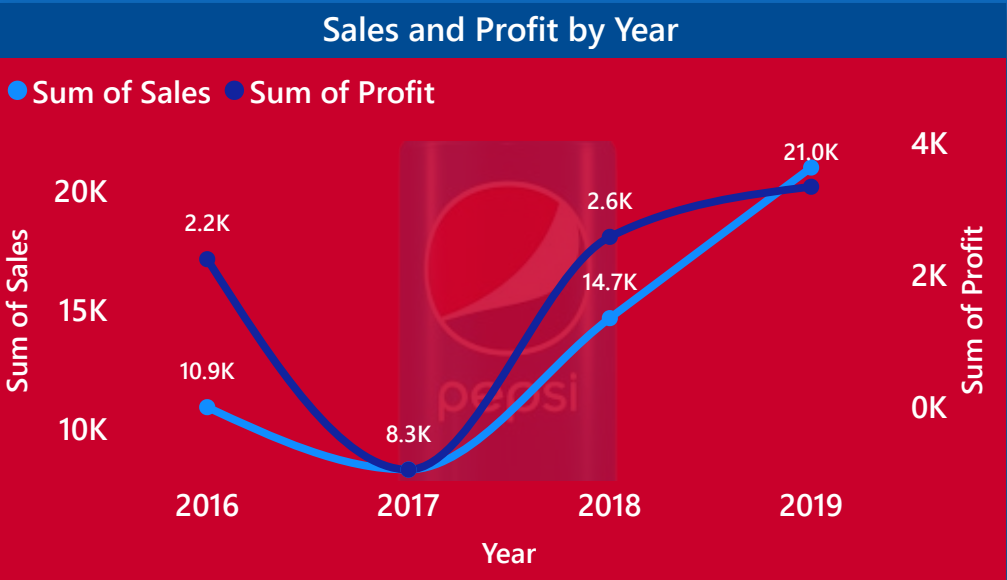
Select a Year  
All

Select a Month

January	March	May	July	September	November
February	April	June	August	October	December

Ship Mode  
Standard Class

Quick measure



Sub-Category	Sum of Quantity	Sum of Sales	Sum of Profit
Paper	127	1,702.67	753.74
Art	92	546.75	145.10
Accessories	62	3,392.60	839.94
Envelopes	28	533.77	213.44
Fasteners	26	64.65	6.51
Appliances	25	1,147.40	289.34
Bookcases	22	3,062.39	156.03
Labels	18	123.24	55.48
Machines	15	3,458.95	-582.31
Supplies	13	129.21	15.01
Total	428	14,161.62	1,892.28

