

# Nigeria Agricultural Export Sales Dashboard

Track Nigeria Agricultural Export Products Sales Performance with Real-Time insights

Sales

Time Series

Cost & Regional

Product Details

Product Name

All

Year

All


Total Revenue

₦ 16bn



Gross Profit Margin

24.56%



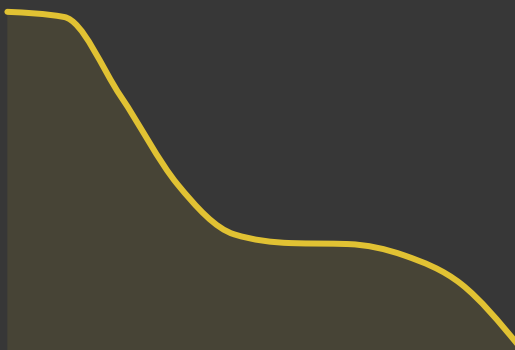
Total Profit

₦3bn



Total Units Sold

537K



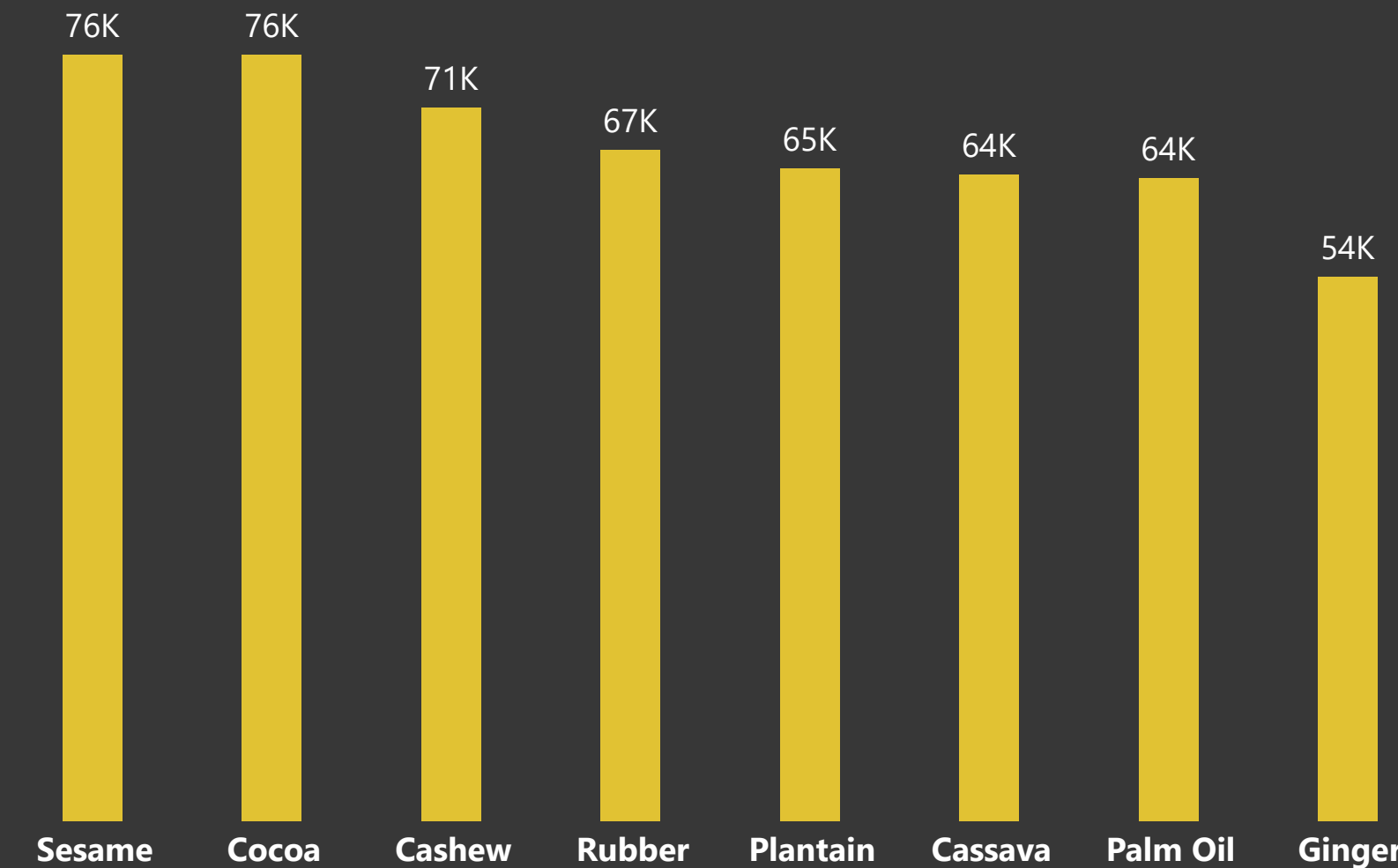
Avg. GPM, Revenue and Units Sold

| Product  | Units Sold | Avg. Revenue | Avg. GPM |
|----------|------------|--------------|----------|
| Cassava  | 64,234     | ₦ 15,944,236 | ▲ 27.82% |
| Sesame   | 76,132     | ₦ 17,057,200 | ▬ 25.58% |
| Ginger   | 54,093     | ₦ 15,845,702 | ▬ 25.48% |
| Cashew   | 70,833     | ₦ 15,184,740 | ▬ 25.03% |
| Palm Oil | 63,879     | ₦ 15,924,077 | ▬ 24.99% |
| Plantain | 64,863     | ₦ 15,960,408 | ▬ 23.86% |
| Rubber   | 66,641     | ₦ 16,944,080 | ▼ 22.28% |
| Cocoa    | 76,129     | ₦ 17,535,946 | ▼ 21.87% |

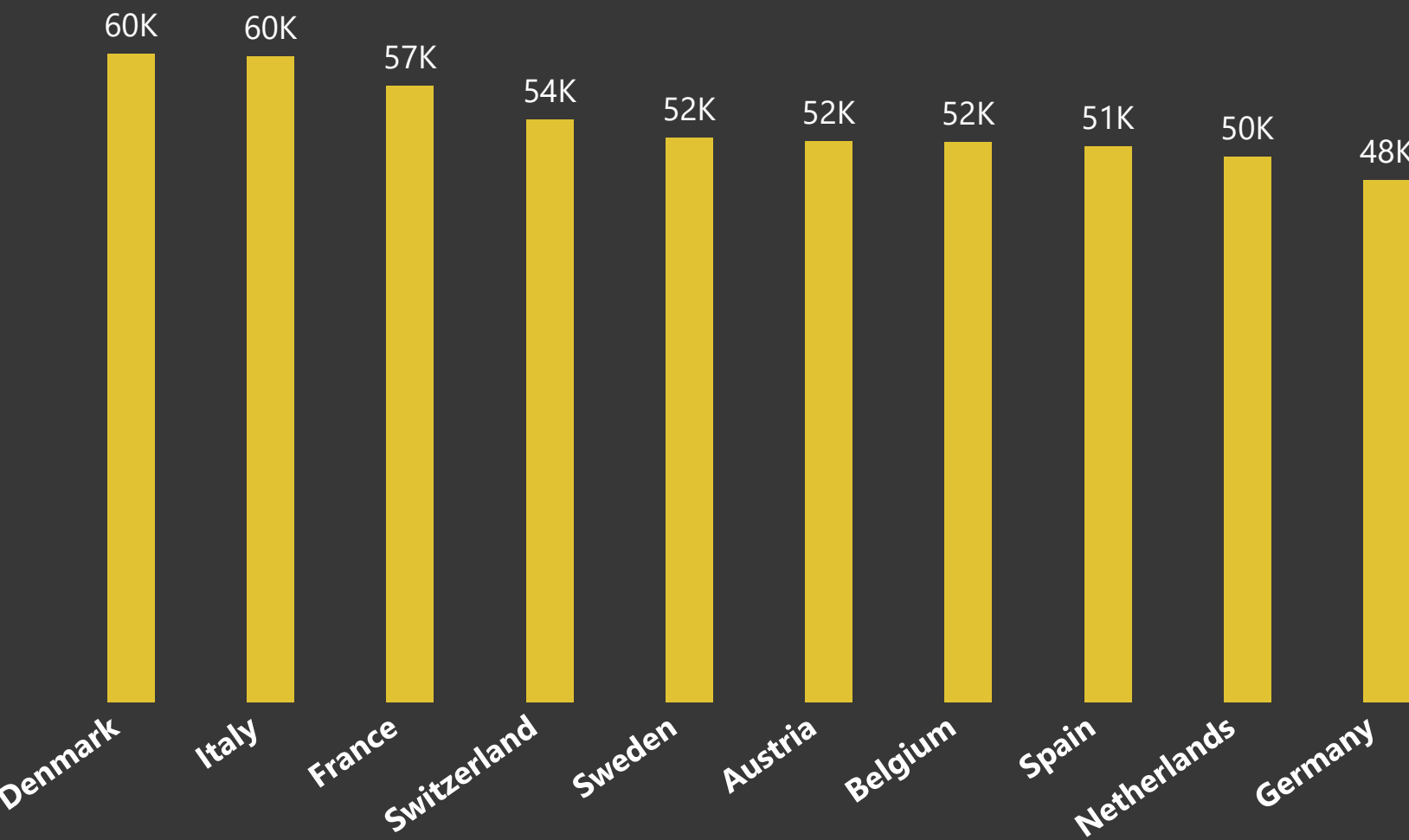
Total Revenue by Company

|                          |          |
|--------------------------|----------|
| Agro Export Nigeria ...  | ₦ 1,868M |
| Golden Farms Nigeri...   | ₦ 1,733M |
| Prime Agro Exports ...   | ₦ 1,706M |
| Nigeria Agro Export ...  | ₦ 1,704M |
| Nigerian Export Pro...   | ₦ 1,647M |
| Farmgate Nigeria Li...   | ₦ 1,615M |
| Solid Agro Nigeria Li... | ₦ 1,542M |
| Greenfield Agro Exp...   | ₦ 1,507M |
| Agriplus Nigeria Limi... | ₦ 1,503M |
| Agro Allied Exporter...  | ₦ 1,493M |

Top Selling Product



Top Selling Country



# Nigeria Agricultural Export Sales Dashboard

Track Nigeria Agricultural Export Products Sales Performance with Real-Time insights

- Sales
- Time Series
- Cost & Regional
- Product Details

Product Name

All

Year

All


Total Revenue

₦ 16bn



Gross Profit Margin

24.56%



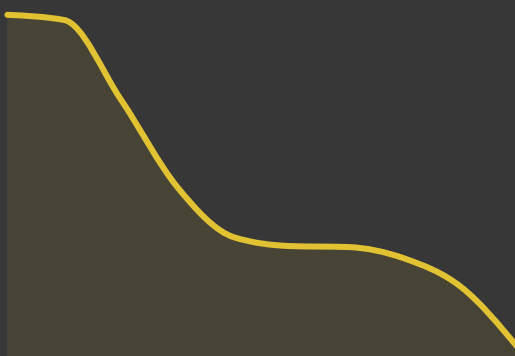
Total Profit

₦3bn

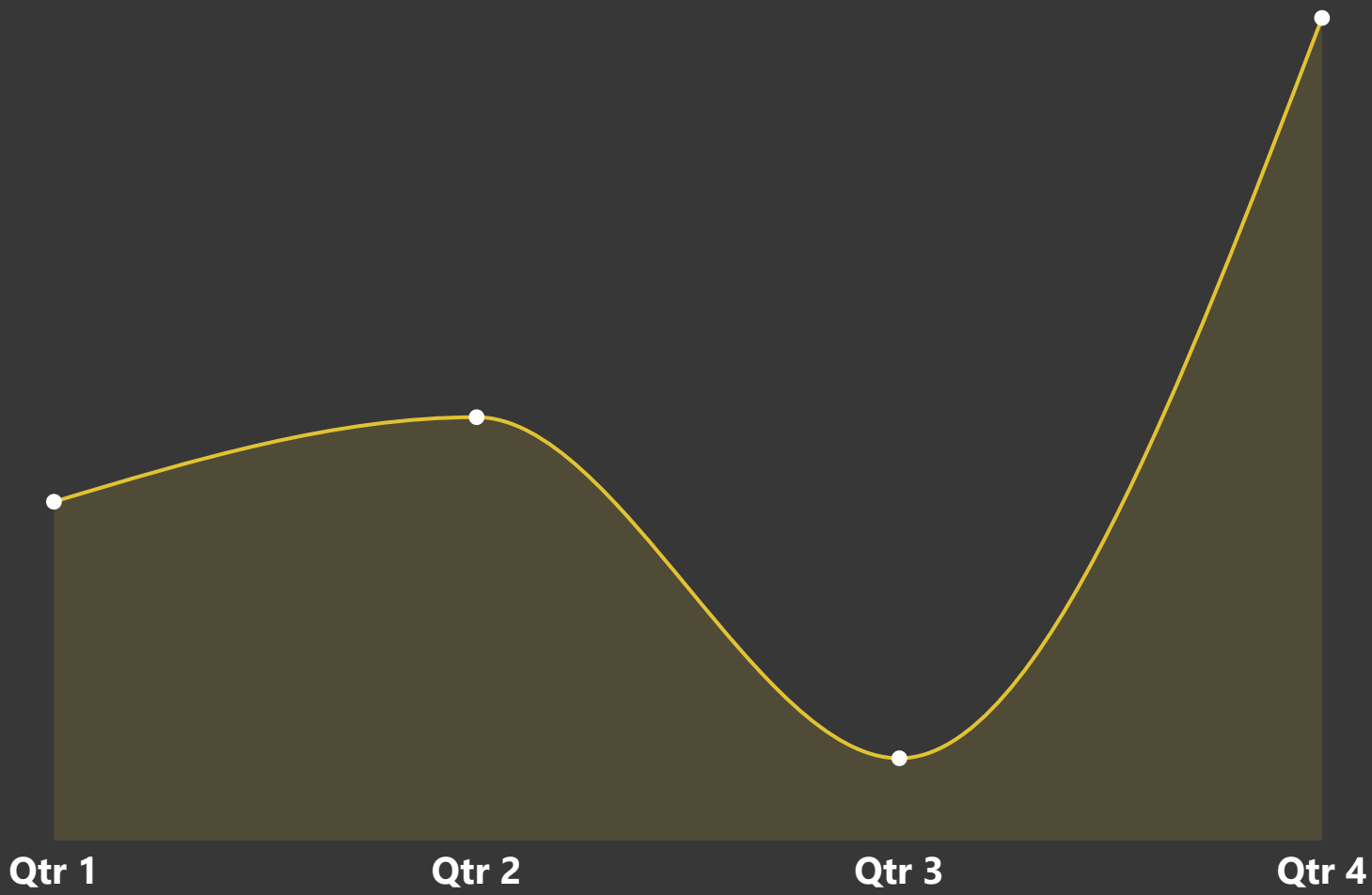


Total Units Sold

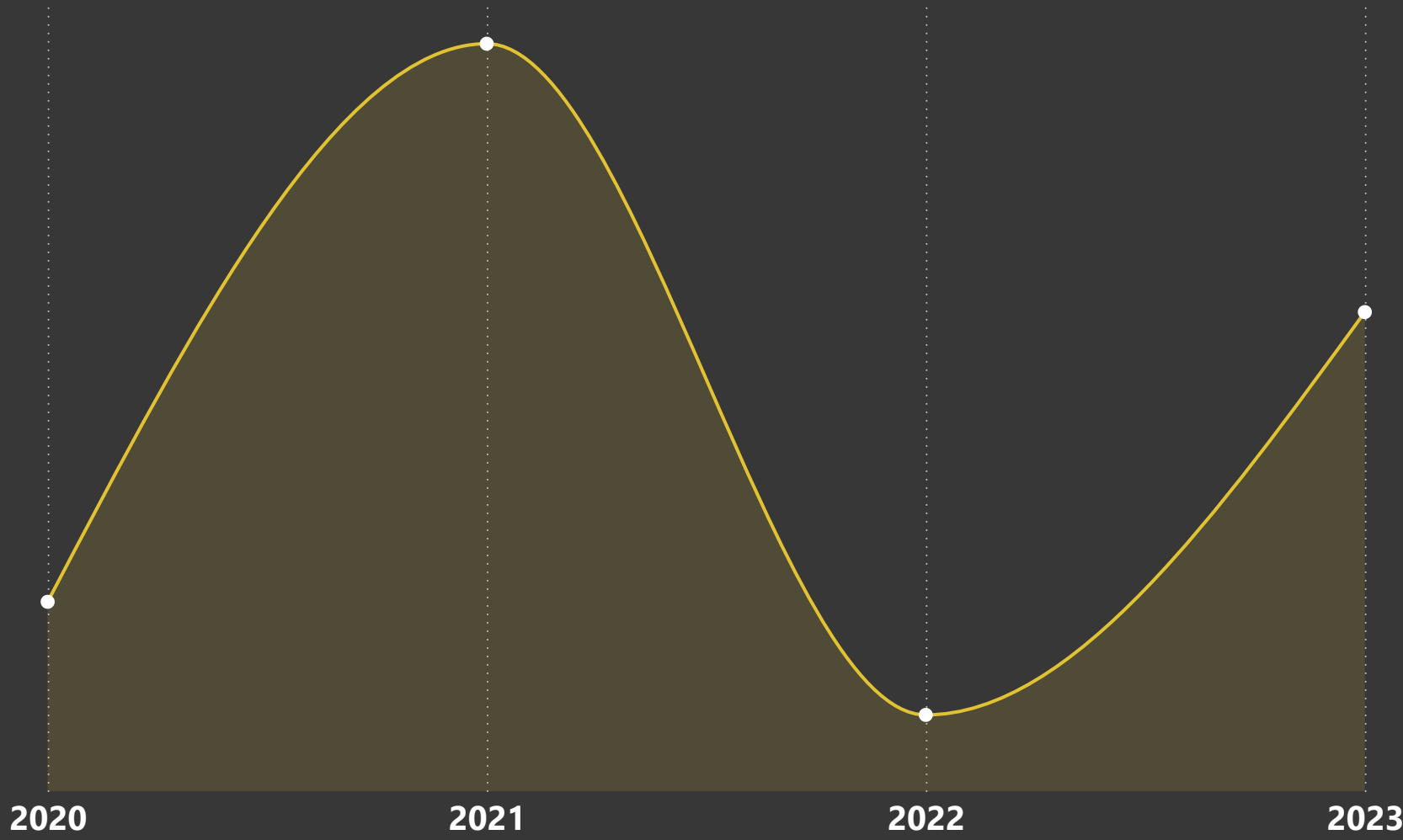
537K



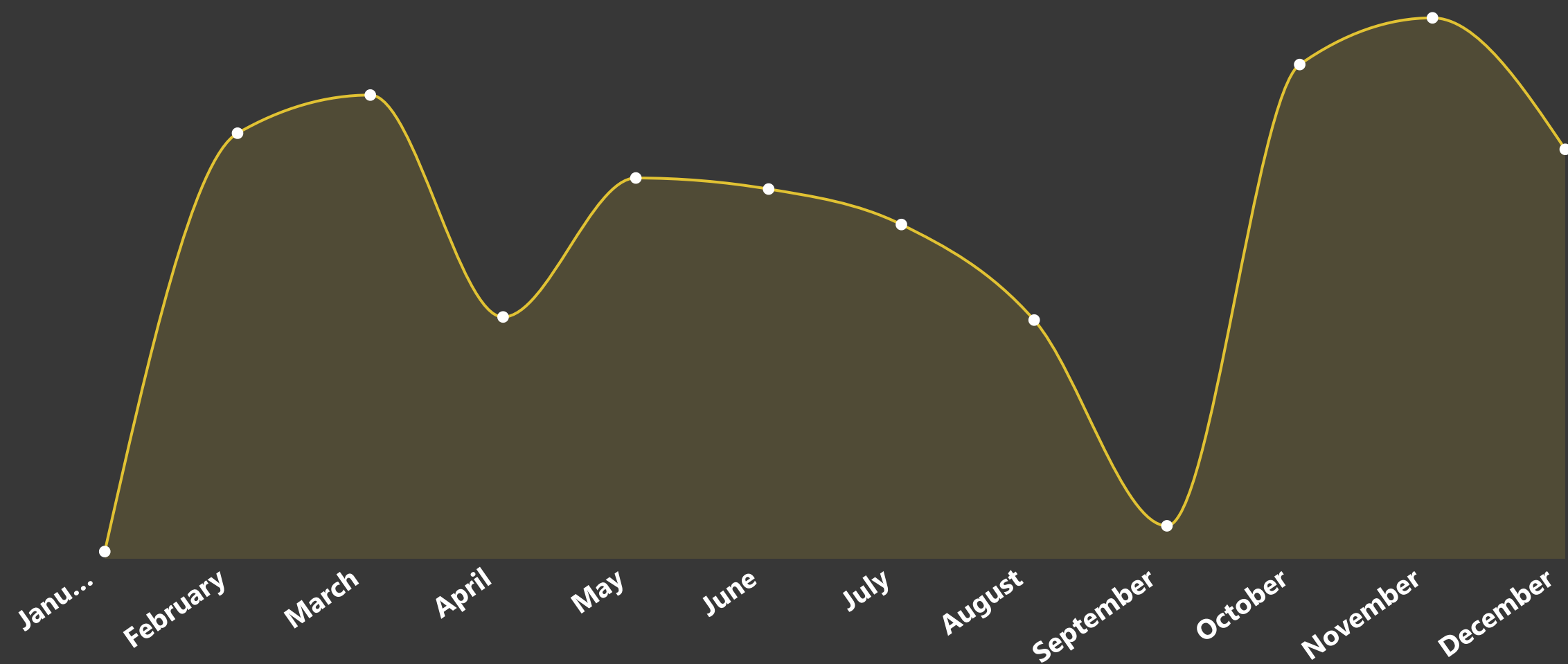
Quarterly Revenue




Monthly Revenue



Monthly Revenue



Seasonal Revenue



# Nigeria Agricultural Export Sales Dashboard

Track Nigeria Agricultural Export Products Sales Performance with Real-Time insights

Sales

Time Series

Cost & Regional

Product Details

Product Name

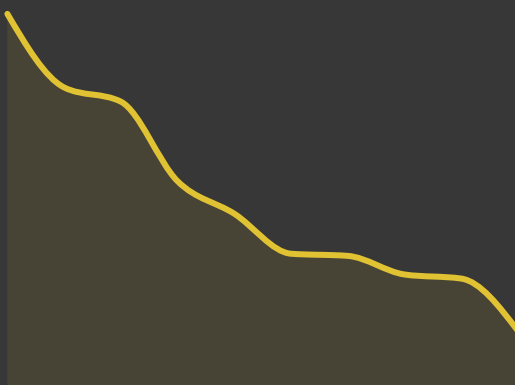
All

Year

All


Total Revenue

₦ 16bn



Gross Profit Margin

24.56%



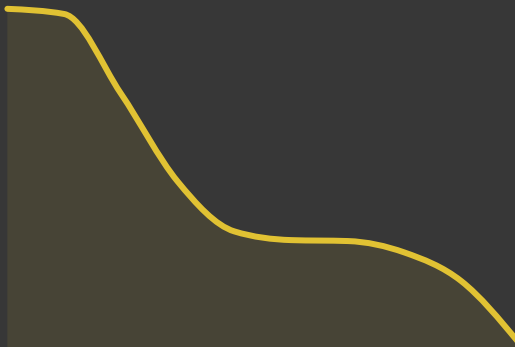
Total Profit

₦3bn



Total Units Sold

537K



Product Exported by Port

599



Lagos

141



Warri

133



Port Harcourt

127



Calabar

COGS by Products

Cocoa

1.93bn



Sesame

1.79bn



Rubber

1.72bn



Cashew

1.67bn



Palm Oil

1.59bn



Plantain

1.56bn



Cassava

1.50bn



Ginger

1.26bn



Units Sold by Port

316K



Lagos

79K



Warri

71K



Port Harcourt

70K



Calabar

Total Profit by Port

₦1,912.58M



Lagos

₦516.81M



Warri

₦438.47M



Calabar

₦420.59M



Port Harcourt

Year

2020

2021

2022

2023

Sales

Time Series

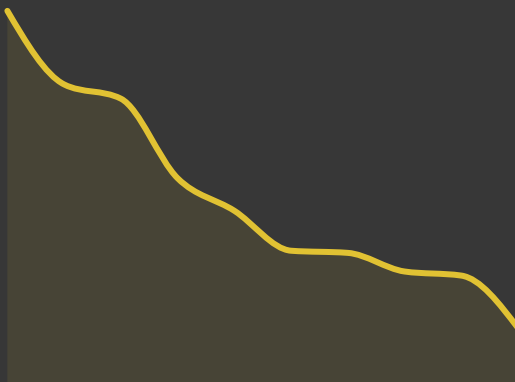
Cost & Regional

Product Details

## Product Details


### Total Revenue

₦ 16bn



### Gross Profit Margin

24.56%



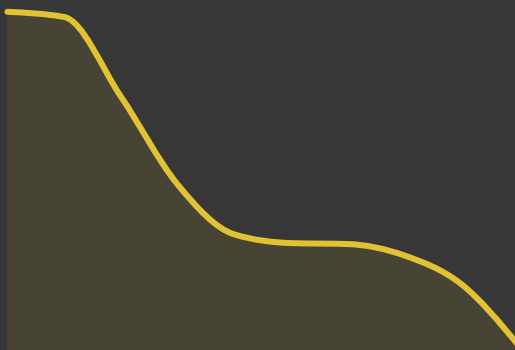
### Total Profit

₦3bn



### Total Units Sold

537K



| Country | Company                    | Product | Units Sold | Year | Port          | Total Revenue | Total Profit  |
|---------|----------------------------|---------|------------|------|---------------|---------------|---------------|
| Austria | Solid Agro Nigeria Limited | Cashew  | 585        | 2020 | Lagos         | ₦ 21,087,811  | ₦4,438,102.50 |
| Austria | Solid Agro Nigeria Limited | Cashew  | 606        | 2022 | Lagos         | ₦ 16,376,726  | ₦1,961,312.94 |
| Austria | Solid Agro Nigeria Limited | Cashew  | 504        | 2022 | Port Harcourt | ₦ 8,384,604   | ₦2,316,797.28 |
| Belgium | Solid Agro Nigeria Limited | Cashew  | 555        | 2023 | Lagos         | ₦ 9,360,358   | ₦2,438,708.85 |
| Belgium | Solid Agro Nigeria Limited | Cashew  | 705        | 2023 | Warri         | ₦ 14,727,408  | ₦4,087,611.15 |
| Denmark | Solid Agro Nigeria Limited | Cashew  | 973        | 2021 | Lagos         | ₦ 12,668,129  | ₦7,592,231.43 |
| Denmark | Solid Agro Nigeria Limited | Cashew  | 108        | 2021 | Port Harcourt | ₦ 4,022,976   | ₦456,305.40   |
| Denmark | Solid Agro Nigeria Limited | Cashew  | 425        | 2022 | Lagos         | ₦ 7,979,520   | ₦2,271,136.25 |
| Denmark | Solid Agro Nigeria Limited | Cashew  | 930        | 2022 | Warri         | ₦ 34,611,447  | ₦3,791,340.30 |
| France  | Solid Agro Nigeria Limited | Cashew  | 396        | 2020 | Calabar       | ₦ 11,469,514  | ₦3,867,240.96 |
| France  | Solid Agro Nigeria Limited | Cashew  | 633        | 2022 | Lagos         | ₦ 15,887,939  | ₦1,646,926.74 |
| Spain   | Solid Agro Nigeria Limited | Cashew  | 494        | 2022 | Lagos         | ₦ 7,809,276   | ₦4,205,995.04 |
| Spain   | Solid Agro Nigeria Limited | Cashew  | 290        | 2023 | Port Harcourt | ₦ 11,661,706  | ₦1,998,836.60 |
| Sweden  | Solid Agro Nigeria Limited | Cashew  | 413        | 2020 | Lagos         | ₦ 11,875,216  | ₦2,578,474.64 |
| Sweden  | Solid Agro Nigeria Limited | Cashew  | 403        | 2023 | Port Harcourt | ₦ 5,107,332   | ₦1,593,732.01 |
| Austria | Solid Agro Nigeria Limited | Cassava | 748        | 2020 | Lagos         | ₦ 19,210,293  | ₦7,291,593.76 |
| Austria | Solid Agro Nigeria Limited | Cassava | 375        | 2021 | Lagos         | ₦ 5,422,361   | ₦2,952,603.75 |
| Belgium | Solid Agro Nigeria Limited | Cassava | 442        | 2020 | Port Harcourt | ₦ 8,302,037   | ₦2,457,285.74 |
| Denmark | Solid Agro Nigeria Limited | Cassava | 395        | 2020 | Calabar       | ₦ 4,027,120   | ₦2,382,971.80 |