

Data Reporting Dashboard

Year

Cohort

Name of Venture

Employees Hired170

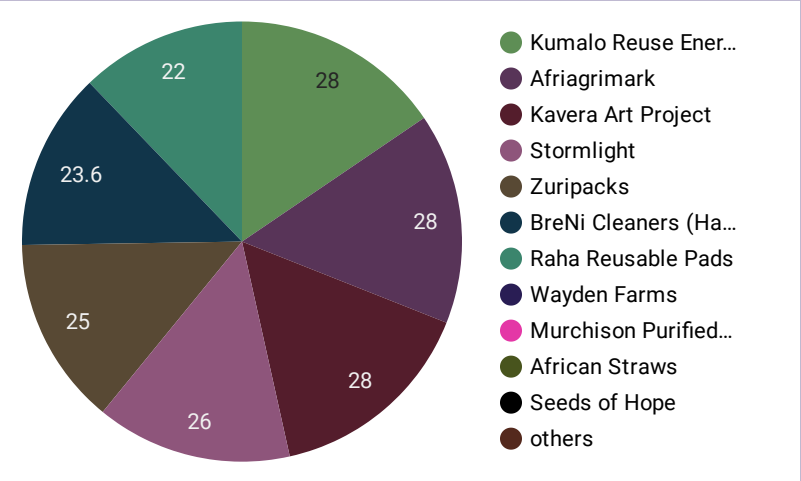
No of male employees31

No of female employees57

Total male and female

Name of Venture		No of male employees	No of female employees
1.	Zuripacks	0	0
2.	Wayden Farms	0	0
3.	Veeklture	5	8
4.	UrDrive	0	0
5.	Super Peanut	0	0
6.	Stormlight	5	8
7.	Selele Deco	0	0
8.	Seeds of Hope	0	0
9.	Re-Afric	0	0
10.	Raha Reusable Pads	0	3
11.	Plastic & Rubber Art Gallery	0	0
		1 - 29 / 29	

Average age



Average Wages

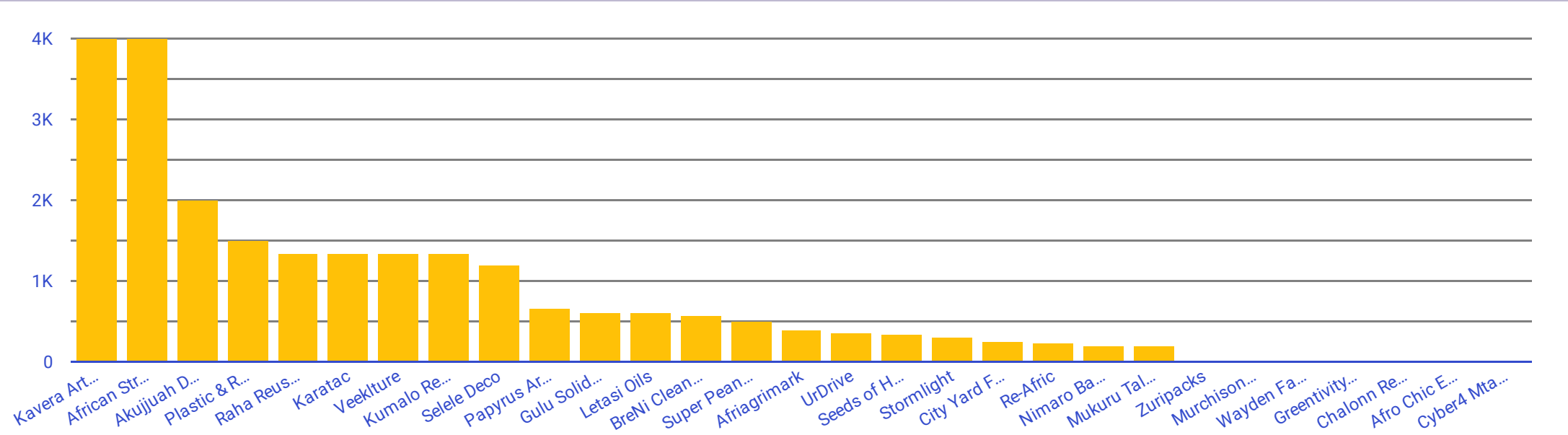
Name of Venture		average wages
1.	Afriagrimark	\$272.5
2.	Kavera Art Project	\$121.13
3.	Mukuru Talent	\$89.7
4.	Stormlight	\$88
5.	Kumalo Reuse Energy	\$81.08
6.	Karatac	\$54.48
7.	Zuripacks	\$51.43
		1 - 29 / 29

Teams Awarded Grants

	Name of Venture	Grant funding awarded ▾
1.	Selele Deco	\$6,000
2.	UrDrive	\$6,000
3.	Plastic & Rubber Art Gallery	\$6,000
4.	Gulu Solid Waste	\$6,000
5.	Letasi Oils	\$6,000
6.	Karatac	\$4,000
7.	Murchison Purified Honey	\$4,000
8.	African Straws	\$4,000
9.	BreNi Cleaners (Happy Helpers)	\$4,000
10.	Raha Reusable Pads	\$4,000
11.	Papyrus Art Business	\$4,000
12.	Kavera Art Project	\$4,000
13.	Greentivitv Enviro	\$4,000

1 - 29 / 29 < >

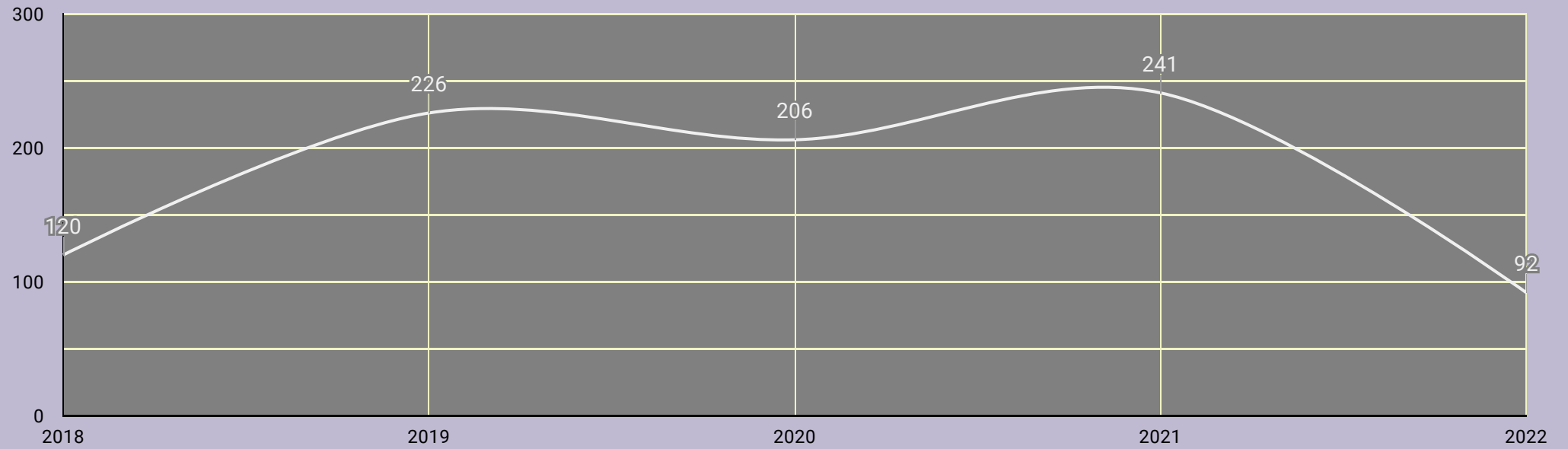
Cost Per Hire



# APPLICATIONS RECEIVED

# 885

Total number of Applications



YEAR		COHORT	APPLICATIONS RECEIVED ▾
1.	2019	COHORT 2	226
2.	2020	COHORT 3	206
3.	2021	COHORT 4 (Spring Edition)	147
4.	2018	COHORT 1	120
5.	2021	COHORT 4 (Winter Edition)	94
6.	2022	COHORT 5 (1st Edition)	92
7.	2022	COHORT 5 (2nd Edition)	0

Group Training Hours

34



Venture Coaching Hours

100.6



Mentorship Hours

32.8

