



Exploring the Labor Force Quilt

A Visual Exploration of Labor Force Statistics-Serbia

By – Amudalapally Parimala



Background

- Labor force statistics provide valuable insights into the composition, trends, and challenges within the workforce, serving as a foundation for informed policymaking and strategic planning.
- The "Labor Force Quilt" metaphor emphasizes the intricate and interconnected nature of Serbia's labor force, showcasing the diverse skills, occupations, and demographics that contribute to the overall economic fabric.

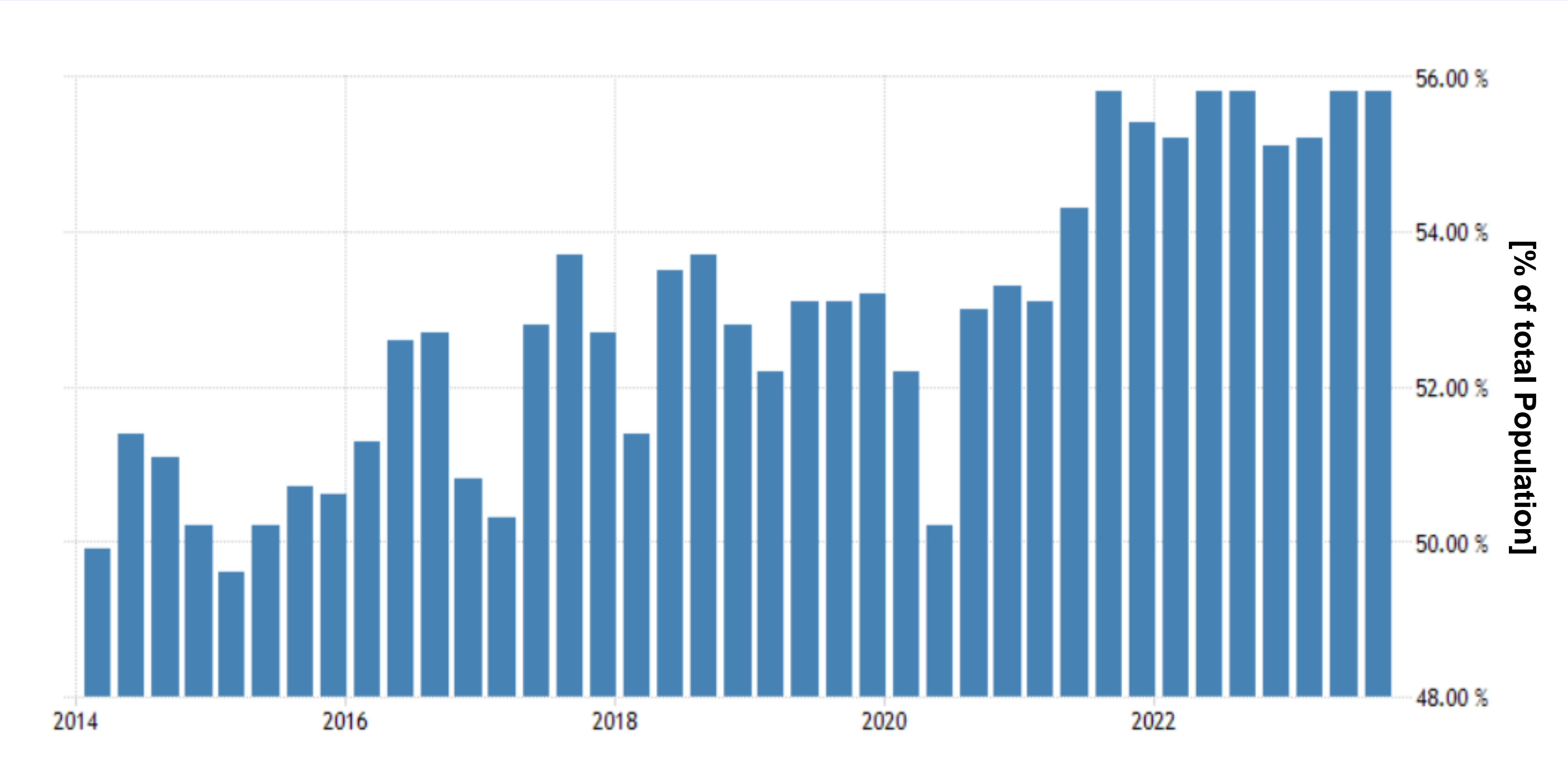
Abstract

- Through this visual exploration, we aim to reveal key patterns, trends, and disparities within the labor market, offering a comprehensive overview of the workforce dynamics in Serbia.
- By analyzing labor force statistics, the poster aims to provide a detailed understanding of employment patterns, demographic shifts, and skill distributions that influence the country's economic development.

Introduction

- Explore a decade of labor force dynamics in Serbia through visually captivating graphs, unraveling key trends that have shaped the workforce landscape.
- Gain insights into the distribution of the workforce across agriculture, industry, and services, with a specific focus on the percentage shifts over the last ten years.
- Peer into the future with line graphs fittingly applied to predict upcoming trends, providing a strategic outlook for policymakers and stakeholders navigating Serbia's evolving labor market.

Labor Force Trends in Last 10 Years



A Decade in Review

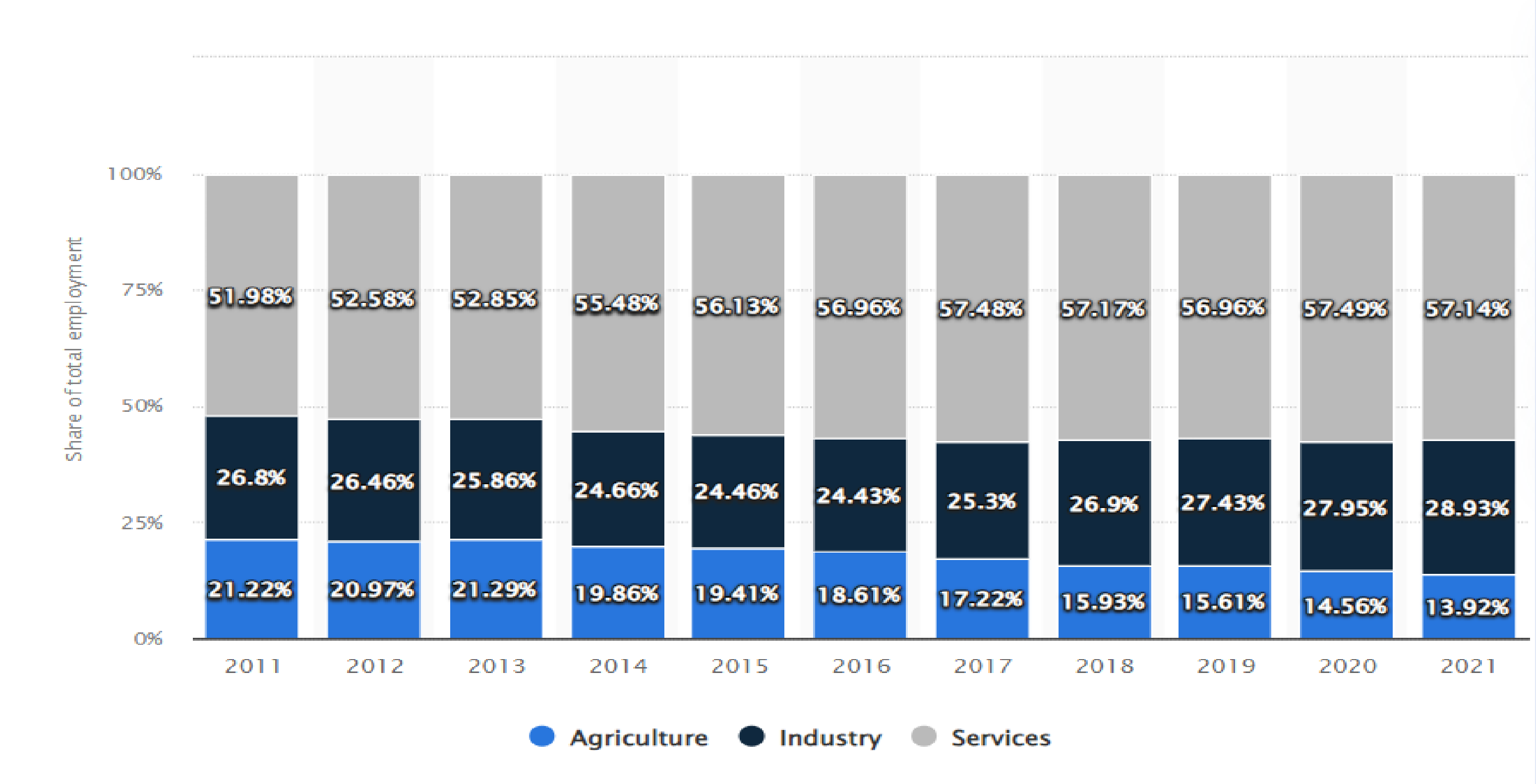
Fluctuations (2014-2021):

- Periodic ups and downs characterized the labor force landscape in Serbia between 2014 and 2021, reflecting the influence of various economic and social factors.
- These fluctuations indicate a dynamic response to changing market conditions, policy shifts, and global economic trends during this period.

Upward Surge (2021 Onward):

- Notably, from 2021 onward, there is a discernible upward trend in the bar graphs, suggesting a positive momentum in the growth of Serbia's labor force.
- This surge may be attributed to emerging economic opportunities, increased industrial activities, or strategic policy interventions fostering employment.
- The resilient nature of the labor force is evident in its ability to bounce back from earlier fluctuations, showcasing adaptability and responsiveness to evolving challenges and opportunities.

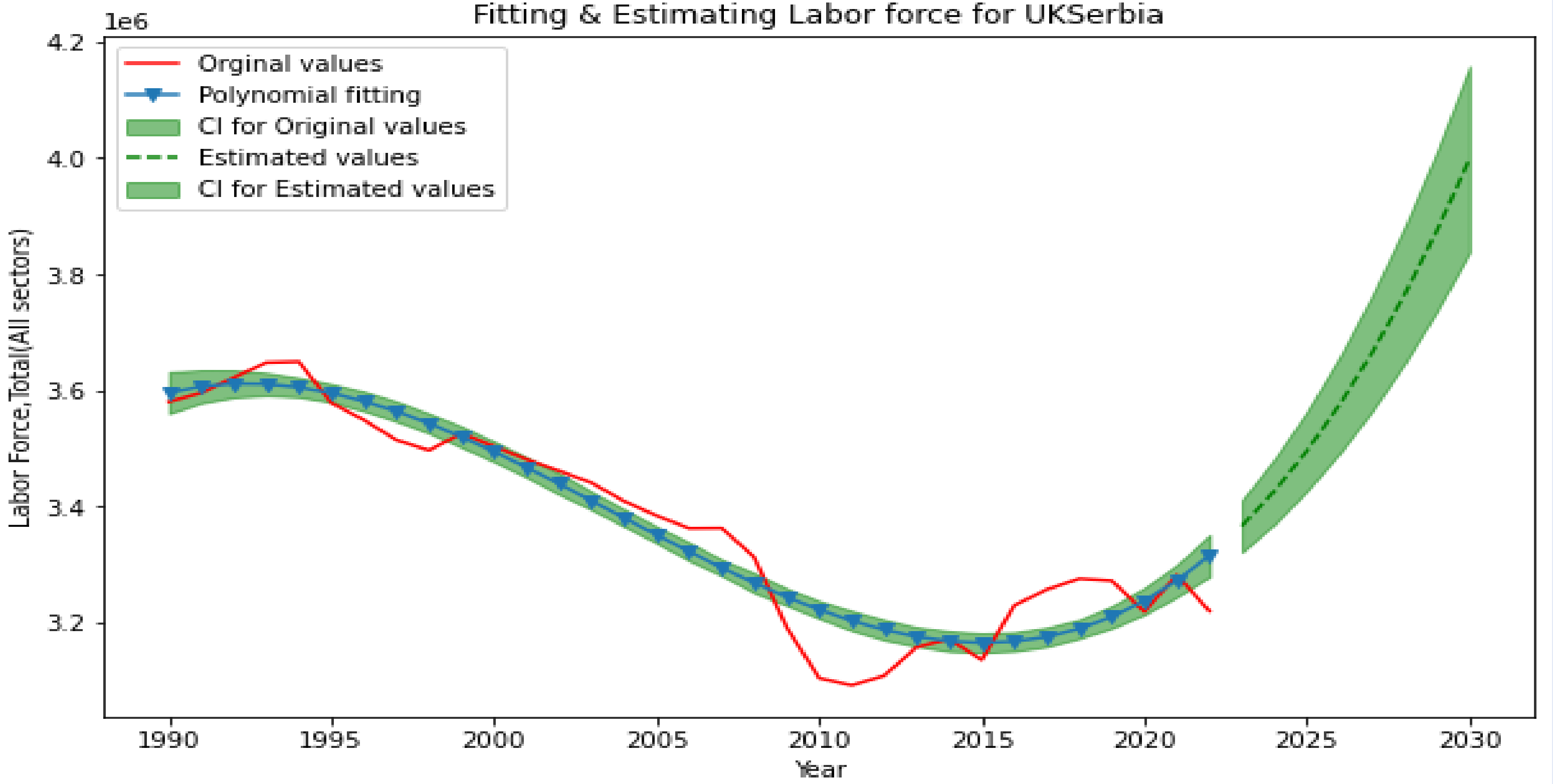
Workforce Distribution - A Sectoral Perspective



Sectoral Evolution:

- Ongoing trends reveal a consistent decline in the agricultural and industrial workforce percentages over the past decade.
- Concurrently, the service sector has seen a steady increase, solidifying its pivotal role in Serbia's evolving economic landscape.

Predicting Future



Conclusion

Polynomial Fit vs. Reality:

Polynomial fit projections reveal a heavy increase in the labor force, yet real data indicates a more detailed picture with potential fluctuations influenced by economic conditions like inflation.

Dynamic Trends:

The observed trends in the past decade are dynamic, reflecting the complexities of economic landscapes and responding to real-world factors beyond the scope of polynomial models.

Balancing Expectations:

Striking a balance between predictive models and real-world fluctuations is essential for informed policymaking and strategic planning.

Dynamic Economic Landscape:

Serbia's labor force trends reflect the dynamism of its economic landscape, emphasizing the need for adaptive strategies in response to ever-changing conditions.

References

<https://tradingeconomics.com/serbia/labor-force-participation-rate>

<https://www.statista.com/statistics/440661/employment-by-economic-sector-in-serbia/>

https://www.ilo.org/budapest/countries-covered/serbia/WCMS_468114/lang-en/index.htm

<https://www.enterprisesurveys.org/content/dam/enterprisesurveys/documents/country/Serbia-2019.pdf>

Any Queries? Email at pa23aan@herts.ac.uk