

A - Product Sales

Quantity Sold

Revenue

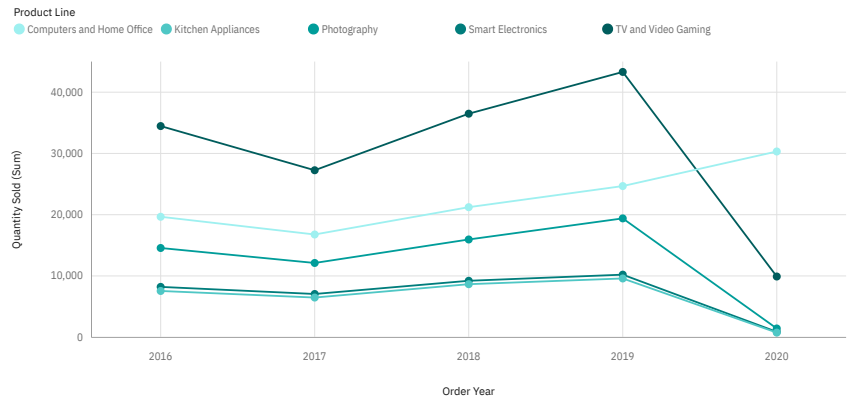
396K

Quantity Sold

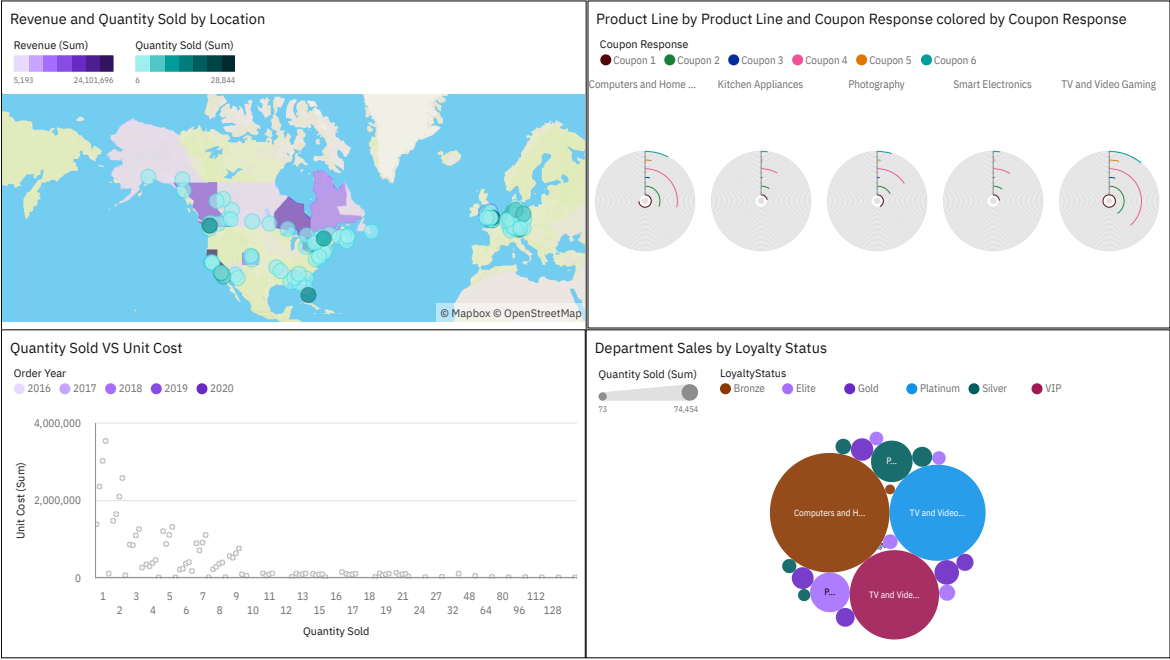
229M

Revenue

Product Line Performance by Year



B - Customer



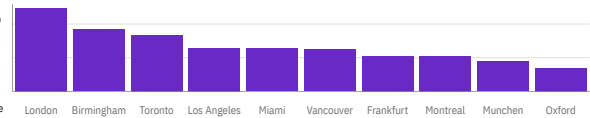
Advanced Dashboard

Revenue



100 Revenue

1 op 10 Quantity Sold by City

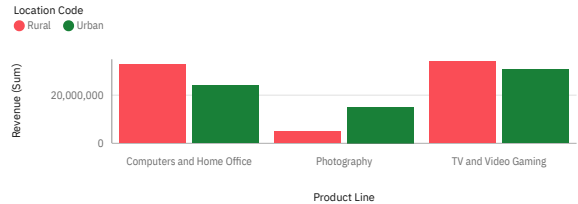


Average Margin

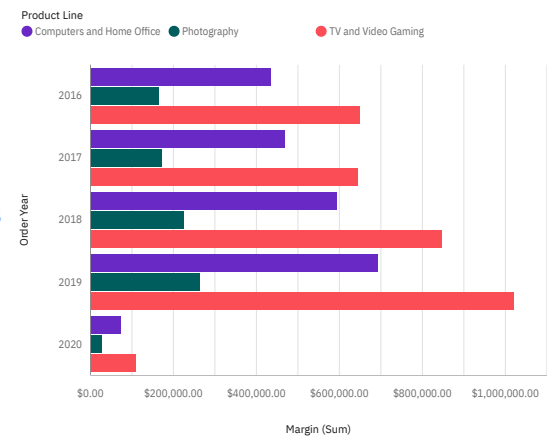
\$93.29

Margin

Revenue by Product Line colored by Location Code



3 Margin by Order Year colored by Product Line



Filter(s) applied to the visualization(s):**Widget 1**

Product Line Includes: Computers and Home Office, Photography, TV and Video Gaming

Widget 2

Product Line Includes: Computers and Home Office, Photography, TV and Video Gaming
Quantity Sold Top 10

Widget 3

Product Line Includes: Computers and Home Office, Photography, TV and Video Gaming

Widget 4

Product Line Includes: Computers and Home Office, Photography, TV and Video Gaming

Widget 5

Location Code Excludes: Suburban

Product Line Includes: Computers and Home Office, Photography, TV and Video Gaming