

HR Analytics Dashboard

Female

Male

4410
Total Employees

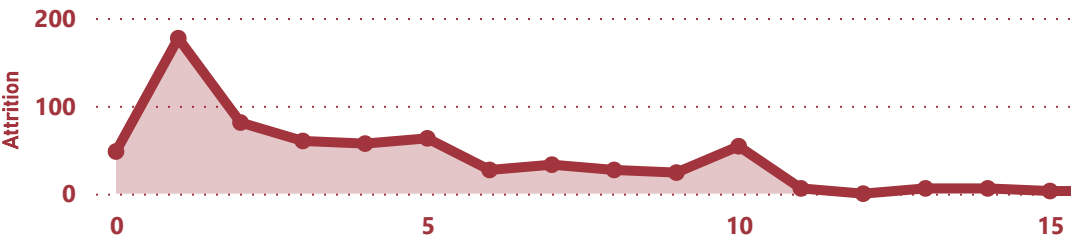
711
Sum of Attrition

16.1%
Attrition %

36.92
Average Age

7.01
Average Years In Com...

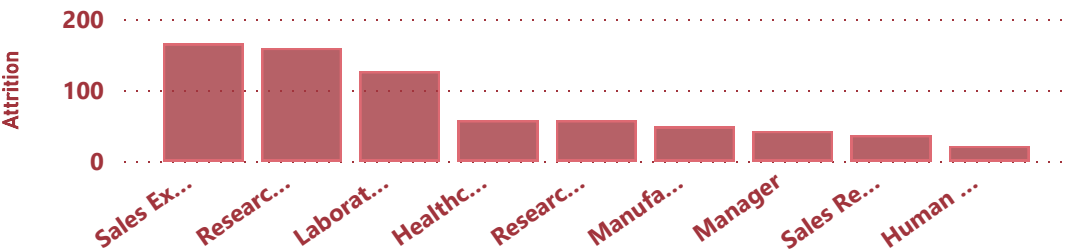
Attrition by Years At Company



Department

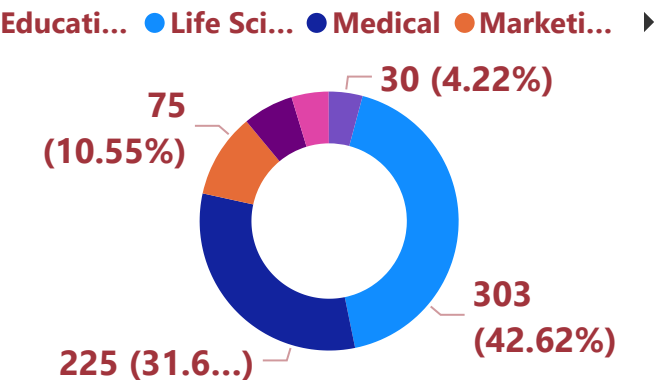
All

Attrition by Job Role

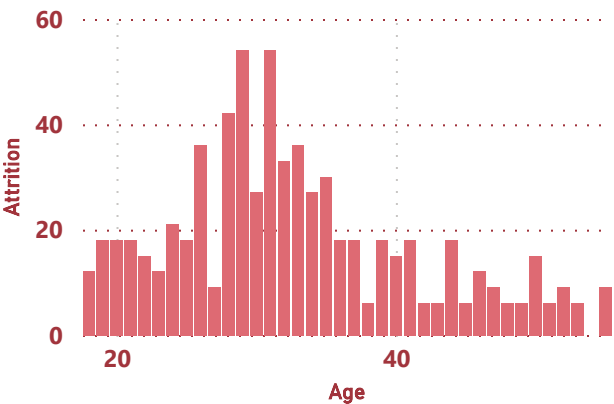


JobRole	1	2	3	4	NA	Total
Healthcare Representative	84	66	114	126	3	393
Human Resources	24	18	47	66	1	156
Laboratory Technician	158	147	246	224	2	777
Manager	59	54	99	93	1	306
Manufacturing Director	72	87	133	139	4	435
Research Director	32	51	75	81	1	240
Research Scientist	176	189	252	256	3	876
Total	860	840	1323	1367	20	4410

Attrition by Education Field



Attrition by Age



Attrition by Percent Salary Hike

