

FILTERS

2022	2023
Jan	Jul
Feb	Aug
Mar	Sep
Apr	Oct
May	Nov
Jun	Dec

PIZZA SALES OVERVIEW DASHBOARD

Sum of Revenue

815K

Sum of Quantity Sold

50K

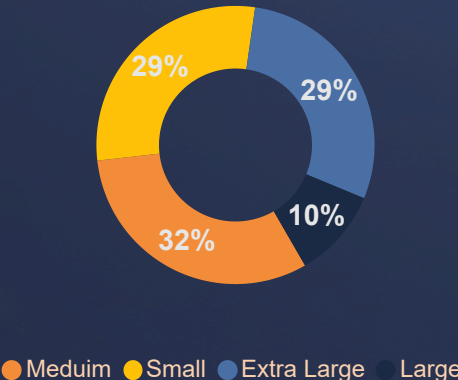
Count of Quantity Sold

48.62K

Average of Revenue

16.77

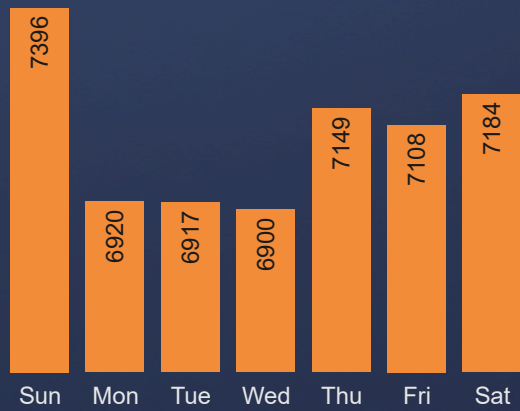
Pizza Size Orders By %



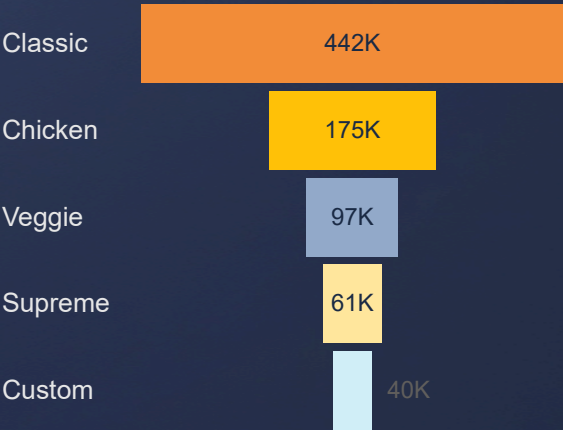
Top 5 Most Ordered Pizzas



Orders by Weekdays



Pizza Sales by Category



Sum of Revenue



Sum of Revenue by Pizza Name



Monthly Orders Trend



Pizza Sales Category by %

