

STOCK MARKET OVERVIEW DASHBOARD

Highest Closing Price

1,196

Lowest Closing Price

6.66

Average Closing Price

85.64

Price Gain

1,159

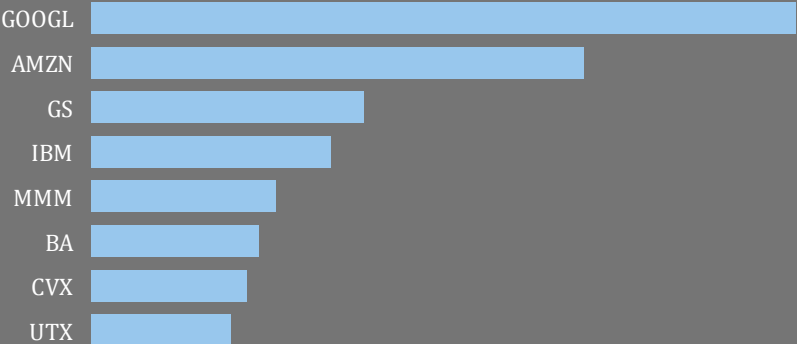
Stock Name

All

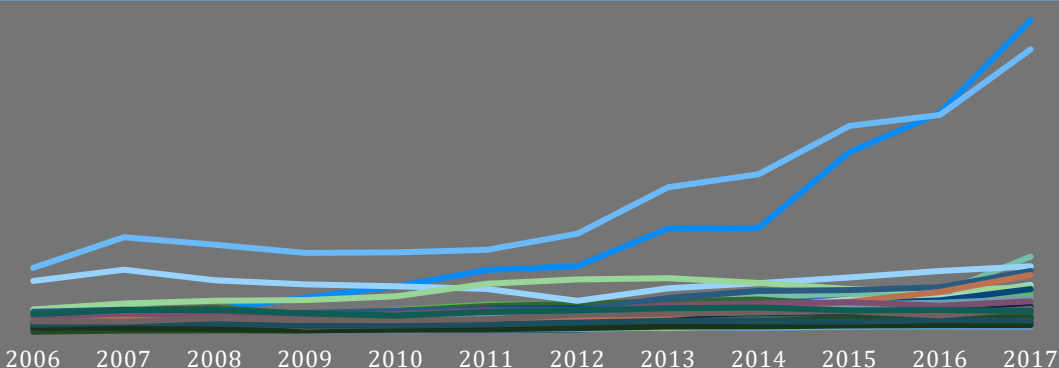
Year

All

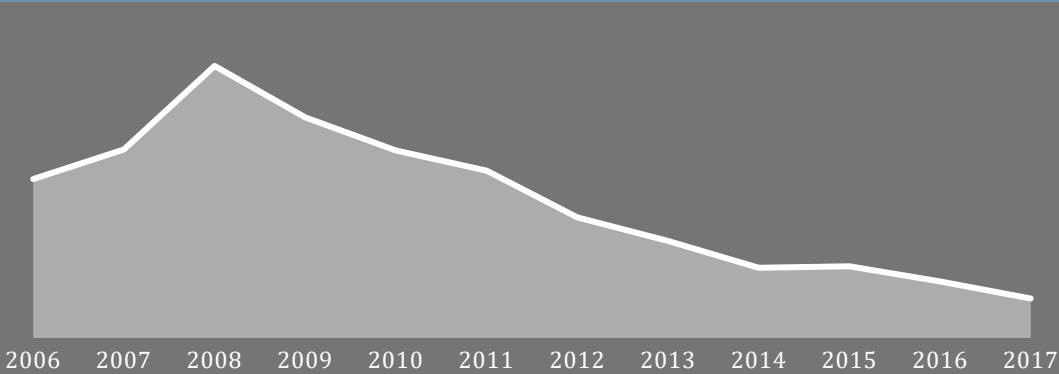
Average Closing Price Per Stock



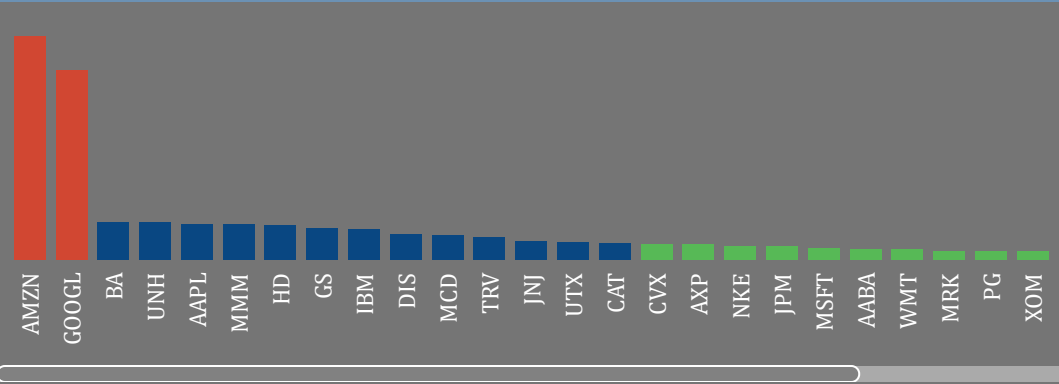
Highest Closing Price Over Time



Yearly Volume Traded



Stock Volatility



Year	Name	Open	High	Low	Close	Volume
2006	AABA	7,537.96	7,630.47	7,429.90	7,518.36	5,997,725,879
2006	AAPL	2,545.65	2,580.00	2,503.27	2,538.96	53,982,792,080
2006	AMZN	9,003.78	9,140.26	8,876.02	9,013.24	1,792,552,278
2006	AXP	13,647.03	13,745.42	13,565.60	13,657.85	1,242,934,000
2006	BA	20,072.98	20,255.14	19,874.54	20,067.24	998,864,100
2006	CAT	17,259.62	17,446.13	17,054.88	17,245.76	1,428,104,500
2006	CSCO	5,417.85	5,482.45	5,364.46	5,424.92	13,258,129,402
2006	CVX	15.827.03	15.984.50	15.674.66	15.829.77	2.295.031.100