

HOSPITAL EMERGENCY ROOM DASHBOARD

MONTHLY VIEW

Feb 2024

Year

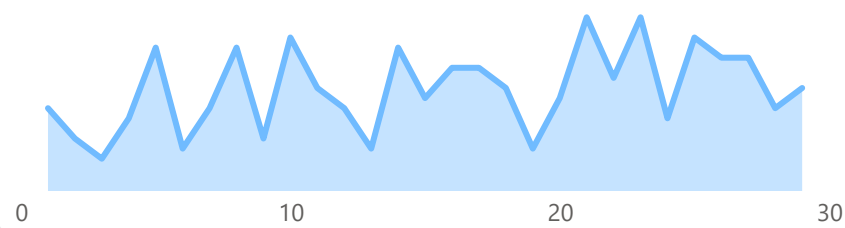
2024

month

Feb

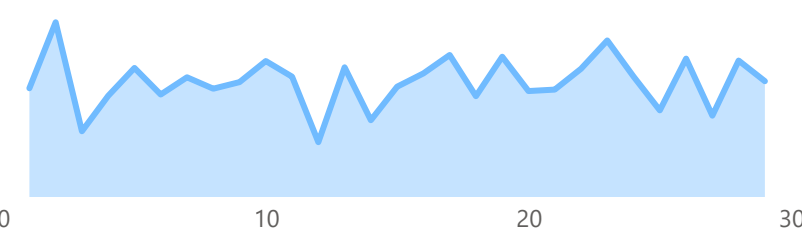
No. of Patients

431



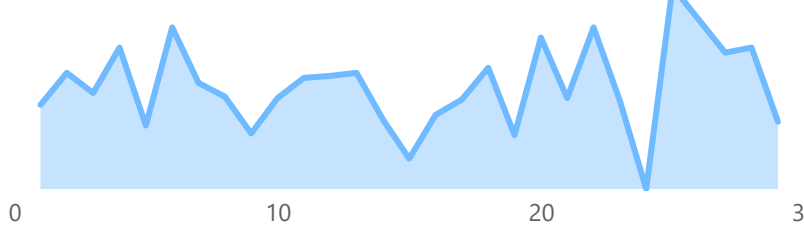
Avg Wait Time

36.7 Min



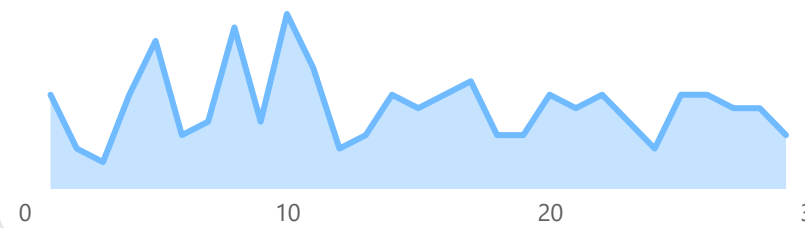
Patient Satisfaction Score

4.72



No. Patients Referred

179

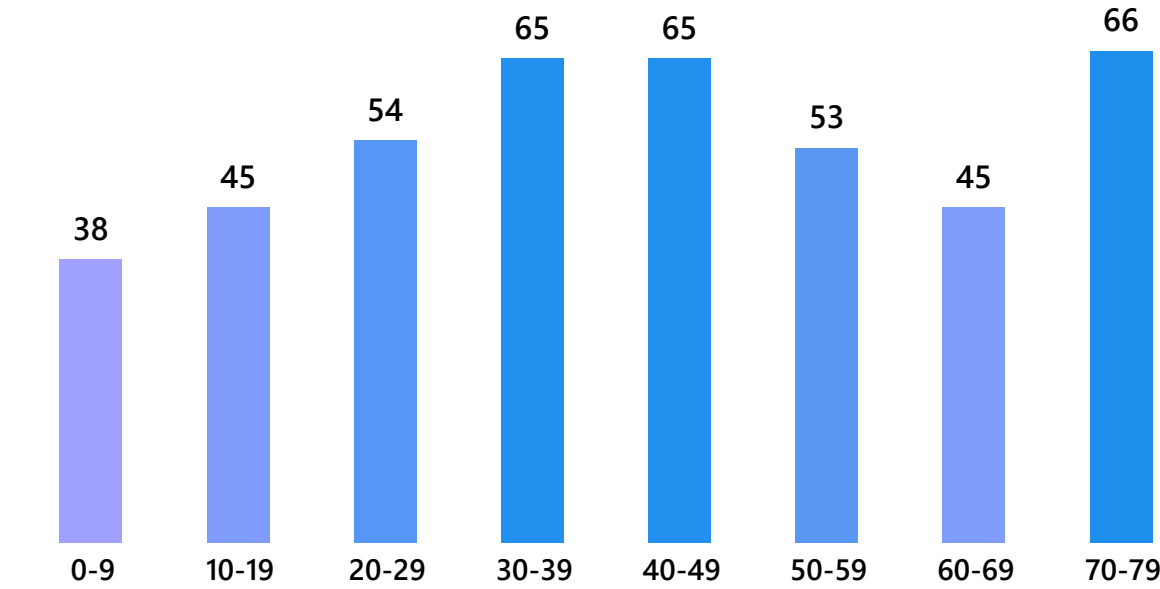


Patient Admission Status

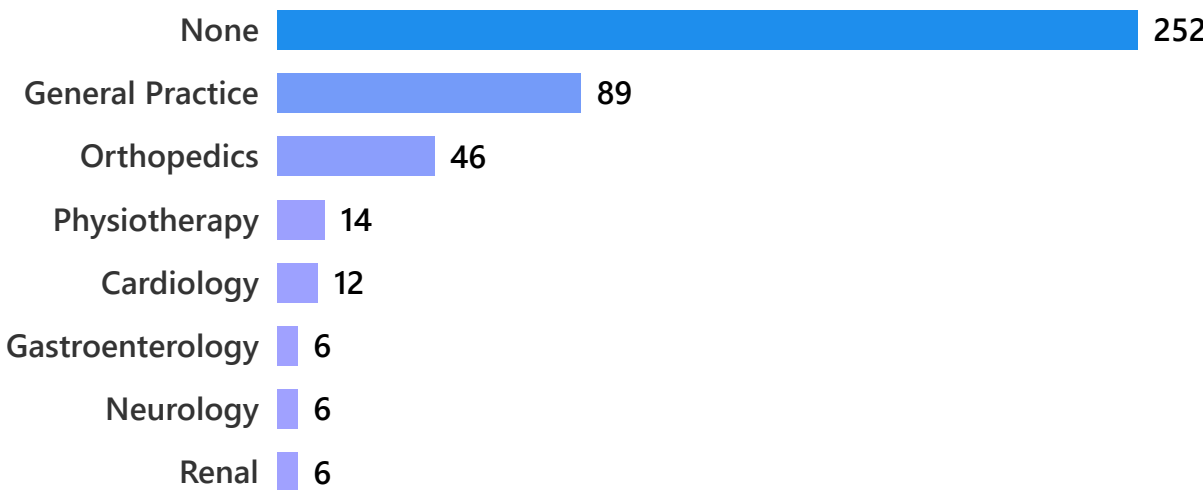
Admission Status Patients % of total

Admitted	224	51.97%	
Not Admitted	207	48.03%	


No of patients by Age group



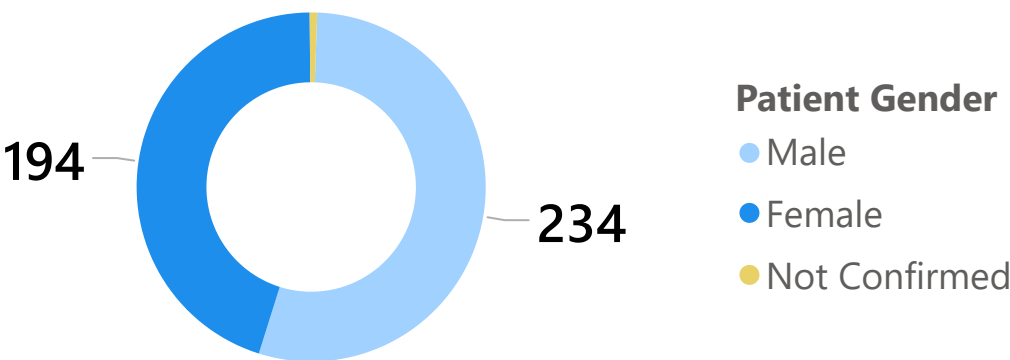
No of patients by Department Referral



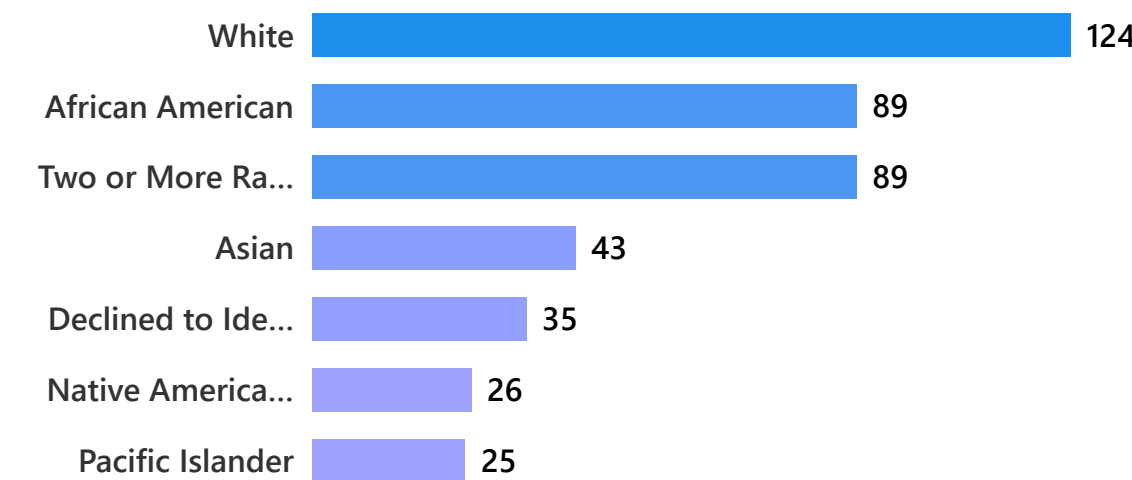
% of patients Seen Within 30 Min



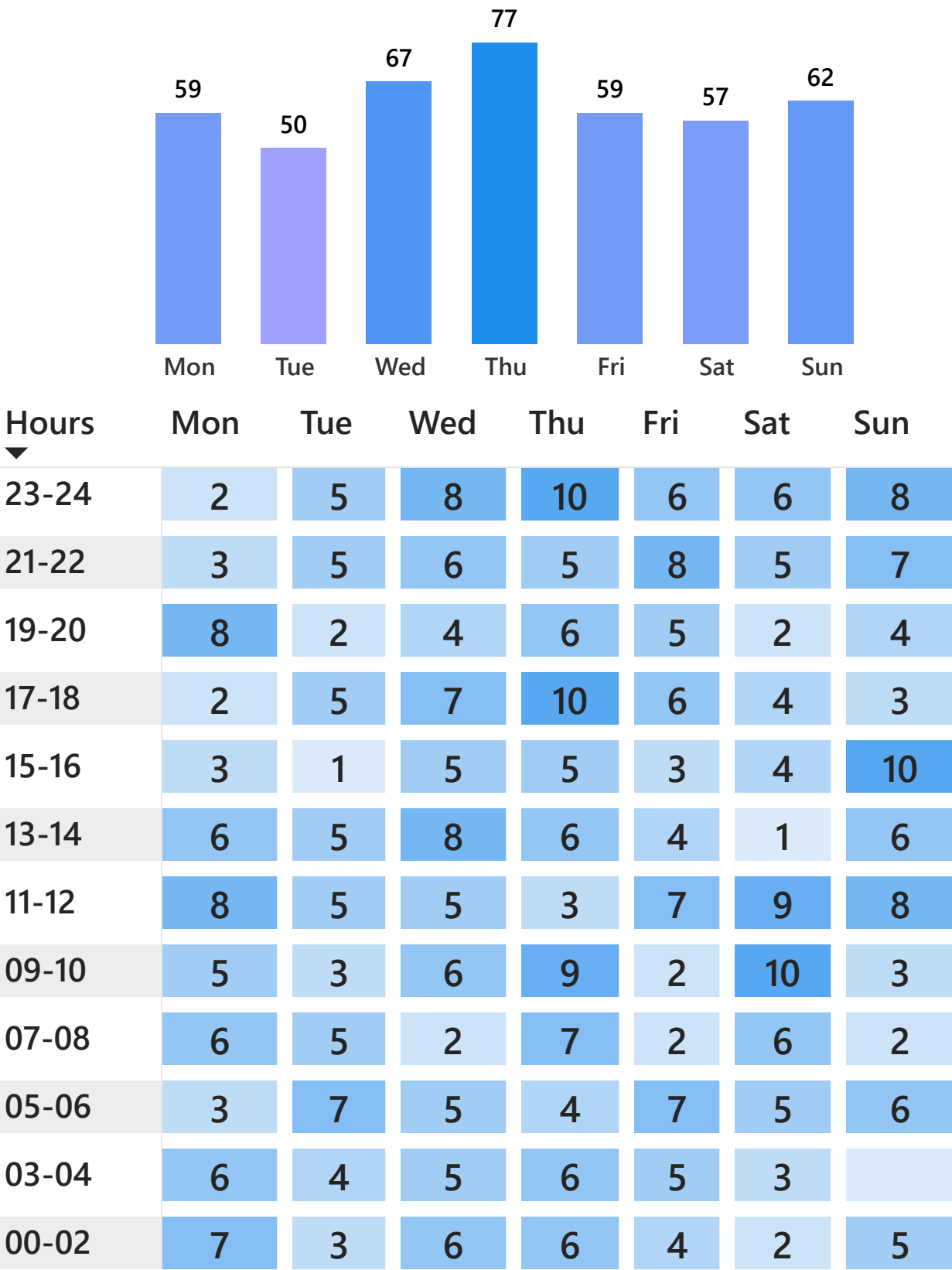
No. of Patients by Gender



No of patients by Patient Race



No of patients by Day and Hour



Hours	Mon	Tue	Wed	Thu	Fri	Sat	Sun
23-24	2	5	8	10	6	6	8
21-22	3	5	6	5	8	5	7
19-20	8	2	4	6	5	2	4
17-18	2	5	7	10	6	4	3
15-16	3	1	5	5	3	4	10
13-14	6	5	8	6	4	1	6
11-12	8	5	5	3	7	9	8
09-10	5	3	6	9	2	10	3
07-08	6	5	2	7	2	6	2
05-06	3	7	5	4	7	5	6
03-04	6	4	5	6	5	3	
00-02	7	3	6	6	4	2	5

Monthly View

Consolidated view

Patients Details

HOSPITAL EMERGENCY ROOM DASHBOARD

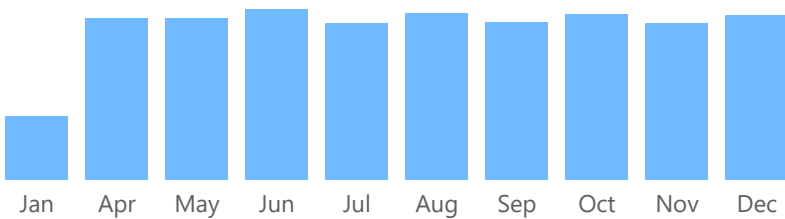
CONSOLIDATED VIEW

01-04-2023

12-01-2024

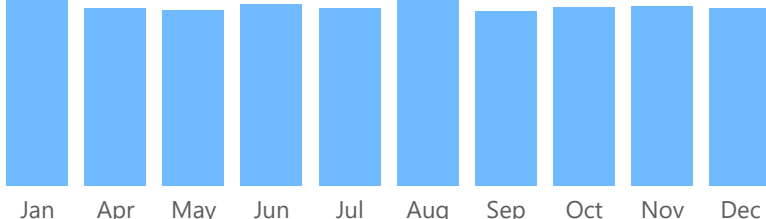
No. of Patients

4527



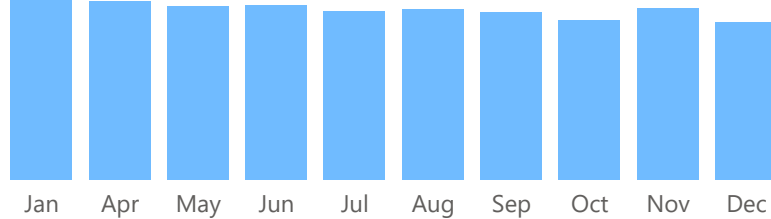
Avg Wait Time

35.1 Min



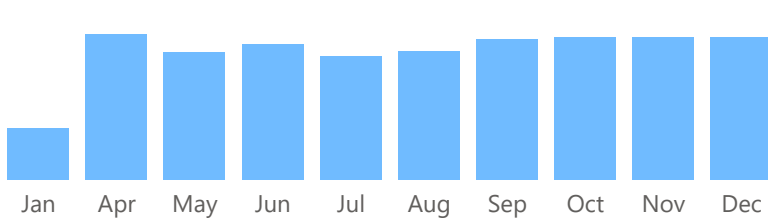
Patient Satisfaction Score

5.04



No. Patients Referred

1901

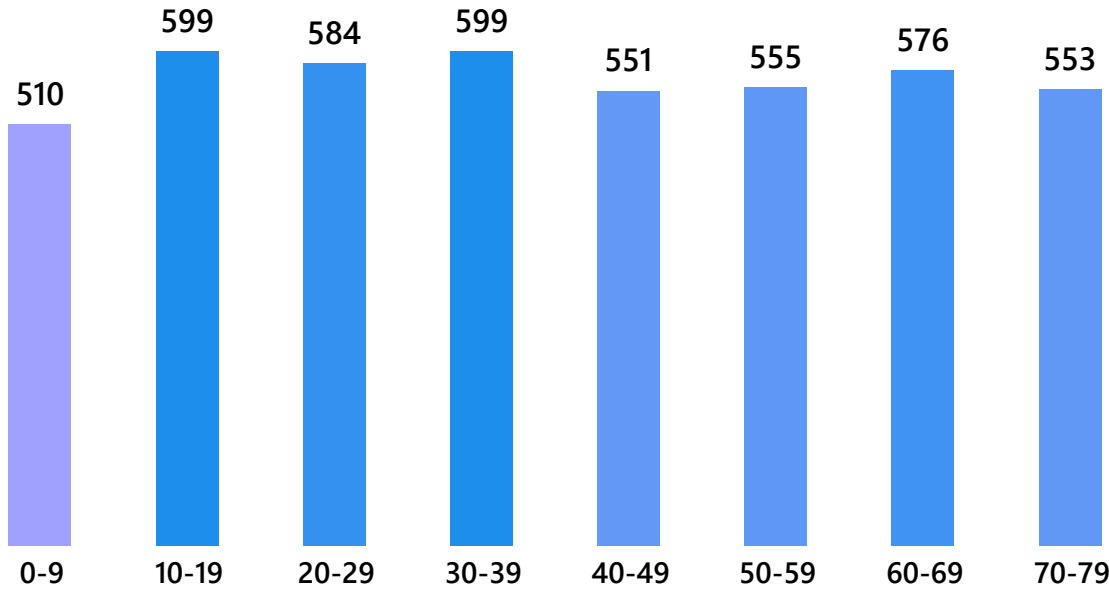


Patient Admission Status

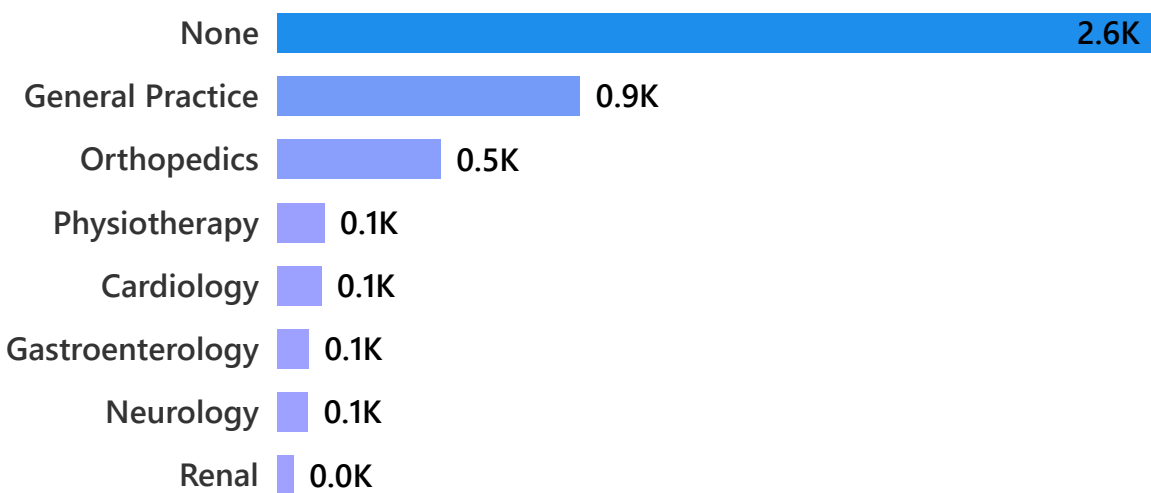
Admission Status Patients % of total

Admitted	2264	50.01%	<div></div>
Not Admitted	2263	49.99%	<div></div>


No of patients by Age group




No of patients by Department Referral



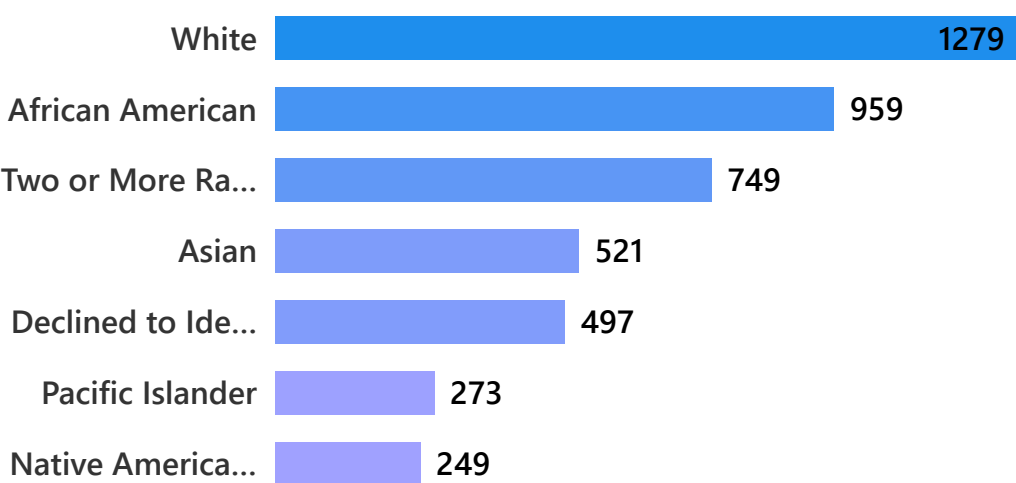
% of patients Seen Within 30 Min



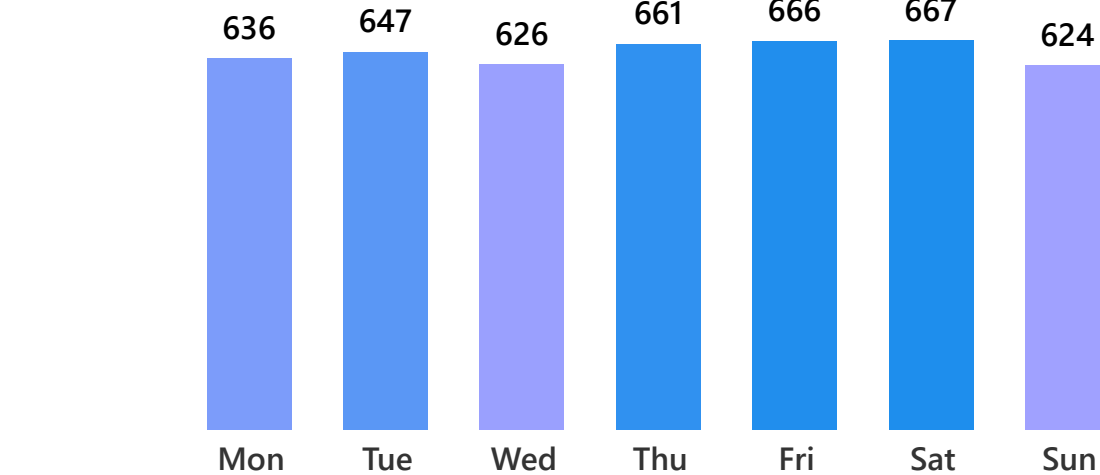
No. of Patients by Gender



No of patients by Patient Race



No of patients by Day and Hour




Hours	Mon	Tue	Wed	Thu	Fri	Sat	Sun
23-24	56	59	53	51	61	56	42
21-22	53	53	48	59	46	58	64
19-20	61	40	48	58	68	47	55
17-18	51	55	53	51	41	46	47
15-16	48	47	61	68	52	55	56
13-14	56	59	56	54	56	72	48
11-12	53	48	45	54	62	49	51
09-10	59	59	44	53	54	55	46
07-08	36	55	61	55	63	48	57
05-06	64	55	55	52	47	55	51
03-04	49	64	47	56	49	63	45
00-02	50	53	55	50	67	63	62

Monthly View

Consolidated view

Patients Details



Monthly View

Consolidated view

Patients Details

HOSPITAL EMERGENCY ROOM DASHBOARD

01-04-2023

12-01-2024

PATIENTS DETAILS

Patient Id	Patient Name	Patient Gender	Patient Age	Patient admin date	Patient Race	Patient Waittime	Department Referral	Admission Status
108-35-4145	B Brychan	Male	79	01 May 2023	White	48	None	Admitted
110-12-8128	D Scoates	Male	79	22 May 2023	Pacific Islander	15	None	Admitted
125-52-4944	N Sommerscales	Male	79	01 April 2023	White	21	General Practice	Not Admitted
181-11-9701	R Wetwood	Female	79	22 July 2023	Declined to Identify	44	None	Not Admitted
182-52-6741	K L'Hommee	Male	79	26 September 2023	White	56	None	Admitted
183-34-1466	V Antoons	Male	79	21 December 2023	Pacific Islander	40	General Practice	Not Admitted
193-43-6202	D Jon	Male	79	06 April 2023	White	13	Gastroenterology	Not Admitted
196-55-4306	L Caghan	Female	79	27 June 2023	African American	37	None	Not Admitted
204-74-7032	D Mingardo	Male	79	29 June 2023	Two or More Races	39	None	Not Admitted
213-37-6807	S Douce	Male	79	16 August 2023	White	48	Orthopedics	Not Admitted
220-33-1376	T Holtom	Male	79	24 October 2023	Native American/Alaska Native	45	None	Admitted
259-09-5907	U Kimbrough	Male	79	02 May 2023	White	56	Physiotherapy	Admitted
266-90-9815	L Casewell	Female	79	28 July 2023	Two or More Races	50	General Practice	Not Admitted
274-70-0428	B Maginn	Female	79	07 July 2023	White	38	General Practice	Admitted
290-98-3369	U Shearman	Female	79	06 August 2023	African American	28	None	Admitted
294-40-5812	D McQuilliam	Female	79	21 December 2023	Two or More Races	55	None	Admitted
298-15-6094	H Ransome	Female	79	09 August 2023	White	11	Orthopedics	Admitted
312-76-3868	Z O'Doherty	Female	79	01 June 2023	White	44	General Practice	Not Admitted
316-95-8309	O Ambrosini	Male	79	28 May 2023	African American	55	None	Not Admitted
320-79-0174	P Whiskerd	Female	79	23 August 2023	African American	41	Neurology	Not Admitted
323-13-0778	T O'Luney	Male	79	09 October 2023	White	22	None	Admitted
338-68-5955	E Maxwell	Female	79	21 December 2023	African American	51	None	Not Admitted
340-51-9084	F Fullylove	Male	79	19 December 2023	White	39	Physiotherapy	Not Admitted
357-17-7158	Y Keys	Female	79	16 May 2023	Declined to Identify	45	None	Admitted
365-36-6718	D Chick	Female	79	22 December 2023	African American	31	None	Not Admitted