

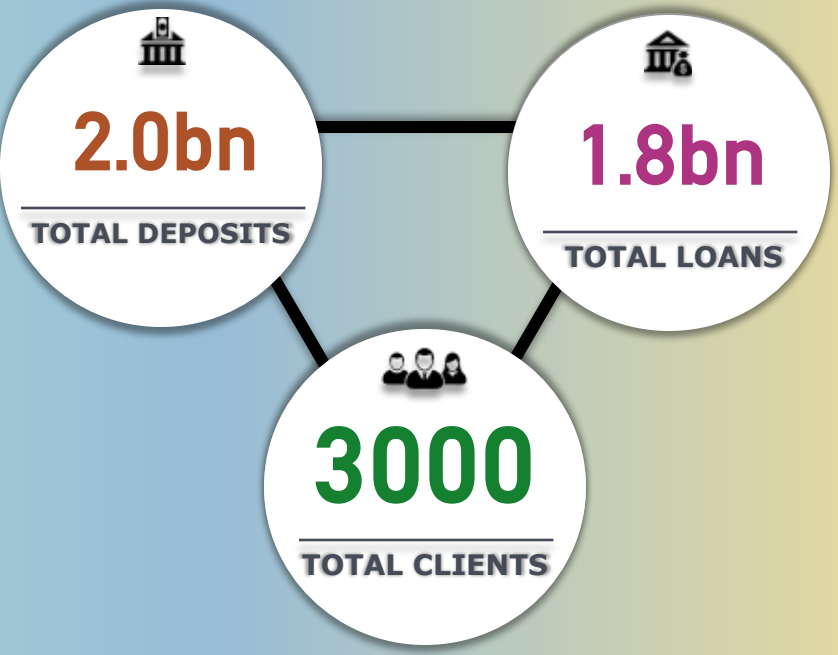


BANKING ANALYSIS DASHBOARD

NATIONALITY

(Please select a nationality to display the corresponding KPIs below)

- African
- American
- Asian
- Australian
- European



Homepage

Customer Demographics

Financial Analysis

Risk & Compliance



Customer Demographics & Profile Analysis

[Homepage](#)[Customer Demographics](#)[Financial Analysis](#)[Risk & Compliance](#)[African](#)[American](#)[Asian](#)[Australian](#)[European](#)

Customers By Relationship with Bank

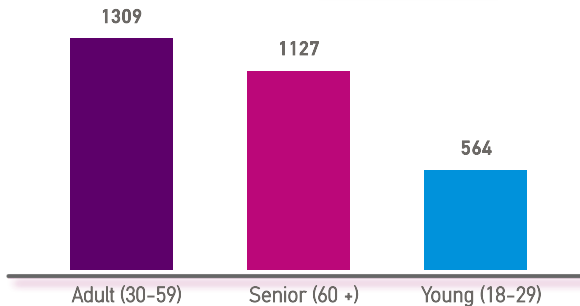
Private Banking | 1352

Retail Banking | 660

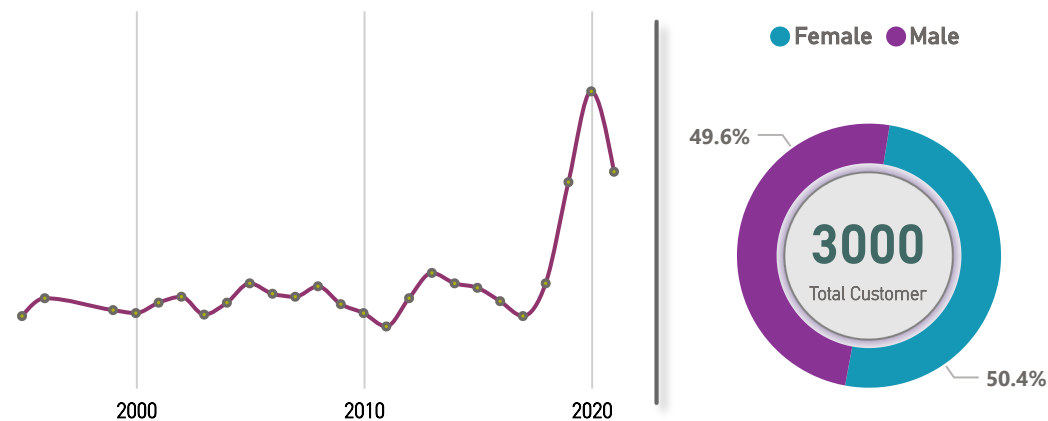
Institutional Banking | 495

Commercial Banking | 493

Customers By Age group

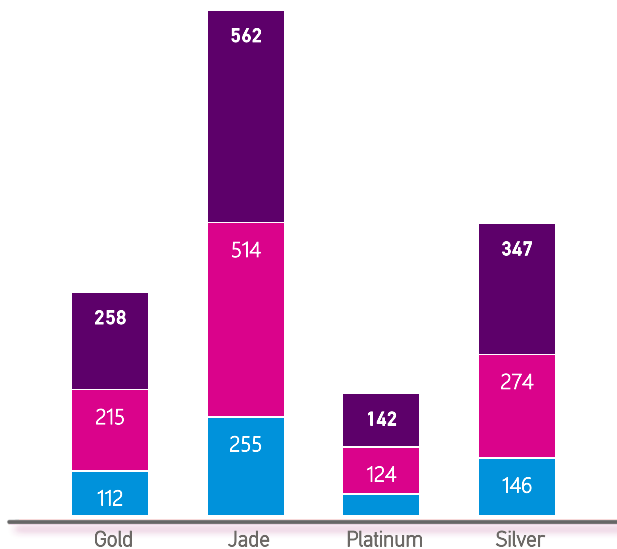


Customer Insights: Growth Over Time and Gender Demographics



Customers By Age group & Loyalty Classification

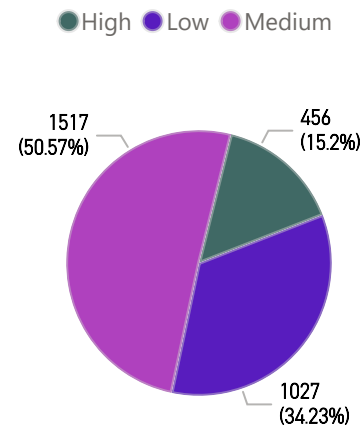
Adult (30-59) Senior (60 +) Young (18-29)



Top 10 Customer Details

Sl No	Name	Net Worth	Bank_deposits	Loan	Occupation	Type
1	John Frazier	49,26,556.53	36,67,387.28	2,48,995.99	Systems Administrator II	Gold
2	Harry Burns	47,53,938.13	38,63,355.50	5,19,449.49	VP Quality Control	Jade
3	Martin Marshall	45,89,379.81	34,66,323.35	4,57,350.84	Software Engineer I	Jade
4	Michael Bishop	42,59,954.07	31,44,472.59	1,88,707.59	Cost Accountant	Jade
5	Timothy Hunter	41,55,063.21	33,84,843.56	5,08,334.96	Software Engineer III	Jade
6	Ralph Campbell	40,74,407.24	28,34,869.99	3,39,359.99	Project Manager	Jade
7	Michael Patterson	38,08,105.89	31,23,544.47	10,67,368.02	Marketing Assistant	Jade
8	Terry Harrison	38,03,156.43	32,10,118.00	1,20,880.88	Graphic Designer	Jade
9	Daniel Gomez	37,99,905.10	27,20,079.90	2,72,547.83	Accounting Assistant I	Jade
10	Daniel Gomez	31,31,695.33	33,63,785.33	18,13,386.60	Automation Specialist IV	Gold
		4,13,02,161.74	3,27,78,779.97	55,36,382.19		

Customers By Income





Financial Product Performance & Portfolio Details

[Homepage](#)[Customer Demographics](#)[Financial Analysis](#)[Risk & Compliance](#)

Distribution of Client Holdings

69,87,25,060.45

Total Savings Balance

96,32,78,847.38

Total Checking Balance

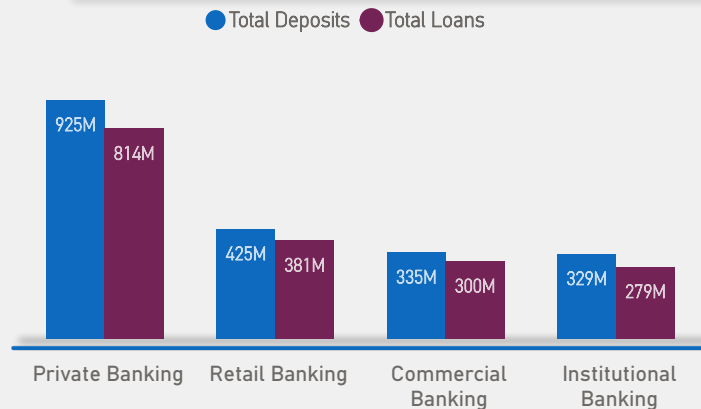
8,96,50,589.98

Total Foreign Currency Balance

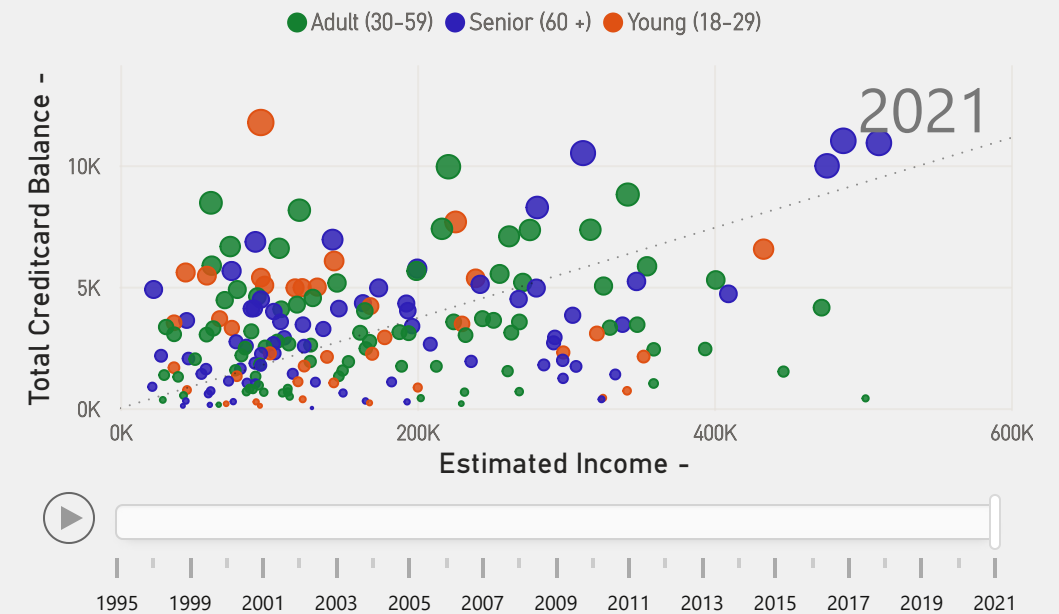
7,65,94,799.02

Total Superannuation Funds

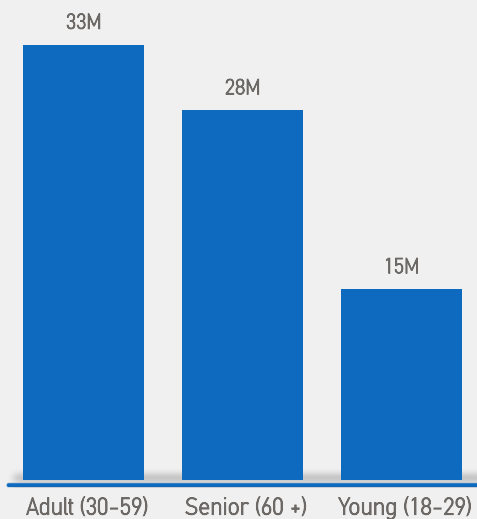
Client Deposits vs. Loans by Relationship Type



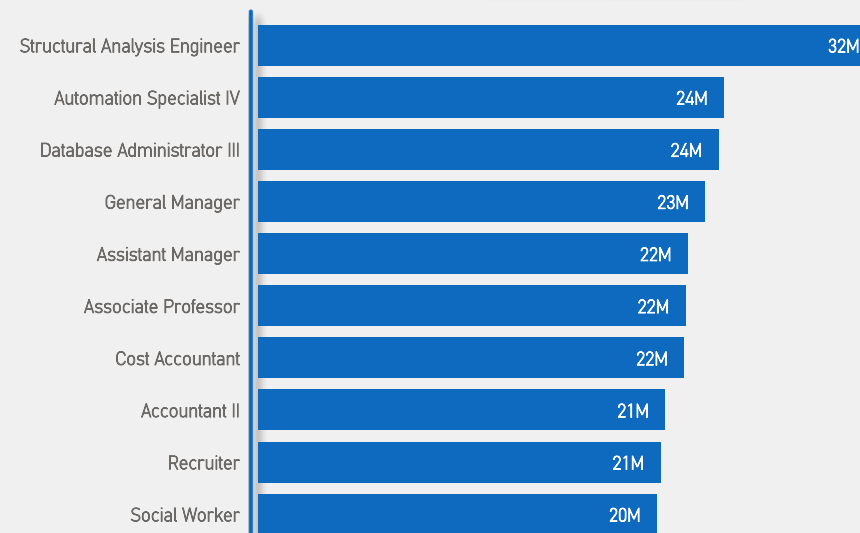
Client Debt-to-Income Analysis Over Time



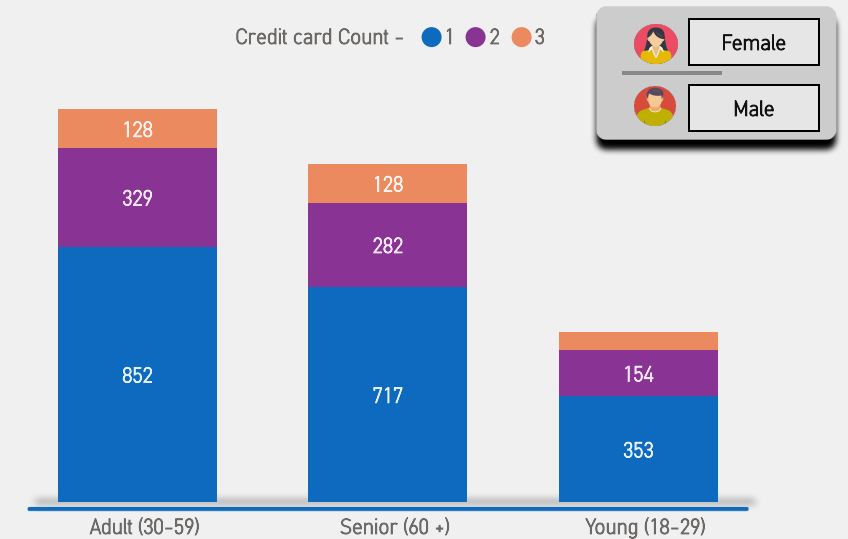
Total Superannuation Funds by Age Group



Top 10 Customers by Business Lending



Client Credit Card Holdings by Age Group and Gender



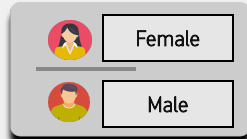
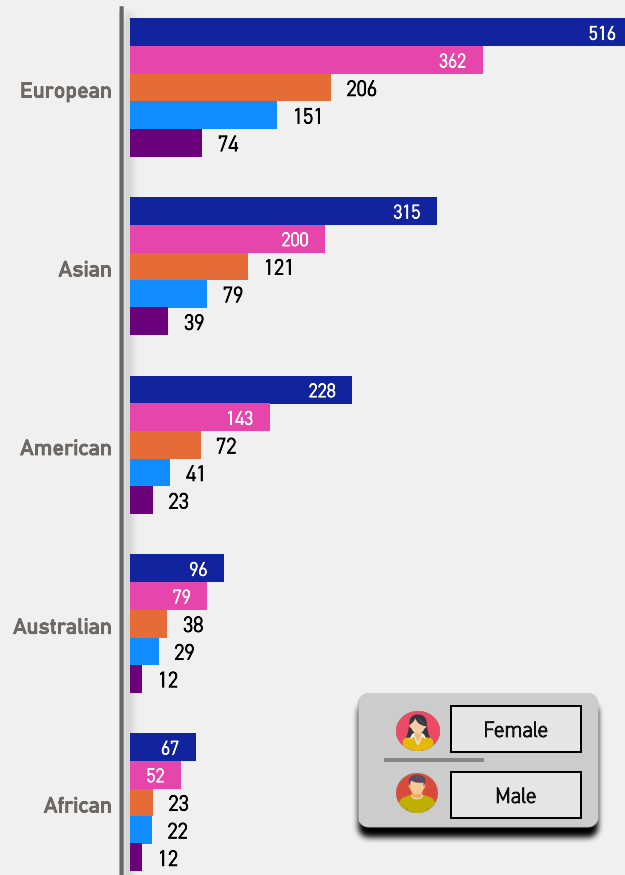


Risk & Compliance Overview

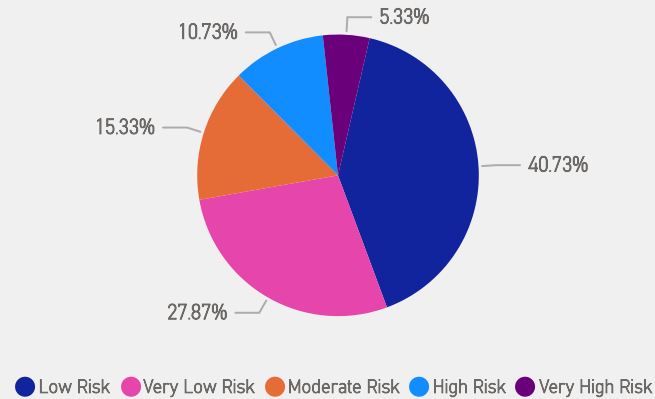
[Homepage](#)[Customer Demographics](#)[Financial Analysis](#)[Risk & Compliance](#)

Count of High-Risk Clients by Nationality

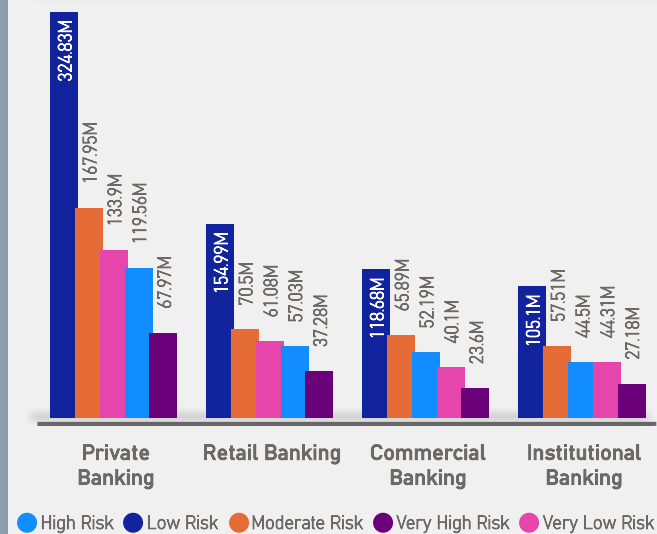
High Risk Low Risk Moderate Risk Very High Risk Very Low Risk



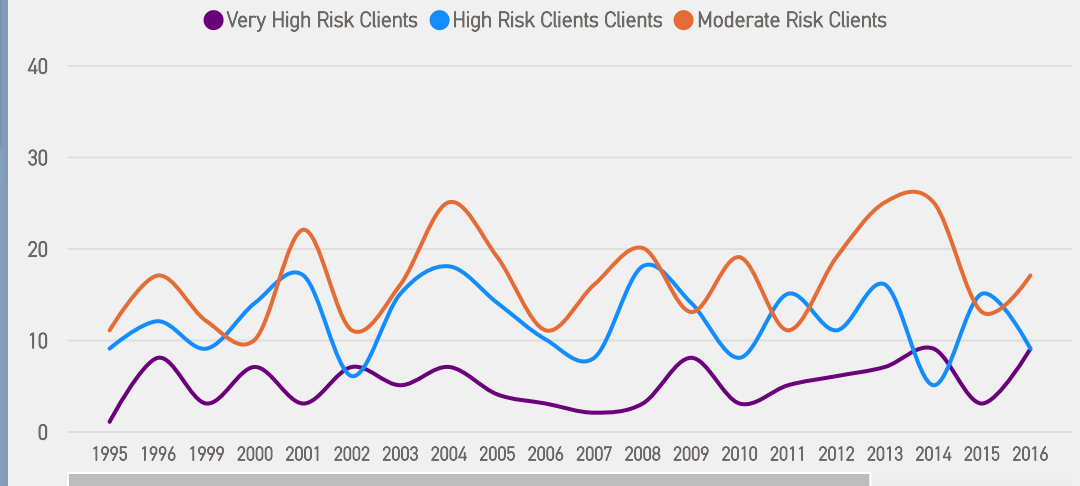
Client Distribution by Risk Weighting



Total Loans by Client Relationship and Risk Profile



Loan Portfolio Growth and Collateral Analysis Over Time



Number of High-Risk Clients by Year

