

# HR ANALYTICS DASHBOARD

Education All

Employee Count

1,470

Attrition count

237

Attrition Rate

16.12%

Active Employees

1,233

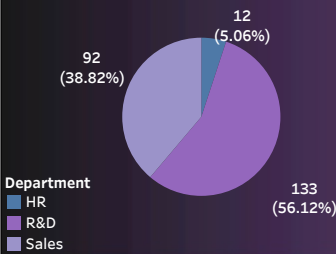
Avg. Age

37

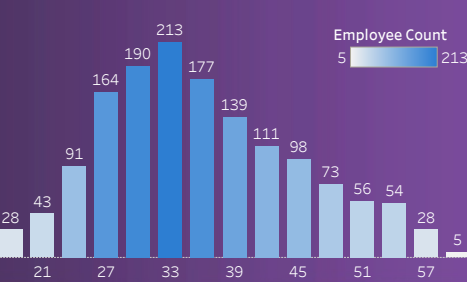
Attrition By Gender



Dept by Attrition



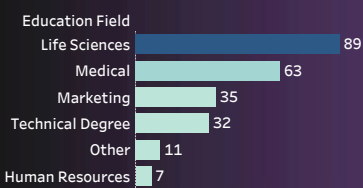
No Of Employee By Age Group



Job Satisfaction Rating

| Job Role           | 1   | 2   | 3   | 4   | Grand Total |
|--------------------|-----|-----|-----|-----|-------------|
| Healthcare Repre.. | 26  | 19  | 43  | 43  | 131         |
| Human Resources    | 10  | 16  | 13  | 13  | 52          |
| Laboratory Techn.. | 56  | 48  | 75  | 80  | 259         |
| Manager            | 21  | 21  | 27  | 33  | 102         |
| Manufacturing Di.. | 26  | 32  | 49  | 38  | 145         |
| Research Director  | 15  | 16  | 27  | 22  | 80          |
| Research Scientist | 54  | 53  | 90  | 95  | 292         |
| Sales Executive    | 69  | 54  | 91  | 112 | 326         |
| Sales Representa.. | 12  | 21  | 27  | 23  | 83          |
| Grand Total        | 289 | 280 | 442 | 459 | 1,470       |

Education Field Wise Attrition



Attrition Rate By Gender for Diffrent Age Group

