



[PIM-45] [Values separated by other characters than commas](#) Created: 26/Jun/22 Updated: 26/Jun/22

Status:	In Progress
Project:	PIM Module
Components:	None
Affects versions:	None
Fix versions:	None

Type:	Bug	Priority:	Low
Reporter:	Proiect TM Joo	Assignee:	Proiect TM Joo
Resolution:	Unresolved	Votes:	0
Labels:	None		
Remaining Estimate:	Not Specified		
Time Spent:	Not Specified		
Original estimate:	Not Specified		
Environment:	https://opensource-demo.orangehrmlive.com/		

Attachments:	 pim 21.1.jpg  pim 21.2.jpg		
Issue links:	Relates		
	relates to PIM-21	Verify that "Select options" field ac...	In Progress
	relates to PIM-2	Custom Fields in Configuration functi...	In Progress
Epic Link:	Configuration functionality of PIM Module		

Description

According to specifications, the "Select options" field should accepts the values separated only by commas, but it is accepted also separated by space.

Steps to reproduce :

1. Log into <https://opensource-demo.orangehrmlive.com/>
2. Go to 'PIM module' > 'Configuration' > 'Custom Fields' section
3. Click 'Add'
4. Fill in the Field Name and Screen
5. Select the Type : Drop down
6. Fill in the Selected Options by values separated by space
7. Click 'Save'

Expected result :

The custom field entry was not saved. An error message is showned for Selected Options incorrect data.



Actual result :

The user is allowed to save the entry, with the values separated by space instead of comma.

[PIM-46] [Show US Tax Exemptions menu was not added](#) Created: 26/Jun/22 Updated: 26/Jun/22

Status:	In Progress
Project:	PIM Module
Components:	None
Affects versions:	None
Fix versions:	None

Type:	Bug	Priority:	High
Reporter:	Proiect TM Joo	Assignee:	Proiect TM Joo
Resolution:	Unresolved	Votes:	0
Labels:	None		
Remaining Estimate:	Not Specified		
Time Spent:	Not Specified		
Original estimate:	Not Specified		
Environment:	https://opensource-demo.orangehrmlive.com/		

Attachments:	 pim 14.1.jpg  pim 14.2.jpg		
Issue links:	Relates		
	relates to PIM-14	Verify that all optional fields can b...	In Progress
	relates to PIM-1	Optional Fields in Configuration func...	In Progress
Epic Link:	Configuration functionality of PIM Module		

Description

The user should be able to add all optional fields to the “Personal Details” screen.

After the user select all the fields, the Show US Tax Exemptions menu is missing from “Personal Details” screen.

Steps to reproduce :

1. Log into <https://opensource-demo.orangehrmlive.com/>
2. Go to 'PIM module' > 'Configuration' > 'Optional Fields' section
3. Select all the fields (click on the checkbox beside the fields)
4. Click 'Save'
5. Go to 'My Info' > 'Personal Details'

Expected result :

The selected fields are added successfully to Personal Details in 'My Info'.


Actual result :

The Show US Tax Exemptions menu is missing from “Personal Details” screen.

[PIM-47] [Accepted as photograph another file extension than jpg, png, gif.](#) Created: 26/Jun/22 Updated: 26/Jun/22

Status:	In Progress
Project:	PIM Module
Components:	None
Affects versions:	None
Fix versions:	None

Type:	Bug	Priority:	Medium
Reporter:	Proiect TM Joo	Assignee:	Proiect TM Joo
Resolution:	Unresolved	Votes:	0
Labels:	None		
Remaining Estimate:	Not Specified		
Time Spent:	Not Specified		
Original estimate:	Not Specified		
Environment:	https://opensource-demo.orangehrmlive.com/		

Attachments:	 pim 33.jpg		
Issue links:	Relates		
	relates to	PIM-33 Verify that other type of file is acc...	In Progress
	relates to	PIM-8 Add Employee functionality	In Progress
Epic Link:	Add Employee functionality of PIM Module		

Description

The user should be allowed to select as photograph only files with extensions jpg, png, gif, but it can be selected also .xlsx file.

Steps to reproduce :

1. Log into <https://opensource-demo.orangehrmlive.com/>
2. Go to 'PIM module' > Add Employee' section
3. Click 'Choose File' at Photograph
4. Select a file with another extension than jpg, png, gif

Expected result :

The user is not able to select another type of file.

Actual result :

The user is able to browse and select also .xlsx files.

[PIM-48] Missing asterisk next to required field Created: 27/Jun/22 Updated: 27/Jun/22	
Status:	Selected for Development
Project:	PIM Module
Components:	None
Affects versions:	None
Fix versions:	None

Type:	Bug	Priority:	Low
Reporter:	Proiect TM Joo	Assignee:	Proiect TM Joo
Resolution:	Unresolved	Votes:	0
Labels:	None		
Remaining Estimate:	Not Specified		
Time Spent:	Not Specified		
Original estimate:	Not Specified		

Attachments:	 Bug 4.jpg
---------------------	---------------------------------------------------------------------------------------------

Description

The asterisk is missing next to the required field.

Steps to reproduce :

1. Log into <https://opensource-demo.orangehrmlive.com/>
2. Go to 'My Info' > 'Memberships' section
3. Click 'Add' under Attachments
4. Click 'Upload'
5. Missing asterisk beside required field 'Select File'

Expected result :

Next to the required field is displayed an asterisk.

Actual result :

None of fields are marked as required field.

[PIM-49] Missing asterisk next to required field Created: 27/Jun/22 Updated: 27/Jun/22	
Status:	Selected for Development
Project:	PIM Module
Components:	None
Affects versions:	None
Fix versions:	None

Type:	Bug	Priority:	Low
Reporter:	Proiect TM Joo	Assignee:	Proiect TM Joo
Resolution:	Unresolved	Votes:	0
Labels:	None		
Remaining Estimate:	Not Specified		
Time Spent:	Not Specified		
Original estimate:	Not Specified		

Attachments:	 Bug 5.jpg
---------------------	---------------------------------------------------------------------------------------------

Description

The asterisk is missing next to the required field.

Steps to reproduce :

1. Log into <https://opensource-demo.orangehrmlive.com/>
2. Go to 'My Info' > 'Emergency Contacts' section
3. Click 'Add' under Assigned Emergency Contact
4. Click 'Save'
5. Missing asterisk beside required field 'Home Telephone'

Expected result :

Next to the required fields are displayed an asterisk.

Actual result :

The 'Home Telephone' field is not marked as a required field.

[PIM-50] [Missing Add/Delete/Edit buttons](#) Created: 27/Jun/22 Updated: 27/Jun/22

Status:	Selected for Development
Project:	PIM Module
Components:	None
Affects versions:	None
Fix versions:	None

Type:	Bug	Priority:	High
Reporter:	Proiect TM Joo	Assignee:	Proiect TM Joo
Resolution:	Unresolved	Votes:	0
Labels:	None		
Remaining Estimate:	Not Specified		
Time Spent:	Not Specified		
Original estimate:	Not Specified		

Attachments:  Bug 6.1.jpg  Bug 6.2.jpg  Bug 6.jpg

Description

The user is not able to Add/Delete/Edit an entry, because the buttons are missing.

Steps to reproduce :

1. Log into <https://opensource-demo.orangehrmlive.com/>
2. Go to 'My Info' > 'Salary' section
3. Go to 'My Info' > 'Tax Exemptions' section
4. Go to 'My Info' > 'Report-To' section
5. Click 'Add' or 'Edit' or 'Delete'

Expected result :

The user is able to add/delete/edit an entry.

Actual result :

Add/Delete/Edit buttons are missing.

[PIM-51] [Missing specification for supported file type](#) Created: 27/Jun/22 Updated: 27/Jun/22

Status:	Selected for Development
Project:	PIM Module
Components:	None
Affects versions:	None
Fix versions:	None

Type:	Bug	Priority:	Low
Reporter:	Proiect TM Joo	Assignee:	Proiect TM Joo
Resolution:	Unresolved	Votes:	0
Labels:	None		
Remaining Estimate:	Not Specified		
Time Spent:	Not Specified		
Original estimate:	Not Specified		

Attachments:  Bug 7.jpg

Description

The user is not informed about the supported file's extension and maximum size.

Steps to reproduce :

1. Log into <https://opensource-demo.orangehrmlive.com/>
2. Go to 'Admin' > 'Corporate Branding' section
3. Go to 'Client Logo'
4. Go to 'Login Banner'

Expected result :

The specifications of supported file is displayed.


Actual result :

None of specifications are displayed.

[PIM-52] Inactive tab Created: 27/Jun/22 Updated: 27/Jun/22

Status:	Selected for Development
Project:	PIM Module
Components:	None
Affects versions:	None
Fix versions:	None

Type:	Bug	Priority:	Medium
Reporter:	Proiect TM Joo	Assignee:	Proiect TM Joo
Resolution:	Unresolved	Votes:	0
Labels:	None		
Remaining Estimate:	Not Specified		
Time Spent:	Not Specified		
Original estimate:	Not Specified		

Attachments:  Bug 8.jpg

Description

By clicking on the tab, the module is not opening.

Steps to reproduce :

1. Log into <https://opensource-demo.orangehrmlive.com/>
2. Go to 'Performance'
3. Click on the 'Performance' tab

Expected result :

The module is opened, after clicking on the tab.

Actual result :

The module is not opened, after clicking on the tab. The tab remains inactive.

Generated at Sun Jul 03 08:46:56 UTC 2022 by Proiect TM Joo using Jira 1001.0.0-SNAPSHOT#100201-sha1:f31cb1ece57ded667518202411351dbb8a4b288e.