

ORDERS REPORT

Region ▾

☒ Segment

☒ Home Office

☒ Corporate

☒ Consumer

☒ Category

☒ Technology

☒ Office Supplies

☒ Furniture


☒ Ship Mode


☒ Standard Class


☒ Second Class


☒ Same Day

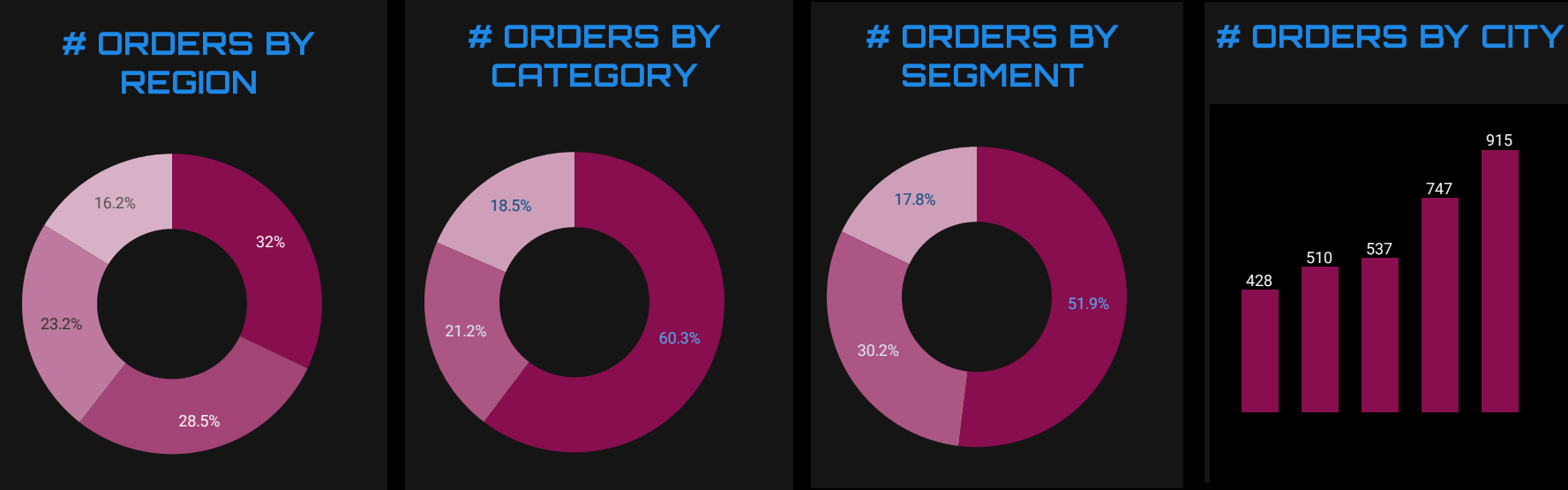
☒ First Class

# of Orders
9,994

# of Customers
793

# of States
49

# of Segments
3



Sub-Category		Order ID ▾
1.	Binders	1,316
2.	Paper	1,191
3.	Furnishings	877
4.	Phones	814
5.	Storage	777
6.	Art	731
7.	Accessories	718
8.	Chairs	576
9.	Appliances	451
10.	Labels	346
		1 - 17 / 17 < >

State		Profit ▾	Quantity
1.	California	76,381	7,667
2.	New York	74,039	4,224
3.	Washington	33,403	1,883
4.	Michigan	24,463	946
5.	Virginia	18,598	893
6.	Indiana	18,383	578
7.	Georgia	16,250	705
8.	Kentucky	11,200	523
9.	Minnesota	10,823	331
10.	Delaware	9,977	367
		1 - 49 / 49 < >	