



P552_Manufacturing Production Summary Dashboard

Production Summary

Rejection Analysis

Manufacture Qty



86.77M

Rejected Qty



524.73K

Processed Qty



86.24M

Produced Qty



124.70M

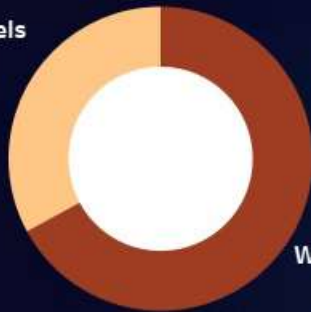
Wastage %



0.72%

Manufacture Qty by Department

Printed Labels
32.92%

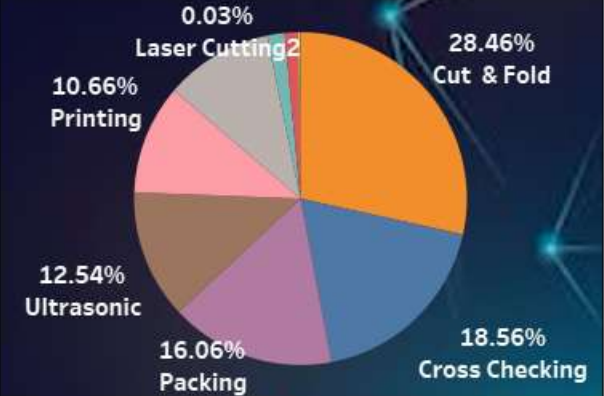


Woven Lables
67.08%

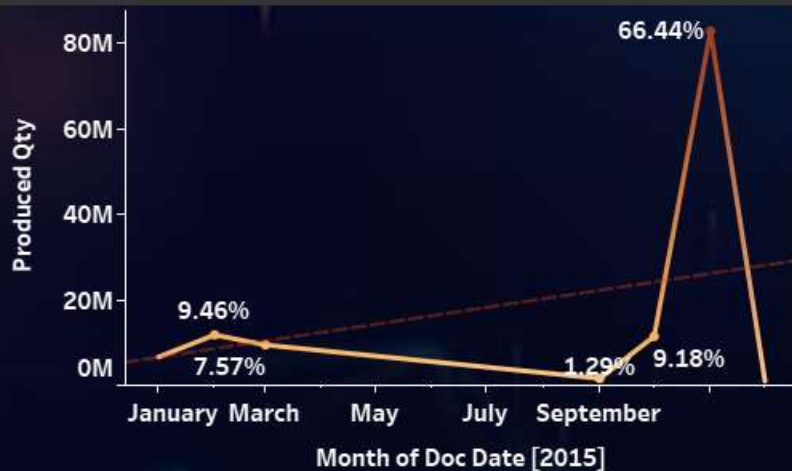
Manufacture Qty by Cust Name



Operation Wise Machine Cost



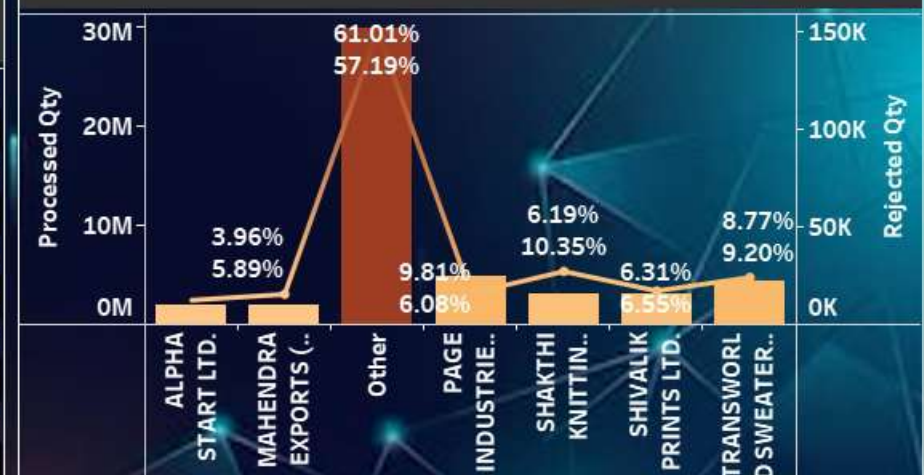
Produced Qty by Month



Operation wise
Produced Qty

Cut & Fold	23.64%
Printing	17.51%
Cross Check..	17.41%
Packing	15.68%
Weaving	11.73%
Ultrasonic	9.30%
Outsourcing	4.09%
Laser - Cutti..	0.51%
Embroidery	0.13%
Laser Cuttin..	0.00%

Manufacture vs Rejected Qty by Cust name





P552_Manufacturing Rejection Analysis

Production Summary

Rejection Analysis

Balance Qty



30.45M

Total Machine Cost



12.73M

Total Employee



117

Manufacture Qty



86.77M

Rejected Qty



524.73K

Delivery Period

- ☒ (All)
- ☐ Early
- ☐ Late
- ☐ On Time
- ☐ Under Production

Department Name

- ☒ (All)
- ☐ Printed Labels
- ☐ Woven Lables

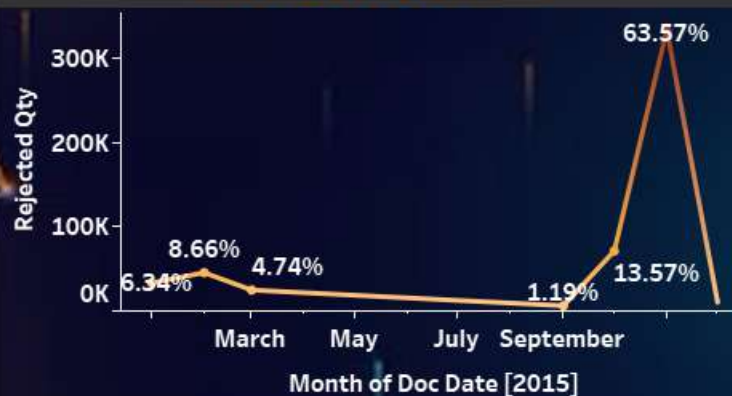
Operation Name

- ☒ (All)
- ☐ Cross Checking
- ☐ Cut & Fold
- ☐ Embroidery
- ☐ Laser - Cutting
- ☐ Laser Cutting2
- ☐ Outsourcing
- ☐ Packing
- ☐ Printing
- ☐ Ultrasonic
- ☐ Weaving

Month of Doc Date

January 2015 December 2015

Rejected Qty by Month




Machine wise Rejected Qty

CR001	23.70%
Pack001	21.24%
US001	18.92%
F3	15.13%
S3	8.12%
C007	3.49%
Outsourcing	2.71%
C031	2.40%
C020	2.28%
C028	2.02%

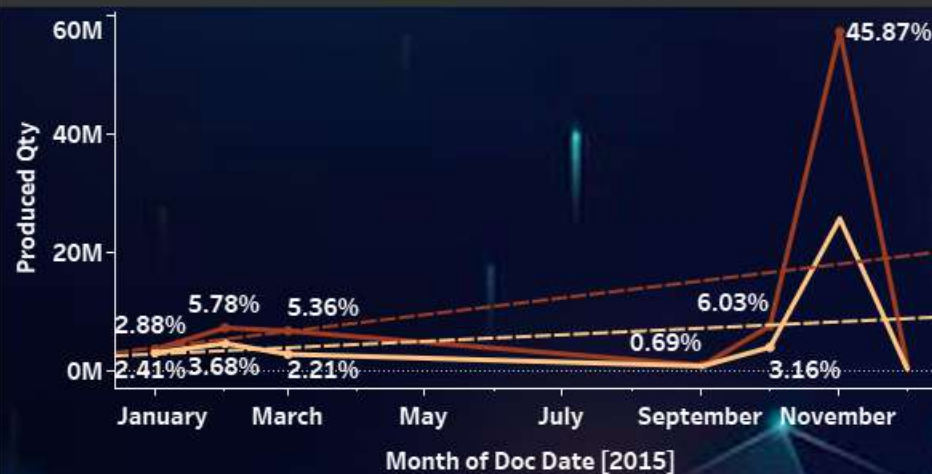
Manufacture vs Rejected Qty



Dept wise Manufacture vs Rejected Qty



Production Comparision Trend



Employee Wise Rejected Qty

SHRUTI SINGH	520,867
SATENDER	230
SANTOSH KUMAR	350
SANJAY KUMAR	205
RAM JI	500
RAJ KUMAR	250
JAY PARKASH	160
BITTU MISHRA	290
AVINASH	245
AMIT SAHU	160