

# Credit Card Transaction Report

Revenue

55M

Trans. Amount

45M

Total Interest

8M

Trans. Count

656K

F

M

Q4

Q3

Q2

Q1

Silver

Blue

Gold

Platinum

week\_start\_date

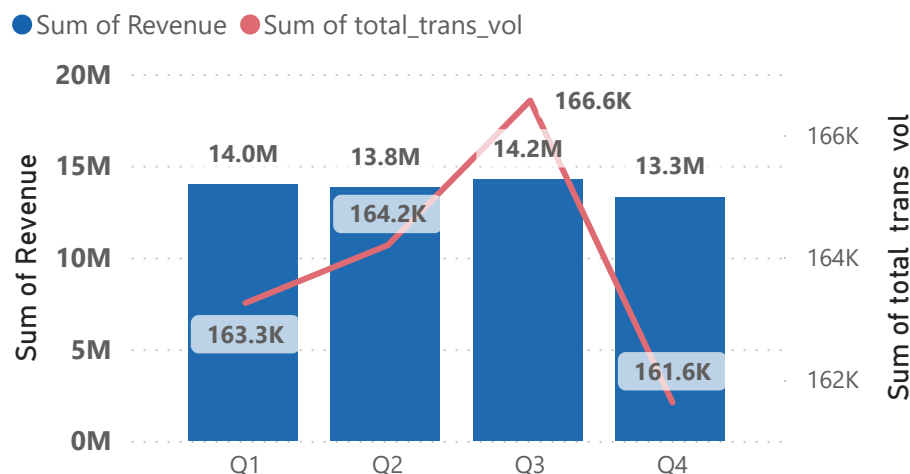
All

Low

Med

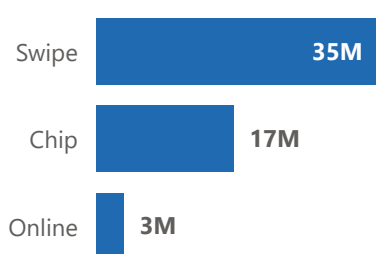
High

QTR Revenue and total trans count

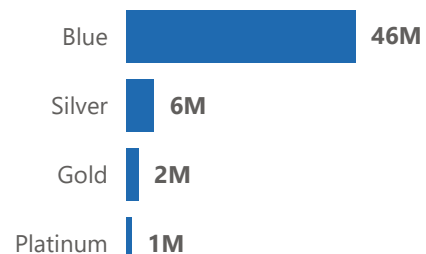


card_category	Sum of Revenue	Sum of total_trans_amt	Sum of interest_earned
Platinum	1135608	953314	161629
Gold	2454072	2024078	373784
Silver	5586332	4586746	812081
Blue	46152345	36957875	6508835
Total	55328358	44522013	7856330

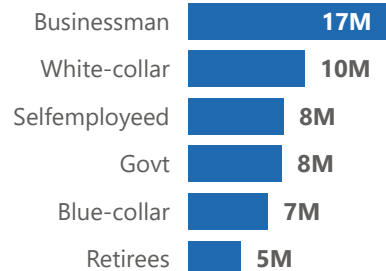
Revenue by Payment mode



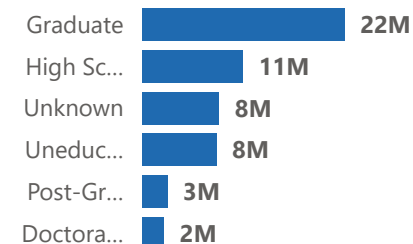
Revenue by Card Type



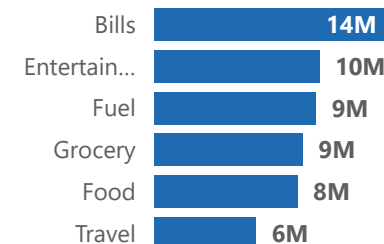
Revenue by Customer Job



Revenue by Education Level



Revenue by Expenditure type



# Credit Card Customer Report

Revenue

55M

Total Interest

8M

Income

575.9M

CSS

3.19

M

30M

F

25M

Q4

Q3

Q2

Q1

Silver

Blue

Gold

Platinum

Swipe

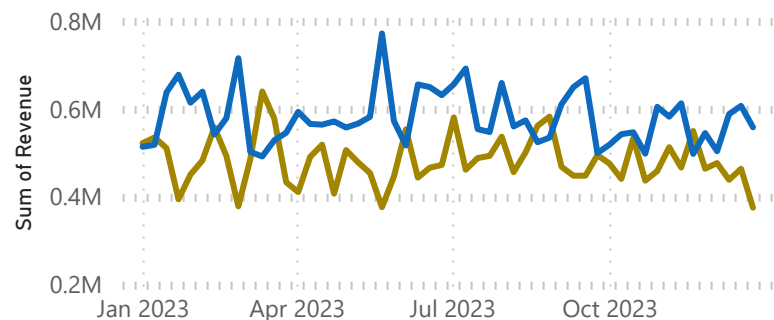
Online

Chip

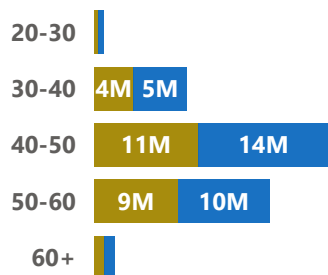
week\_start\_date

All

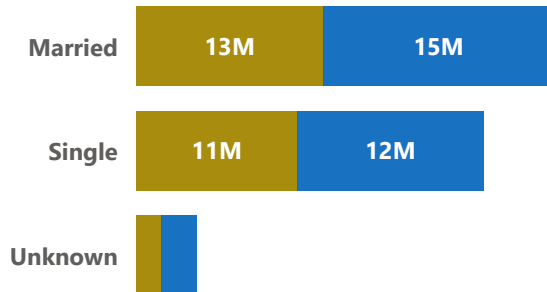
Sum of Revenue by Year, Month, Day and gender



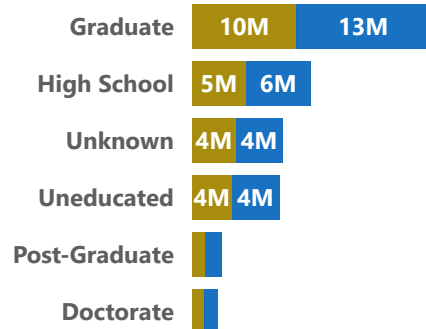
Revenue by Age Grp



Revenue by Martial Status



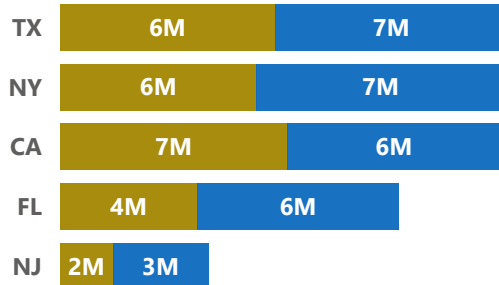
Revenue by Educt Level



customer_job	Sum of Revenue	Sum of interest_earned	Sum of income
--------------	----------------	------------------------	---------------

Retirees	4535184	630359	48675030
Blue-collar	6917226	965748	72262158
Govt	8111701	1160016	88773989
Selfemployeed	8261758	1119742	75313288
White-collar	10114656	1441074	103930055
Businessman	17387832	2539390	186959919
Total	55328358	7856330	575914439

Revenue by State



Revenue by Income Grp

