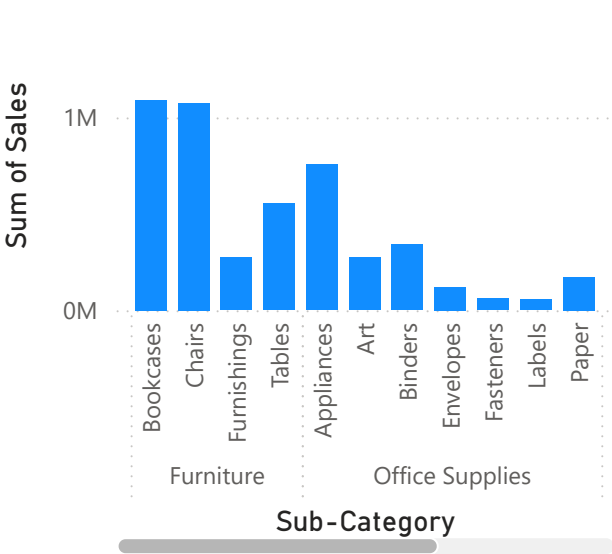
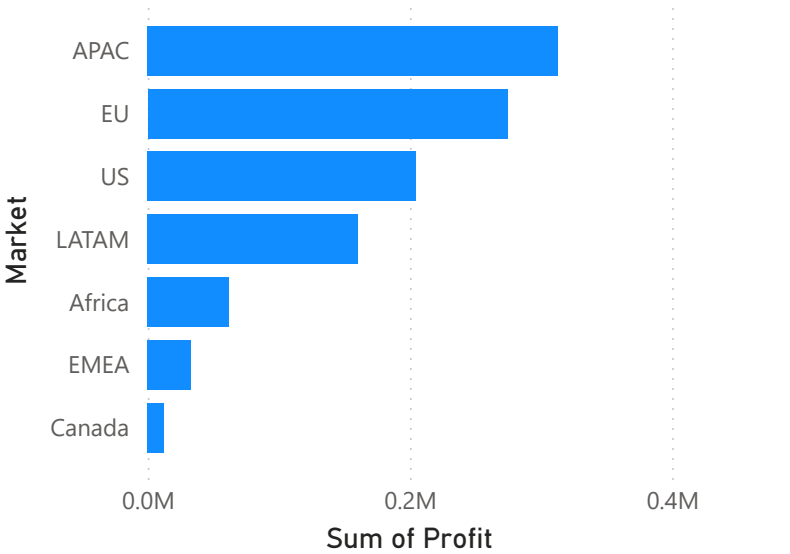


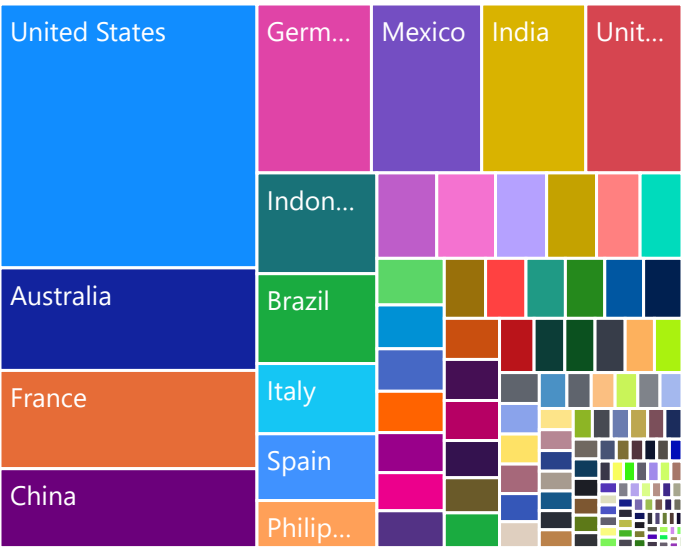
Sum of Sales by Category and Sub-Category



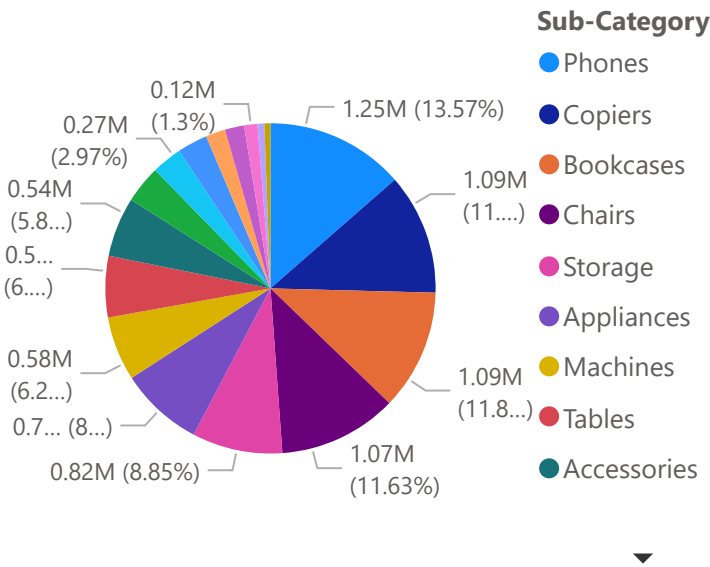
Sum of Profit by Market



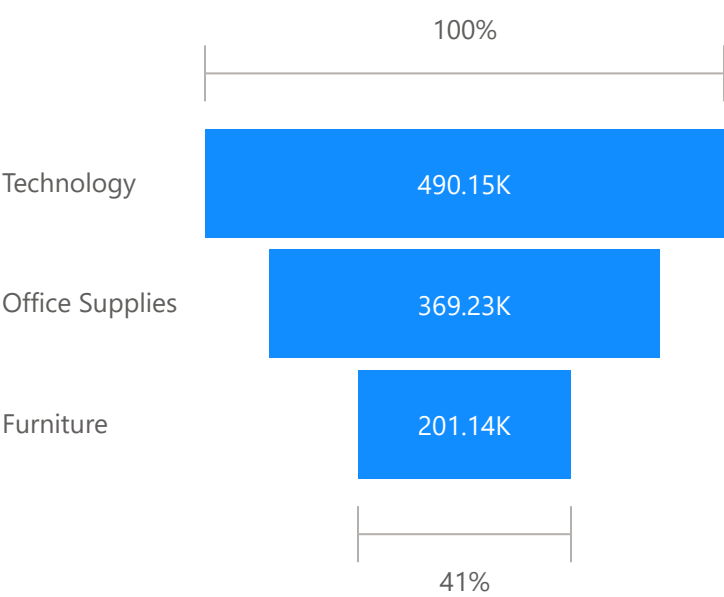
Sum of Sales by Country



Sum of Sales by Sub-Category



Sum of Profit by Category



Year, Quarter, Month, Day

- Select all
- 2011
- 2012
- 2013
- 2014

| Customer ID | Customer Name | Country | State | Region | City | Market |
|-------------|---------------|----------------|-----------------|----------------|--------------|--------|
| AA-10315 | Alex Avila | Australia | New South Wales | Oceania | Wollongong | APAC |
| AA-10315 | Alex Avila | Australia | New South Wales | Oceania | Wollongong | APAC |
| AA-10315 | Alex Avila | France | Ile-de-France | Central | Paris | EU |
| AA-10315 | Alex Avila | Germany | Berlin | Central | Berlin | EU |
| AA-10315 | Alex Avila | India | Tamil Nadu | Central Asia | Chennai | APAC |
| AA-10315 | Alex Avila | India | Uttar Pradesh | Central Asia | Agra | APAC |
| AA-10315 | Alex Avila | Mexico | Sinaloa | North | Culiacán | LATAM |
| AA-10315 | Alex Avila | Philippines | Western Visayas | Southeast Asia | Bacolod City | APAC |
| AA-10315 | Alex Avila | Philippines | Western Visayas | Southeast Asia | Bacolod City | APAC |
| AA-10315 | Alex Avila | United Kingdom | England | North | Garforth | EU |
| AA-10315 | Alex Avila | United Kingdom | England | North | Garforth | EU |
| AA-10315 | Alex Avila | United Kingdom | England | North | Garforth | EU |
| AA-10315 | Alex Avila | United Kingdom | England | North | Garforth | EU |
| AA-10315 | Alex Avila | United Kingdom | England | North | Garforth | EU |
| AA-10315 | Alex Avila | United Kingdom | England | North | Garforth | EU |
| AA-10315 | Alex Avila | United Kingdom | England | North | London | EU |

Total

| Country | Furniture | Office Supplies | Technology | Total |
|-------------|--------------|-----------------|--------------|--------------|
| Afghanistan | 4,881.60 | 1,929.03 | 4,061.46 | 10,872.09 |
| Albania | | 411.21 | 821.25 | 1,232.46 |
| Algeria | 3,338.88 | 7,408.26 | 7,515.66 | 18,262.80 |
| Angola | 5,030.25 | 5,832.00 | 5,101.86 | 15,964.11 |
| Argentina | 18,254.20 | 9,426.86 | 14,054.41 | 41,735.47 |
| Armenia | | 20.49 | | 20.49 |
| Australia | 2,06,997.61 | 1,58,342.05 | 2,18,365.29 | 5,83,704.95 |
| Austria | 12,430.53 | 22,936.77 | 17,332.26 | 52,709.56 |
| Azerbaijan | 2,199.87 | 971.28 | 1,177.80 | 4,348.95 |
| Bahrain | | 44.16 | 625.02 | 669.18 |
| Bangladesh | 22,416.96 | 5,282.10 | 14,568.54 | 42,267.60 |
| Barbados | 2,709.02 | 709.42 | 501.36 | 3,919.80 |
| Belarus | 3,002.58 | 2,404.59 | 4,356.09 | 9,763.26 |
| Belgium | 6,617.19 | 10,945.17 | 7,497.09 | 25,059.45 |
| Total | 24,95,779.24 | 23,16,369.15 | 28,93,463.93 | 77,05,612.32 |

Year, Quarter, Month, Day

- ☒ Select all
- ✓

☐ 2011
- ✓

☐ 2012
- ✓

☒ 2013
- ✓

☒ 2014