



SALES DASHBORD

Customer State

DF

Product Name

All

Review Score

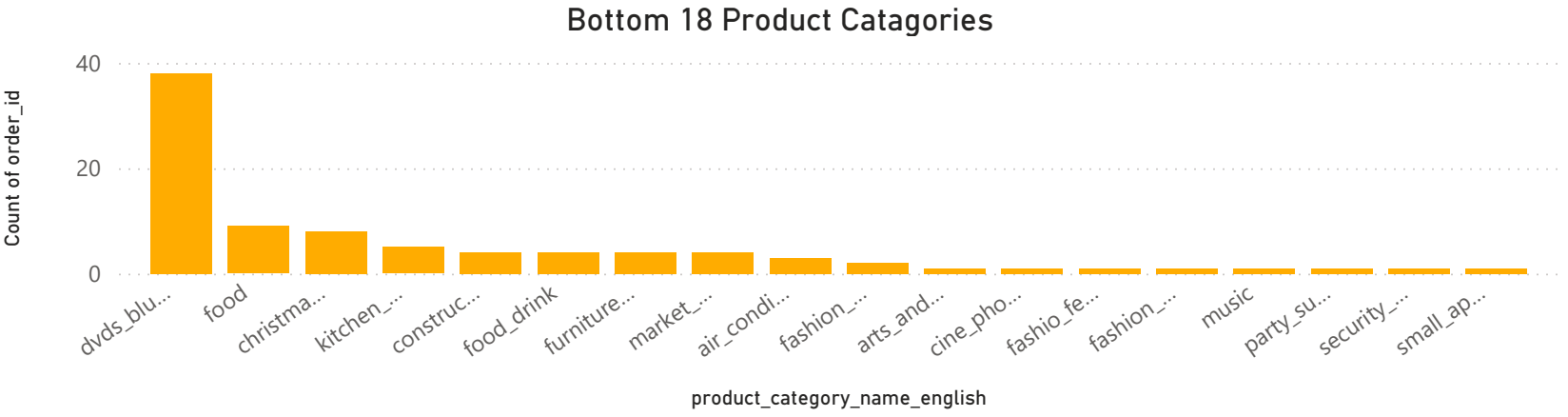
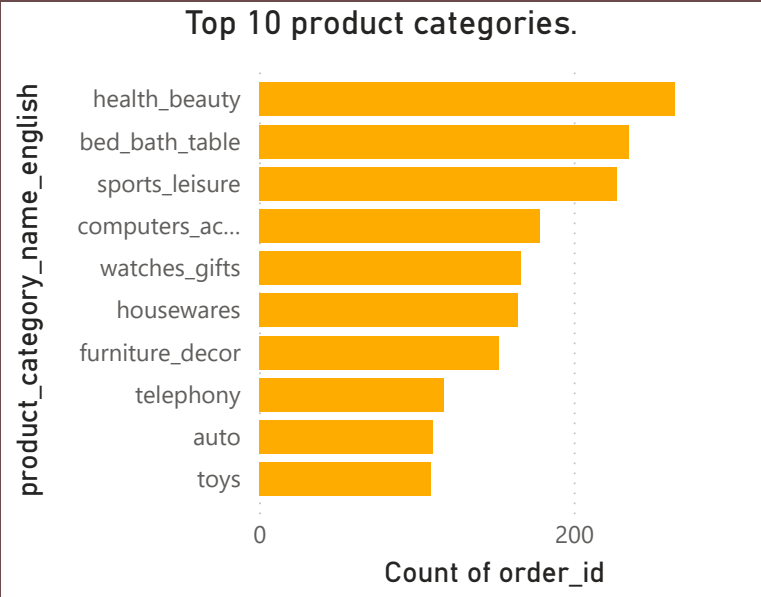
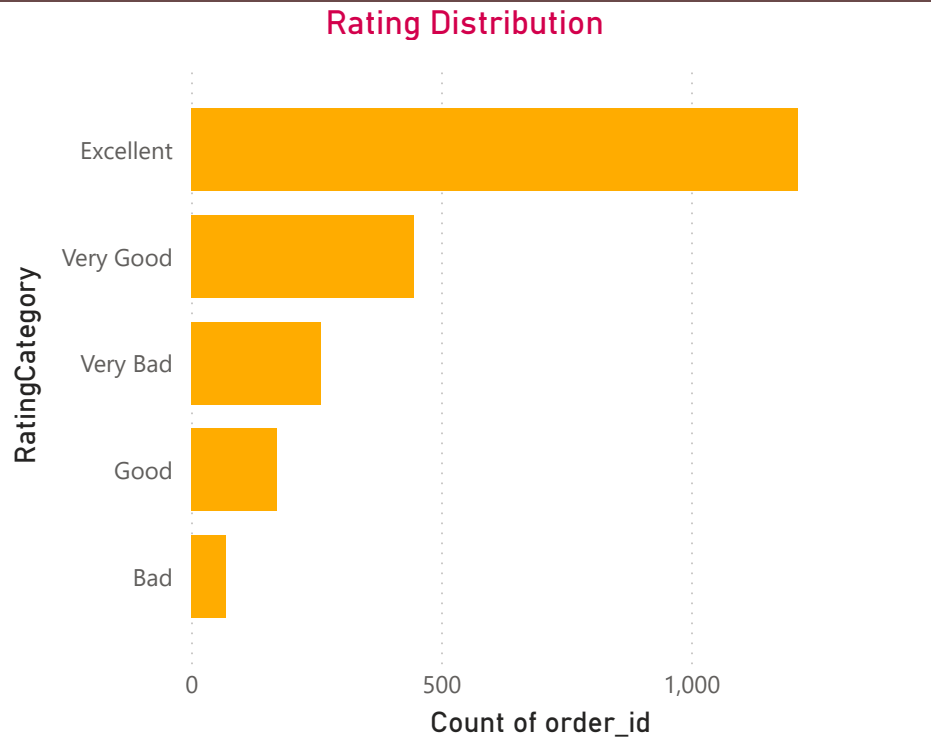
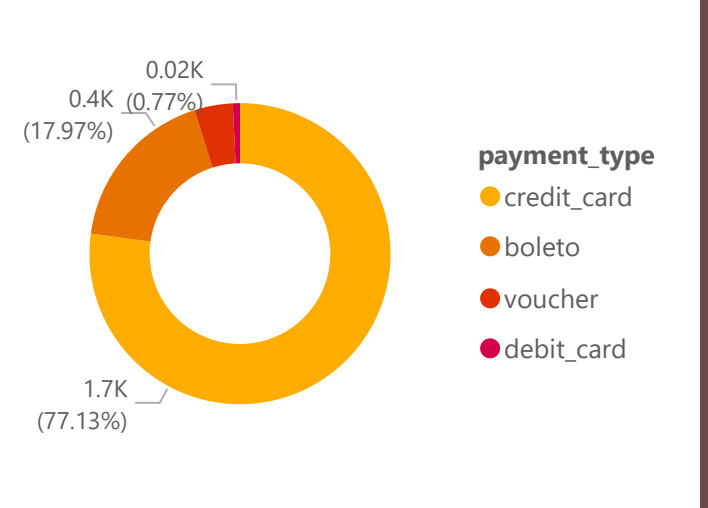
All

Total Sales
335.8K

Total Orders
2140

Avg. Rating
4.06

Most commonly used payment methods



sellers categorized by city, excluding cities starting with the letters S and B

seller_city	seller_id
4482255	ceb7b4fb9401cd378de7886317ad1
abadia de goias	c8143b3069f6746a77421b5ce30a45
afonso claudio	2f4b9d112bfa44a214bc6cef085d17
aguas claras df	3a52d63a8f9daf5a28f3626d7eb9bd
alambari	717b78b0950b51ed00b1471d858b0
alfenas	05d2173d43ea568aa0540eba70d2c
alfenas	0aa124728afc1131dff5655f4c6f487l
almirante tamandare	c200c73f9d7e5a08ca439d6a0803da
alvares machado	f35becee938e982bd615edf8ef12bc
alvorada	651fa66032c9520ae5587f69190801



State-wise Sales (With Drill through)



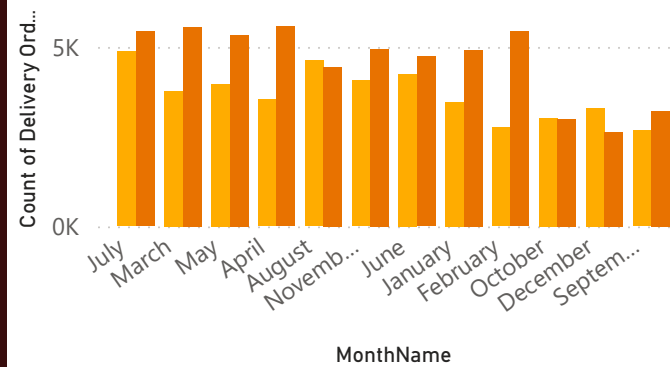
product_category_name	Median of Profit Margin
utilidades_domesticas	43.85
telefonos_fixa	58.12
telefonos	62.62
tablets_impressao_imagem	28.49
sinalizacao_e_seguranca	65.98
seguros_e_servicos	25.71
relogios_presentes	19.93
portateis_casa_forno_e_cafe	14.83
pet_shop	37.06
perfumaria	27.41
pcs	6.47
papelaria	36.78
musica	45.12
moveis_sala	45.94
moveis_quarto	28.46
moveis_escritorio	32.74
moveis_decoracao	46.79
moveis_cozinha_area_de_servico_jantar_e_jardim	37.80
moveis_colchao_e_estofado	56.21
market_place	40.84
Total	37.21



SHOPNEST

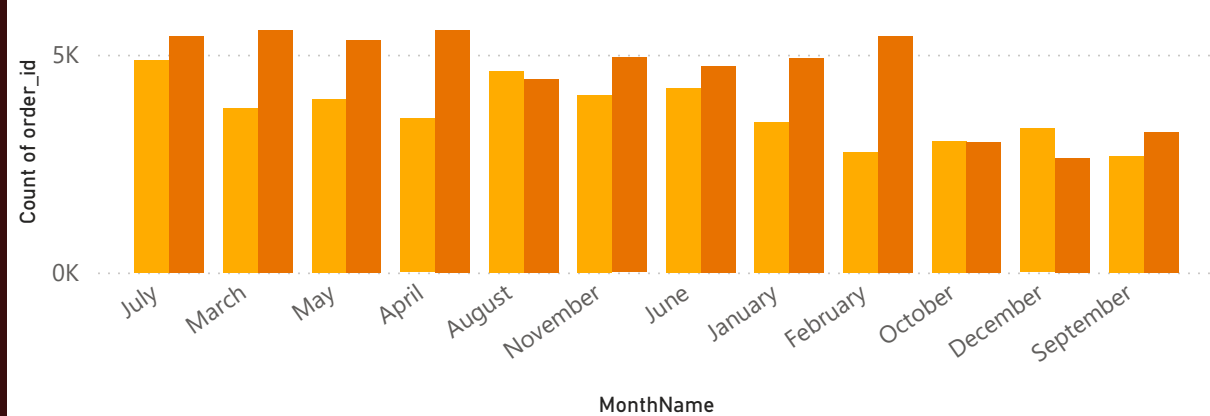
Monthly on time and late deliveries

Delivery Or... Delayed delivery Delivery in time



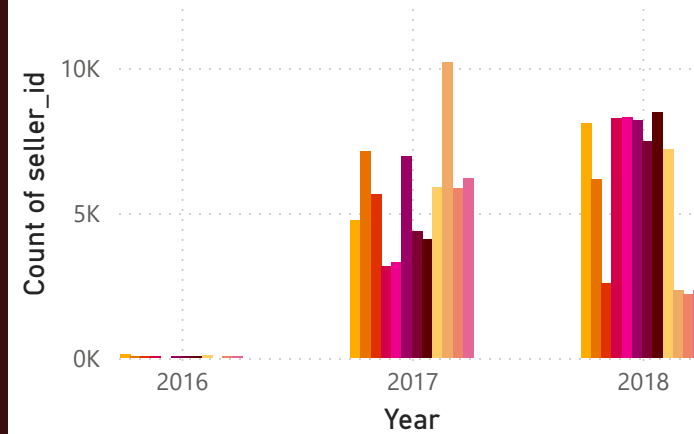
Monthly comparison between Delivery status

Delivery Order Status Delayed delivery Delivery in time



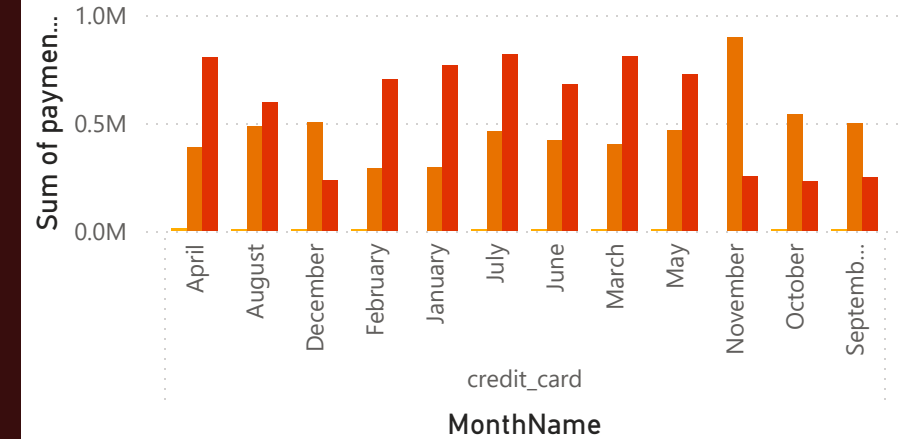
Total number of the active sellers by Yearly & Monthly

MonthName April August December



Monthly Payments made by the customers using credit card

Year 2016 2017 2018



Monthly comparison between Delivery status

Delivery Order Status Delayed delivery Delivery in time

