

FINANCIAL DATA ANALYTICS DASHBOARD

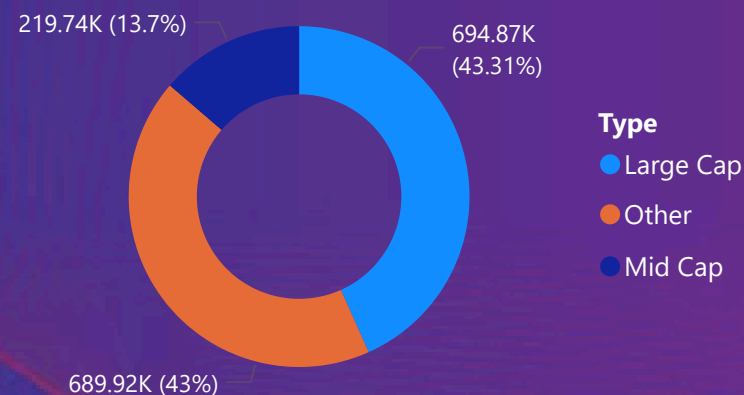
1.60M

Sum of Sales Qtr - Crore

11.44M

Sum of Mar Cap - Crore

Sum of Sales Qtr - Crore by Type

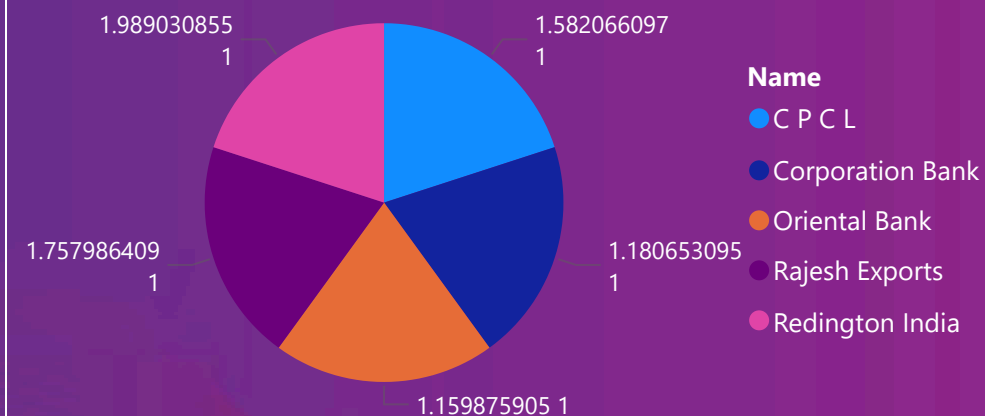


Large Cap

Mid Cap

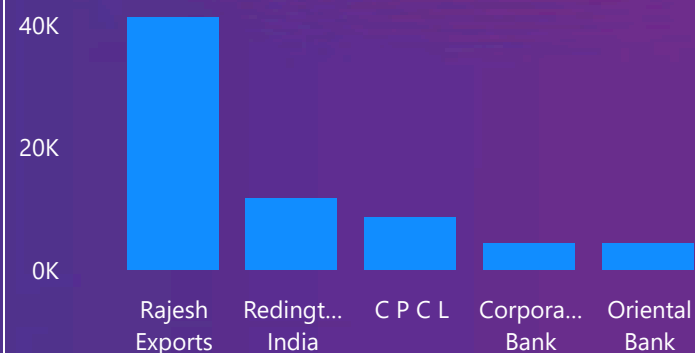
Other

Count of Revenue Per Cap by Name and Revenue Per Cap



Name	Large Cap	Other	Total
B P C L		60,616.36	60,616.36
H P C L		57,474.25	57,474.25
I O C L	1,10,666.93		1,10,666.93
Rajesh Exports		41,304.84	41,304.84
Reliance Inds.	99,810.00		99,810.00
St Bk of India	57,014.08		57,014.08
Tata Motors	74,156.07		74,156.07
Total	3,41,647.08	1,59,395.45	5,01,042.53

Sum of Sales Qtr - Crore by Name



Sum of Sales Qtr - Crore by Type

