

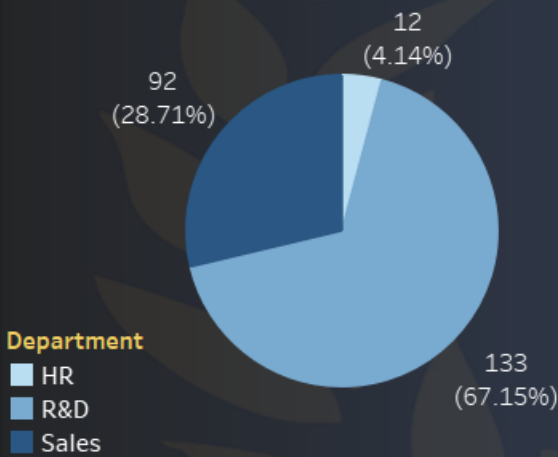
HR ANALYTICS DASHBOARD

Education
(All)

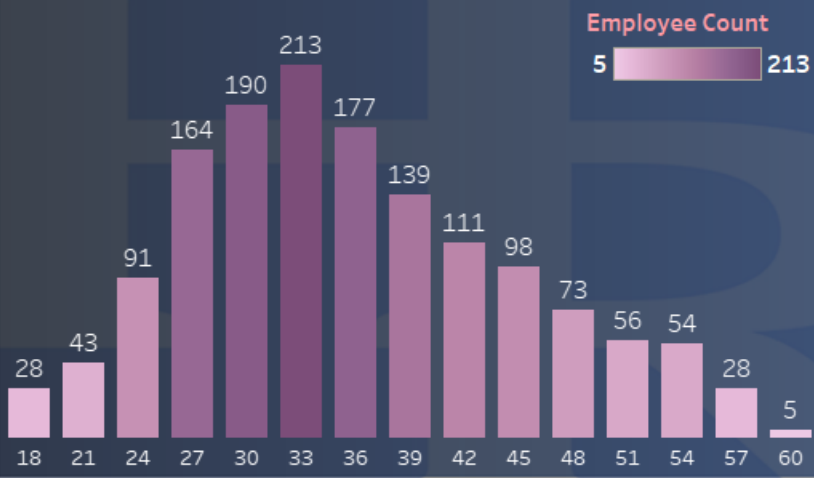
Employee Count	Attritin	Active employees	Attrition rate	Avg. Age
1,470	237	1,233	16.12%	37

Attrition by gender	
Female	87
Male	150

Department wise attrition



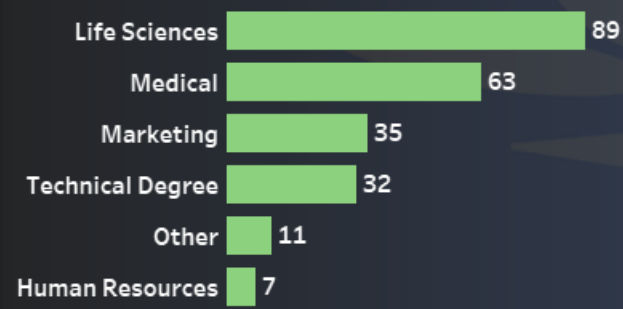
No. of Employee by Age group



Job Satisfaction Rating

Job Role	1	2	3	4	Grand ..
Healthcare Represe..	26	19	43	43	131
Human Resources	10	16	13	13	52
Laboratory Technici..	56	48	75	80	259
Manager	21	21	27	33	102
Manufacturing Direc..	26	32	49	38	145
Research Director	15	16	27	22	80
Research Scientist	54	53	90	95	292
Sales Executive	69	54	91	112	326
Sales Representative	12	21	27	23	83
Grand Total	289	280	442	459	1,470

Education Wise Attrition



Attrition Rate By Gender for different Age Group

