



Total Revenue

\$2,05,350

Average Order Value

\$38.24

Total Pizzas Sold

12454

Total Orders

5370

Avg Pizzas per Order

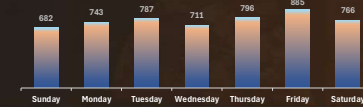
2.3

#### Busiest Days and Times

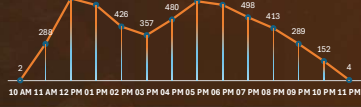
Orders are highest on Fri and Sat

There are maximum orders from 12-01 pm and post

#### Daily Trend for Total order



#### Hourly Trend for Total order

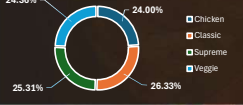


#### Sales by Category & Site

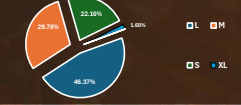
Classic Category contributes to maximum sales and orders.

Large size pizza contributes to maximum sales.

#### % of sales by Pizza Category



#### % of Sales by Pizza Size



#### Daily Trend for Total order



#### Best & Worst Seller

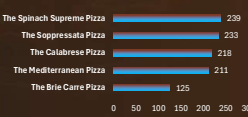
Classic Dealer & Chicken pizzas are the best seller and revenue generator.

The Brie Carre is the worst pizza both in orders and revenue.

#### Top 5 Best Seller by Total Pizza Sold



#### Top 5 Worst Seller by Total Pizza



#### order\_date

