



Customer Financial Insights Dashboard!!!

Unlock key financial metrics, customer behavior trends and lending data.

Time Period

All

Account Type

All

Customer Segment

All

Total Client



2913

Total Loan



1.77bn

Total Deposit



2.01bn

Checking Accounts



963.28M

Savings Accounts



698.73M

Business Lending



2.60bn

Total Estimated Income



513.92M

Avg. Credit Card

Utilization



6.51M

Loan &
Credit Analysis



Deposit Analysis



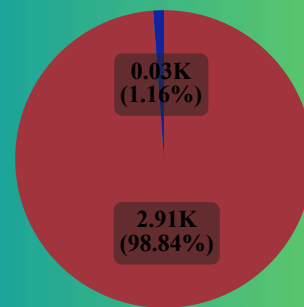
Customer Segmentation
& Risk



Summary



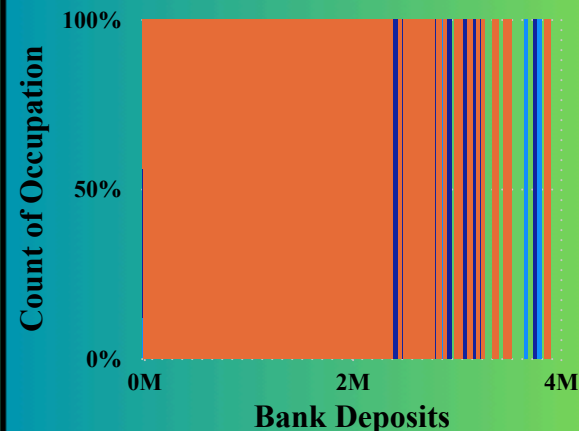
Account Type Distribution



Account... ● Multi-Account ● Foreign Currency

Bank Deposit By Occupation

Custo... ● High Valu... ● Mid Value ● Others



Correlation Matrix

Feature A	Bank Depo
Bank Deposits	
Bank Loans	
Checking Accounts	
Credit Card Balance	
Estimated Income	
Foreign Currency Account	
Saving Accounts	
Superannuation Savings	
Total	

Banking Relationship

Comercial

Institutional

Private Bank

Retail

Gender

Female

Male

All



Institutional Advisor

Total Loan

3000



Bank Loan

5.32T



Business lending

7.80T




CC Balance

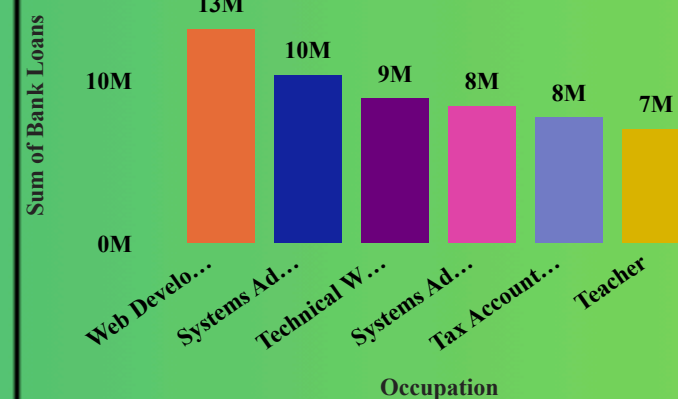
28.59...



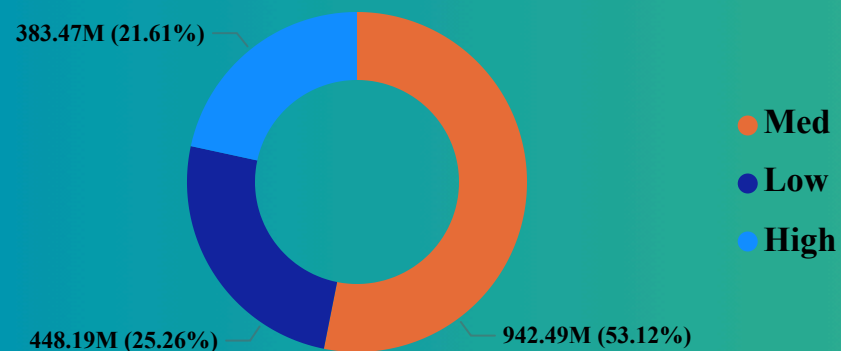
Bank Loan By BR



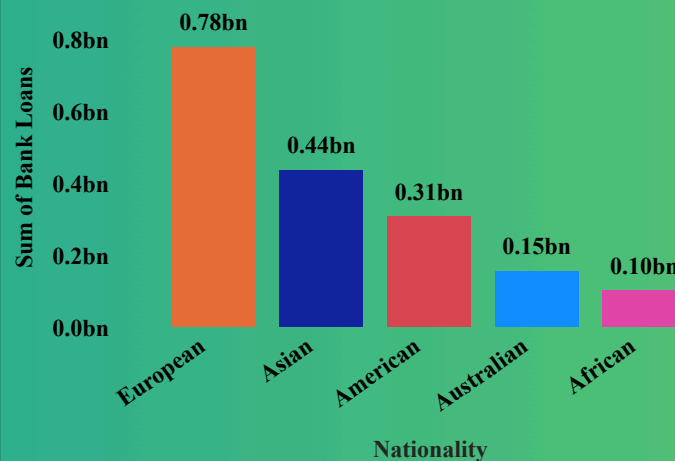
Loan Distribution by Occupation



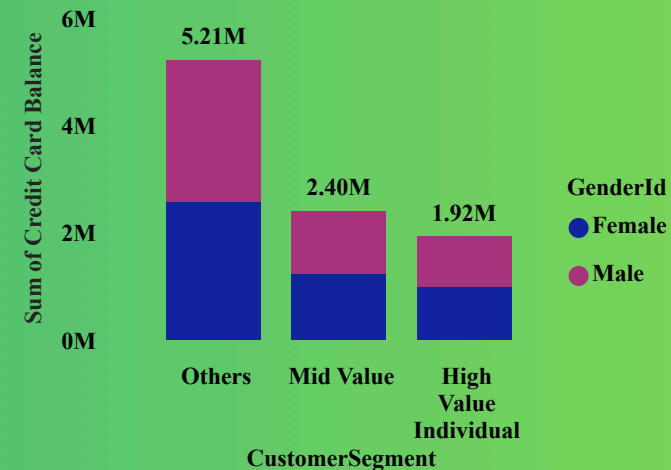
Bank Loan By Income Band



Bank Loan By Nationality



Credit Card Balance by Customer Segment



Account Type

Foreign Currency

Multi-Account

Loyalty Classification

Gold

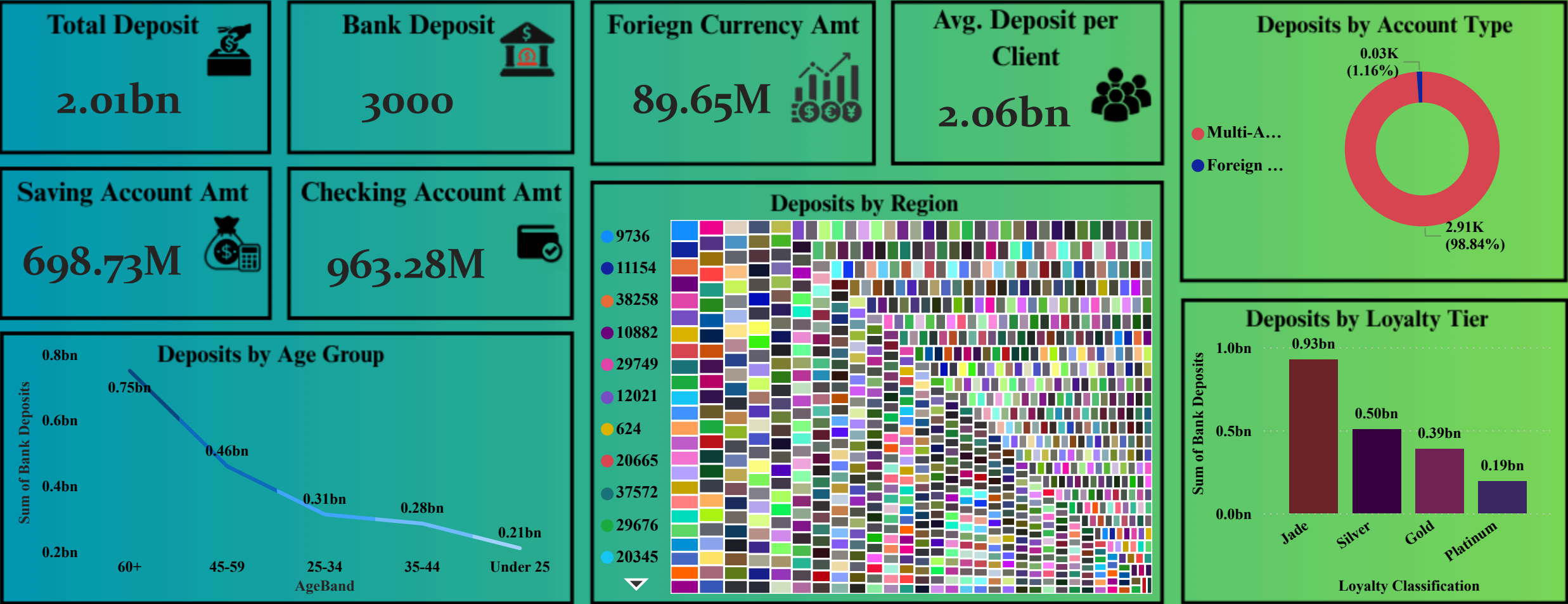
Jade

Platinum

Silver

Age Band

All

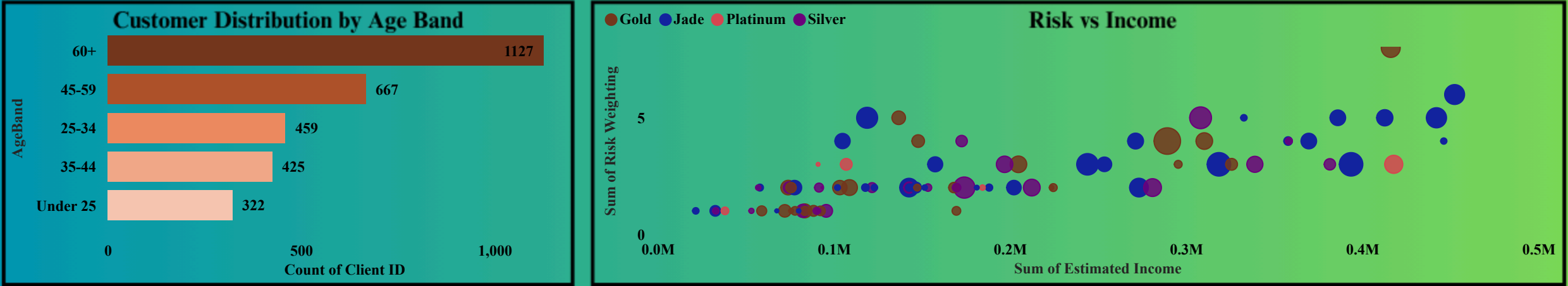
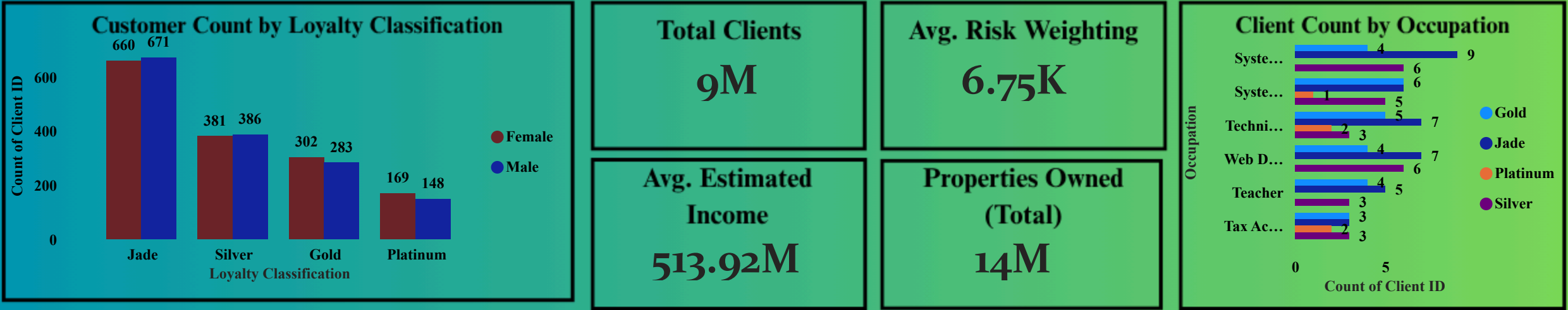


Loyalty Classification

Occupation

Age Band

Properties Owned



Total Client

9M



Total Bank Deposit

6.04T



Total Properties Owned

14M



Avg Credit Utilization

6.51M



Total Bank Loan

5.32T



Avg Customer Age

153.12K



Total Business Lending

7.80T

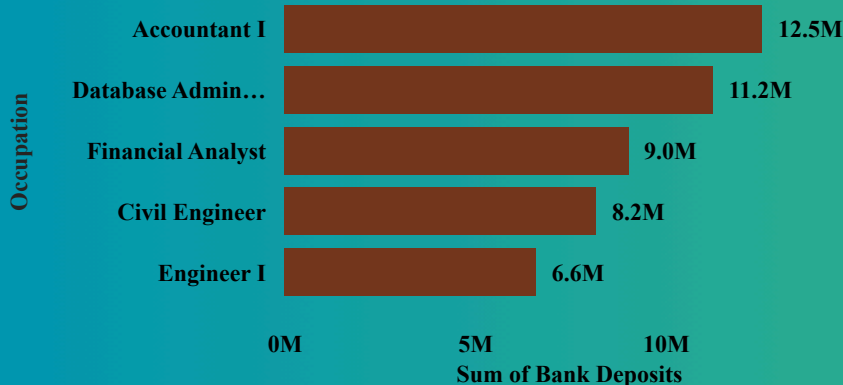


High net-worth business clients contribute over 40% of total deposits. Risk profile skewed higher in students. Opportunity in cross-selling credit products to clients with low utilization and high savings

All

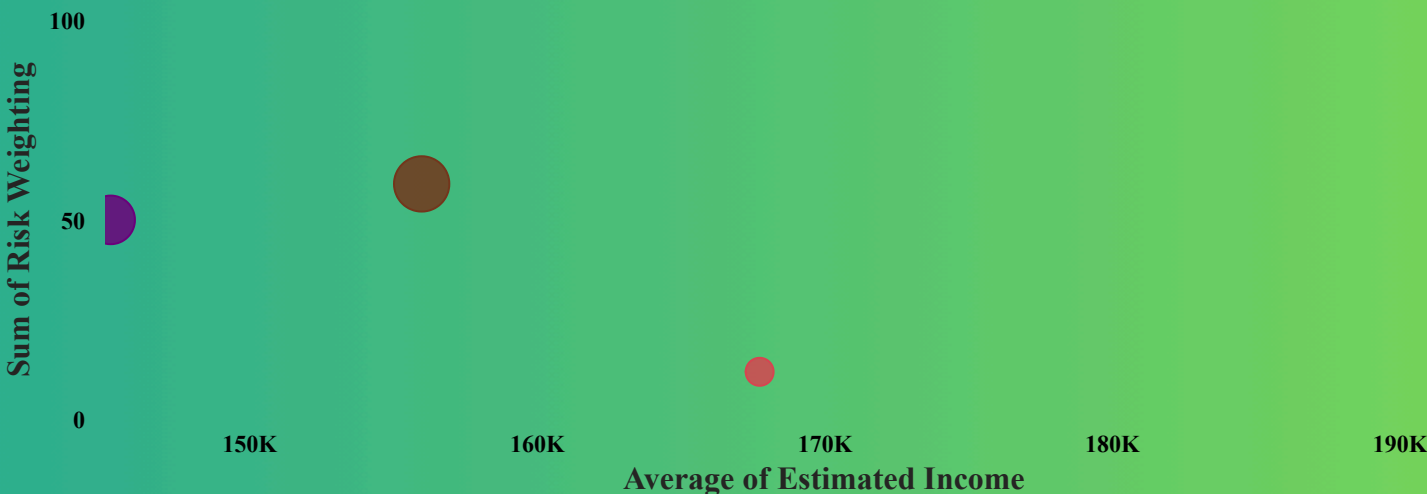
All

Top 5 Occupations by Deposits



Risk vs. Income

Gold Jade Platinum Silver



Avg Credit Utilization (%) Loan-to-Deposit Ratio



Segment Performance Table

CustomerSegment	Average of Bank Deposits	Average of Estimated Income	Sum of AvgRiskWeighting	Sum of TotalClients
Others	6,80,250.30	1,70,753.39	3,706.90	4845120
Mid Value	6,58,361.29	1,75,105.56	1,725.24	2254980
High Value Individual	6,64,384.58	1,67,876.15	1,315.86	1719900
Total	6,71,560.19	1,71,305.03	6,748.00	8820000