



Pizza Shop

Menu



Home



Best Sellers



Less Selling

Dashboard

Total Revenue

\$817,860



Total Orders

21350



Total Pizzas Sold

49574



Average Order Value

\$38.307

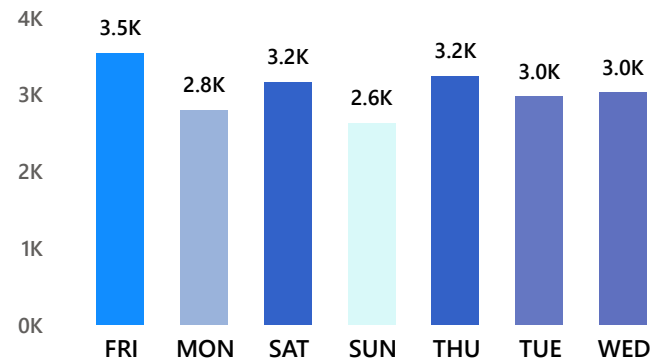


Avg Pizzas Per Order

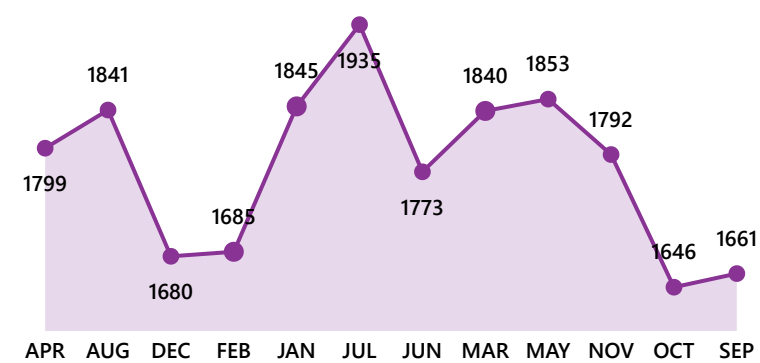
2.32



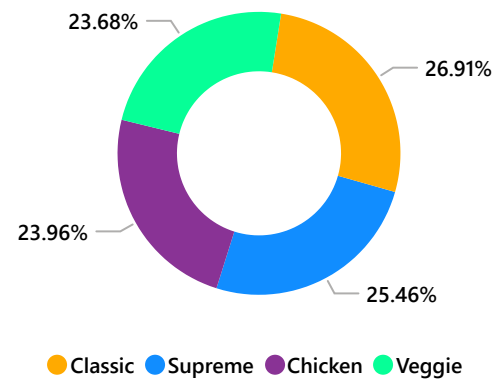
Daily Trend for Total Orders



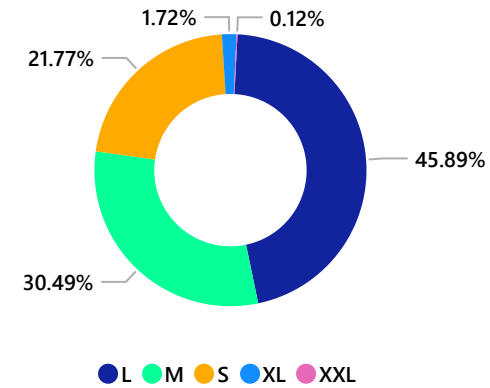
Monthly Trend for Total Orders



Percentage of Sale By Pizza Category



Percentage of Sales By Pizza Size



Search By Order Date

1/1/2015



12/31/2015



Chicken

Classic

Supreme

Veggie

Pizza Size's

L

M

S

XL

Total Pizzas Sold by Category

Classic

14888

Supreme

11987

Veggie

11649

Chicken

11050





Pizza Shop

Menu



Home



Best Sellers



Less Selling

Dashboard

Total Revenue

\$817,860



Total Orders

21350



Total Pizzas Sold

49574



Average Order Value

\$38.307



Avg Pizzas Per Order

2.32



Top 5 Pizzas By Revenue

| | |
|---------------------------|-------|
| The Thai Chicken Pizza | \$43K |
| The Barbecue Chicken... | \$43K |
| The California Chicken... | \$41K |
| The Classic Deluxe Pizza | \$38K |
| The Spicy Italian Pizza | \$35K |

Top 5 Pizzas Sold By Quantity

| | |
|--------------------------|------|
| The Classic Deluxe Pizza | 2.5K |
| The Barbecue Chicken... | 2.4K |
| The Hawaiian Pizza | 2.4K |
| The Pepperoni Pizza | 2.4K |
| The Thai Chicken Pizza | 2.4K |

Top 5 Pizzas Sold By Orders

| | |
|--------------------------|------|
| The Classic Deluxe Pizza | 2.3K |
| The Hawaiian Pizza | 2.3K |
| The Pepperoni Pizza | 2.3K |
| The Barbecue Chicken... | 2.3K |
| The Thai Chicken Pizza | 2.2K |

Top 5 Pizza Average Order Value

| | |
|-------------------------|----------|
| The Brie Carre Pizza | \$24.143 |
| The Greek Pizza | \$20.907 |
| The Thai Chicken Pizza | \$19.521 |
| The Five Cheese Pizza | \$19.181 |
| The Spicy Italian Pizza | \$19.117 |

Less Sellers



Search By Order Date

1/1/2015



12/31/2015



Pizza Categories

Chicken

Classic

Supreme

Veggie

Pizza Size's

L

M

S

XL



Pizza Shop

Menu



Home



Best Sellers



Less Selling

Dashboard

Total Revenue

\$817,860



Total Orders

21350



Total Pizzas Sold

49574



Average Order Value

\$38.307



Avg Pizzas Per Order

2.32



Top 5 Pizzas By Revenue

| | |
|--------------------------|-------|
| The Spinach Pesto Pizza | \$16K |
| The Mediterranean Piz... | \$15K |
| The Spinach Supreme ... | \$15K |
| The Green Garden Pizza | \$14K |
| The Brie Carre Pizza | \$12K |

Top 5 Pizzas Sold By Quantity

| | |
|--------------------------|-----|
| The Soppressata Pizza | 961 |
| The Spinach Supreme ... | 950 |
| The Calabrese Pizza | 937 |
| The Mediterranean Piz... | 934 |
| The Brie Carre Pizza | 490 |

Top 5 Pizzas Sold By Orders

| | |
|--------------------------|-----|
| The Chicken Pesto Pizza | 938 |
| The Calabrese Pizza | 918 |
| The Spinach Supreme ... | 918 |
| The Mediterranean Piz... | 912 |
| The Brie Carre Pizza | 480 |

Top 5 Pizza Average Order Value

| | |
|-------------------------|----------|
| The Pepperoni, Mushr... | \$14.312 |
| The Green Garden Pizza | \$14.299 |
| The Hawaiian Pizza | \$14.155 |
| The Pepperoni Pizza | \$13.240 |
| The Big Meat Pizza | \$12.682 |

Less Sellers



Search By Order Date

1/1/2015



12/31/2015



Pizza Categories

Chicken

Classic

Supreme

Veggie

Pizza Size's

L

M

S

XL