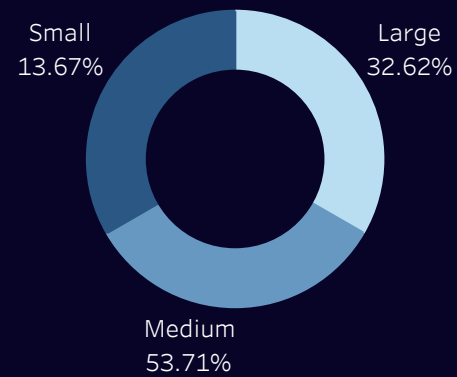


Total companies by size and location

Large
Medium
Small



Sum of 0 and sum of 0. For pane Sum of 0: Color shows details about Company Size. The marks are labeled by Company Size and % of Total Count of Company Size. The data is filtered on Company Location and Job Title. The Company Location filter keeps 50 of 50 members. The Job Title filter keeps 50 of 50 members.

Total companies by size and location

Large
Medium
Small

Sum of 0 and sum of 0. For pane Sum of 0: Color shows details about Company Size. The marks are labeled by Company Size and % of Total Count of Company Size. The data is filtered on Company Location and Job Title. The Company Location filter keeps 50 of 50 members. The Job Title filter keeps 50 of 50 members.

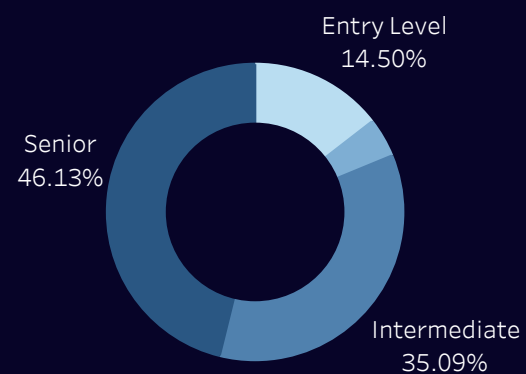
Experience Level

Count of Experience Level

607

Experience Level

- Entry Level
- Expert
- Intermediate
- Senior



Sum of 0 and sum of 0. For pane Sum of 0: Color shows details about Experience Level. Size shows count of Experience Level. The marks are labeled by Experience Level and % of Total Count of Experience Level. The data is filtered on Company Location and Job Title. The Company Location filter keeps 50 of 50 members. The Job Title filter keeps 50 of 50 members.

Experience Level

Count of Experience Level

607

Experience Level

Entry Level

Expert

Intermediate

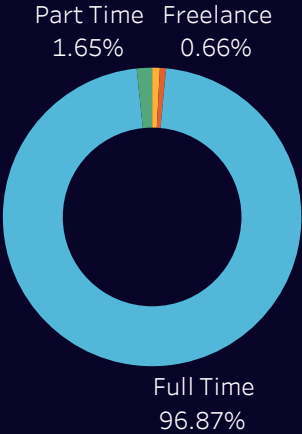
Senior

Sum of 0 and sum of 0. For pane Sum of 0: Color shows details about Experience Level. Size shows count of Experience Level. The marks are labeled by Experience Level and % of Total Count of Experience Level. The data is filtered on Company Location and Job Title. The Company Location filter keeps 50 of 50 members. The Job Title filter keeps 50 of 50 members.

Employment type

607

- Contract
- Freelance
- Full Time
- Part Time



Sum of 0 and sum of 0. For pane Sum of 0: Color shows details about Employment Type. Size shows count of Employment Type. The marks are labeled by Employment Type and % of Total Count of Employment Type. The data is filtered on Company Location and Job Title. The Company Location filter keeps 50 of 50 members. The Job Title filter keeps 50 of 50 members.

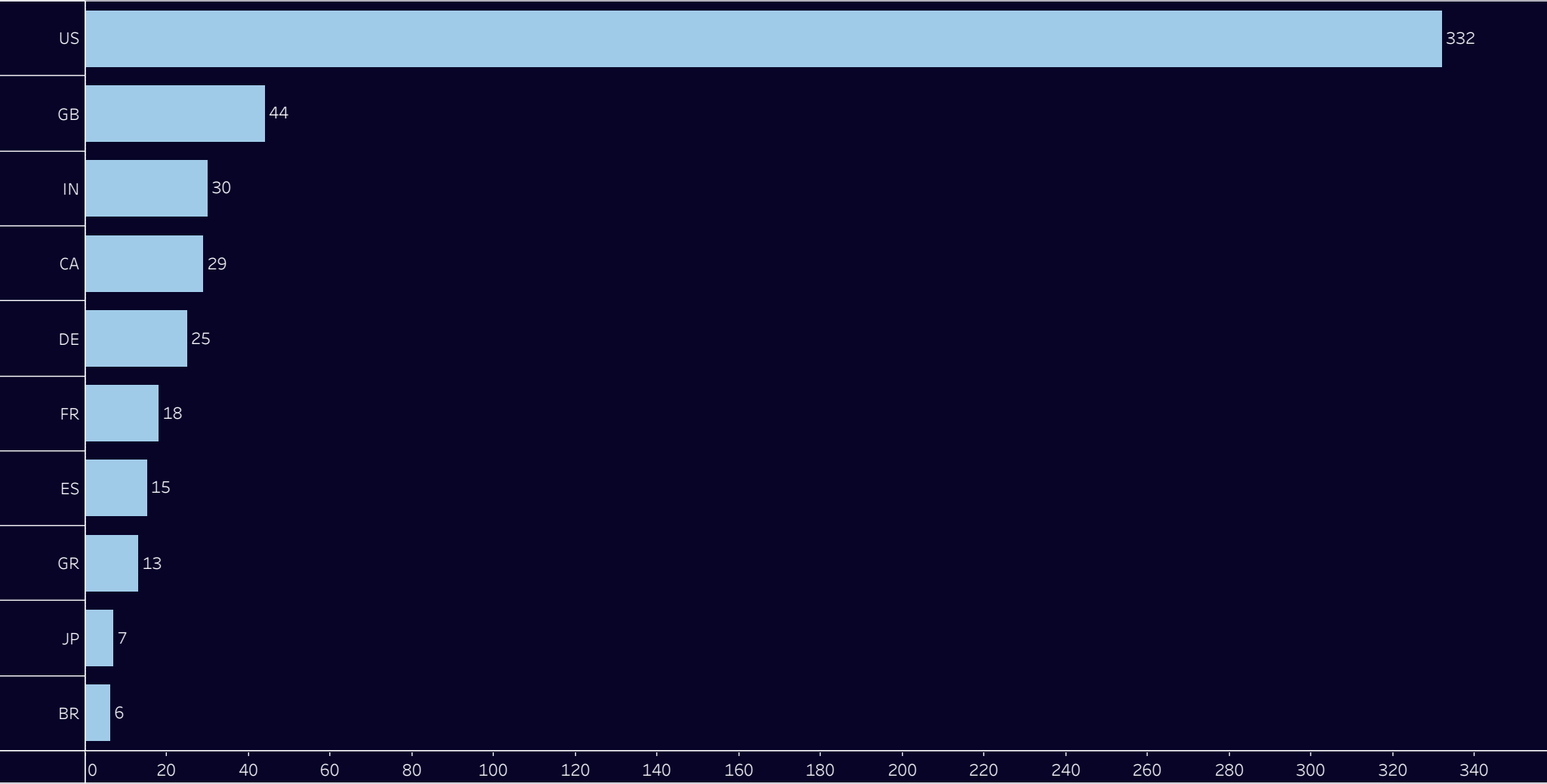
Employment type

607

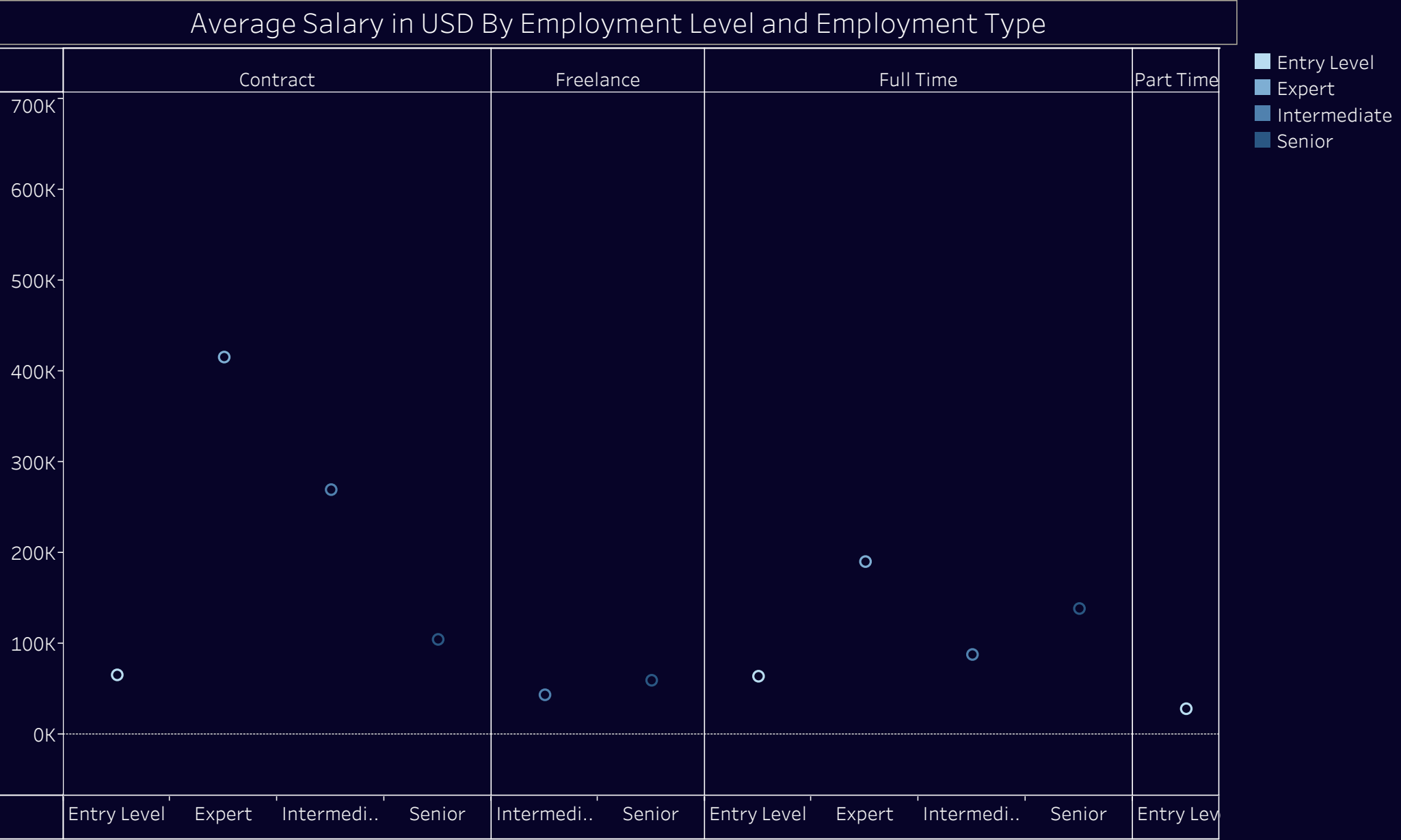
- Contract
- Freelance
- Full Time
- Part Time

Sum of 0 and sum of 0. For pane Sum of 0: Color shows details about Employment Type. Size shows count of Employment Type. The marks are labeled by Employment Type and % of Total Count of Employment Type. The data is filtered on Company Location and Job Title. The Company Location filter keeps 50 of 50 members. The Job Title filter keeps 50 of 50 members.

Top 10 Employee Residence



Count of Employee Residence for each Employee Residence. The marks are labeled by count of Employee Residence. The data is filtered on Job Title, which keeps 50 of 50 members. The view is filtered on Employee Residence, which keeps 10 of 57 members.



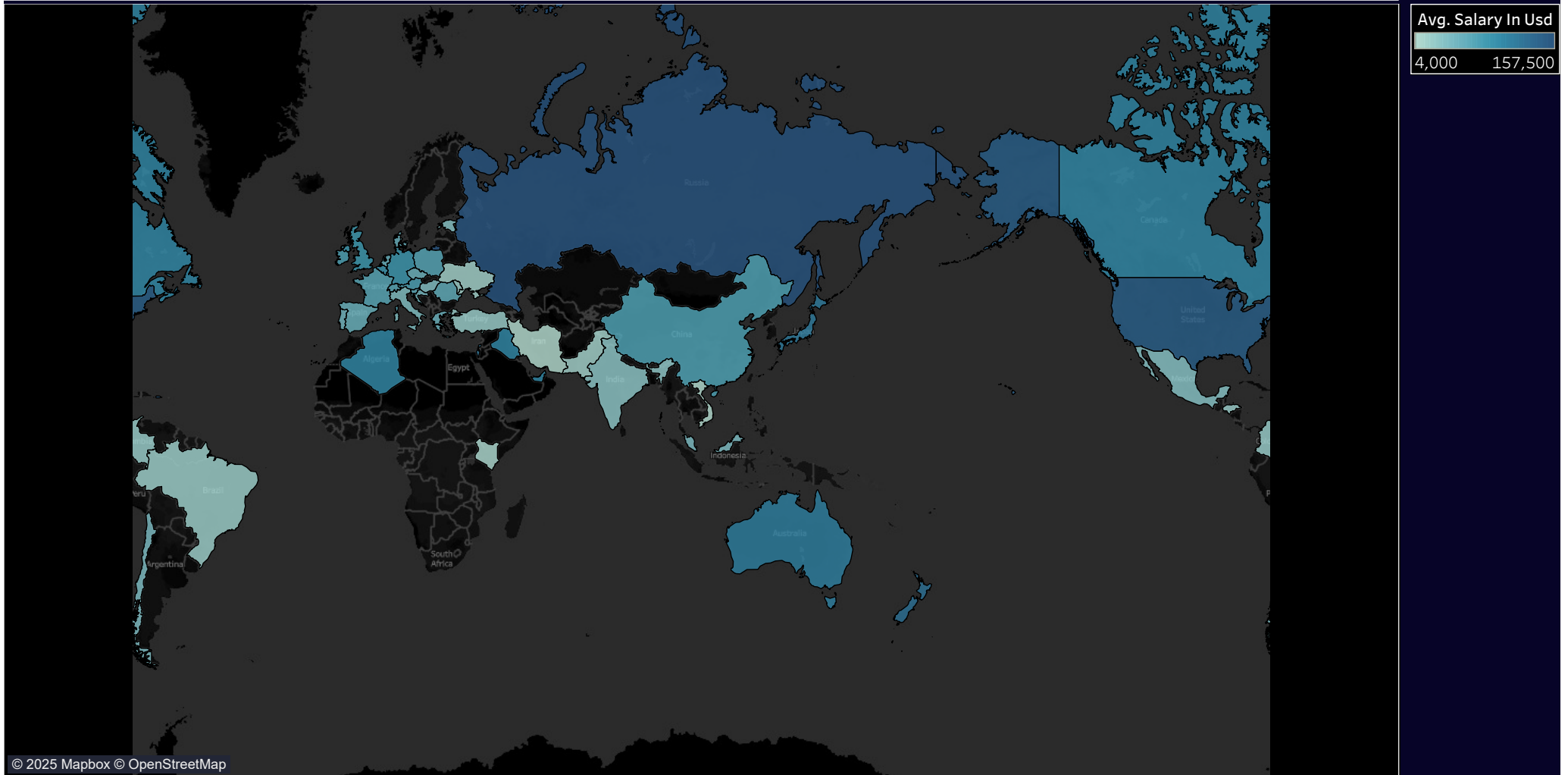
Average of Salary In Usd for each Experience Level broken down by Employment Type. Color shows details about Experience Level. The data is filtered on Company Location and Job Title. The Company Location filter keeps 50 of 50 members. The Job Title filter keeps 50 of 50 members.

Average Salary in USD By Employment Level and Employment Type



Average of Salary In Usd for each Experience Level broken down by Employment Type. Color shows details about Experience Level. The data is filtered on Company Location and Job Title. The Company Location filter keeps 50 of 50 members. The Job Title filter keeps 50 of 50 members.

Map: Average Salary by Country



Map based on Longitude (generated) and Latitude (generated). Color shows average of Salary In Usd. Details are shown for Company Location. The data is filtered on Job Title, which keeps 50 of 50 members. The view is filtered on Latitude (generated) and Longitude (generated). The Latitude (generated) filter keeps non-Null values only. The Longitude (generated) filter keeps non-Null values only.

Average Salary By Job Title and Experience Level

3D Computer Vision Researc..	Intermediate	5,409	5,409600,000
AI Scientist	Intermediate	160,000	
	Senior	55,000	
	Entry Level	21,987	
Analytics Engineer	Senior	195,000	
	Expert	155,000	
Applied Data Scientist	Senior	278,500	
	Entry Level	110,037	
	Intermediate	105,619	
Applied Machine Learning Scientist	Intermediate	178,800	
	Entry Level	31,875	
BI Data Analyst	Expert	150,000	
	Intermediate	78,086	
	Entry Level	32,136	
Big Data Architect	Senior	99,703	
Big Data Engineer	Senior	111,536	
	Intermediate	33,537	
	Entry Level	30,703	
Business Data Analyst	Entry Level	79,551	
	Intermediate	74,785	
Cloud Data Engineer	Senior	160,000	
	Intermediate	89,294	
Computer Vision Engineer	Entry Level	54,536	
	Senior	34,302	
Computer Vision Software Engineer	Entry Level	110,000	
	Intermediate	95,746	
Data Analyst	Expert	120,000	
	Senior	111,923	
	Intermediate	71,699	
	Entry Level	53,961	
Data Analytics Engineer	Intermediate	110,000	
	Senior	64,599	
	Entry Level	20,000	

Average of Salary In Usd broken down by Job Title and Experience Level. Color shows average of Salary In Usd. The marks are labeled by average of Salary In Usd. The data is filtered on Company Location, which keeps 50 of 50 members.

Average Salary By Job Title and Experience Level

Data Analytics Lead	Senior	405,000	5,409	600,000
Data Analytics Manager	Senior	127,134		
Data Architect	Senior	182,077		
	Intermediate	166,667		
Data Engineer	Expert	245,500		
	Senior	137,036		
	Intermediate	85,986		
	Entry Level	58,934		
Data Engineering Manager	Senior	159,000		
	Expert	79,833		
	Intermediate	59,303		
Data Science Consultant	Intermediate	103,000		
	Expert	69,741		
	Entry Level	62,641		
Data Science Engineer	Senior	93,611		
	Intermediate	40,189		
Data Science Manager	Intermediate	200,000		
	Senior	149,994		
Data Scientist	Senior	152,971		
	Intermediate	82,039		
	Entry Level	55,331		
Data Specialist	Senior	165,000		
Director of Data Engineering	Senior	156,738		
Director of Data Science	Expert	199,586		
	Senior	168,000		
ETL Developer	Intermediate	54,957		
Finance Data Analyst	Senior	61,896		
Financial Data Analyst	Intermediate	450,000		
	Entry Level	100,000		
Head of Data	Expert	232,500		
	Senior	151,420		
	Intermediate	32,974		
Head of Data Science	Expert	158,958		

Average of Salary In Usd broken down by Job Title and Experience Level. Color shows average of Salary In Usd. The marks are labeled by average of Salary In Usd. The data is filtered on Company Location, which keeps 50 of 50 members.

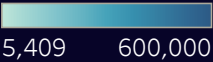
Average Salary By Job Title and Experience Level

Head of Data Science	Intermediate	110,000	5,409	600,000
Head of Machine Learning	Expert	79,039		
Lead Data Analyst	Senior	170,000		
	Intermediate	53,305		
Lead Data Engineer	Senior	166,040		
	Expert	118,187		
	Intermediate	56,000		
Lead Data Scientist	Senior	115,285		
	Intermediate	115,000		
Lead Machine Learning Engi..	Senior	87,932		
Machine Learning Developer	Entry Level	100,000		
	Senior	78,791		
	Intermediate	78,791		
Machine Learning Engineer	Senior	131,176		
	Entry Level	86,996		
	Intermediate	74,467		
Machine Learning Infrastructure Engineer	Senior	195,000		
	Intermediate	54,218		
Machine Learning Manager	Senior	117,104		
Machine Learning Scientist	Entry Level	225,000		
	Senior	201,667		
	Intermediate	109,325		
Marketing Data Analyst	Senior	88,654		
ML Engineer	Senior	256,000		
	Intermediate	137,025		
	Entry Level	18,975		
NLP Engineer	Intermediate	37,236		
Principal Data Analyst	Senior	170,000		
	Intermediate	75,000		
Principal Data Engineer	Expert	600,000		
	Senior	192,500		
Principal Data Scientist	Expert	416,000		
	Senior	187,939		

Average of Salary In Usd broken down by Job Title and Experience Level. Color shows average of Salary In Usd. The marks are labeled by average of Salary In Usd. The data is filtered on Company Location, which keeps 50 of 50 members.

Average Salary By Job Title and Experience Level

Principal Data Scientist	Intermediate	151,000
Product Data Analyst	Intermediate	13,036
Research Scientist	Intermediate	136,498
	Senior	88,859
	Entry Level	86,132
Staff Data Scientist	Senior	105,000



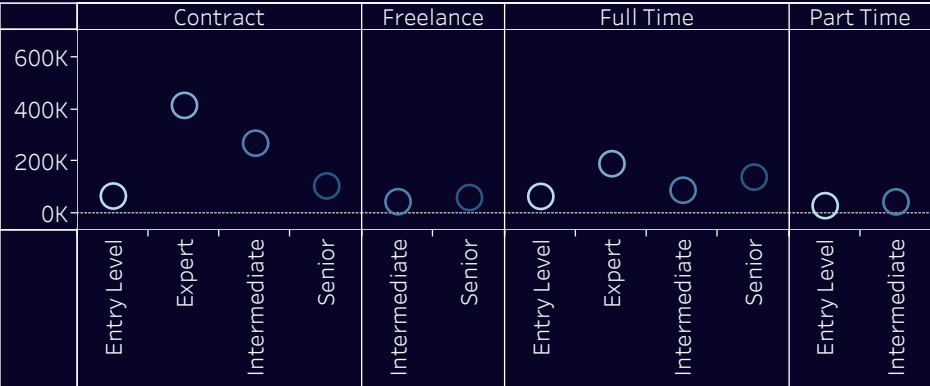
Average of Salary In Usd broken down by Job Title and Experience Level. Color shows average of Salary In Usd. The marks are labeled by average of Salary In Usd. The data is filtered on Company Location, which keeps 50 of 50 members.

JOB SALARY Dashboard

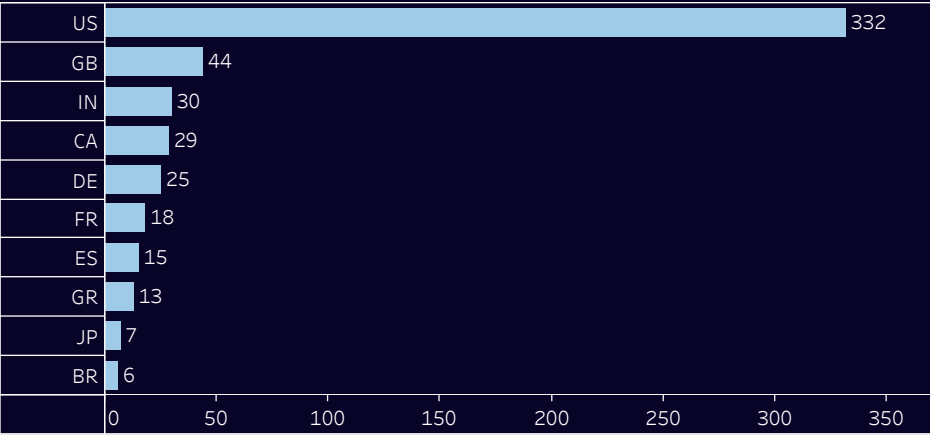
Compan..

Job Title All

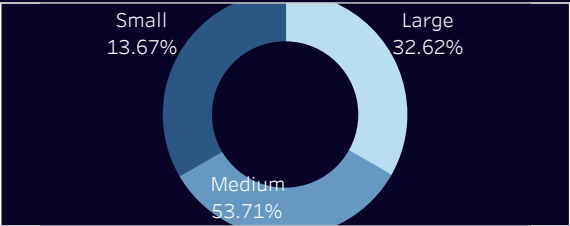
Average Salary in USD By Employment Level and Employment Type



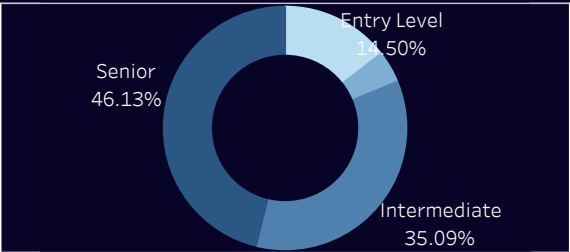
Top 10 Employee Rsidence



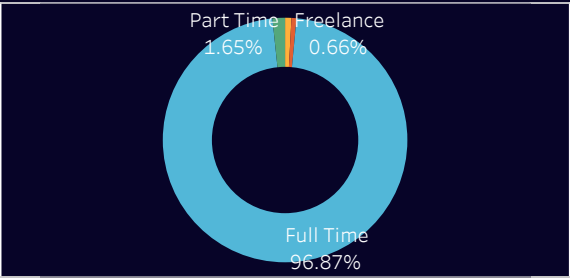
Total companies by size and location




Experience Level



Employment type



Map: Average Salary by Country



Average Salary By Job Title and Experience Level

3D Computer Vision Researc..	Intermediate
AI Scientist	Intermediate
	Senior
	Entry Level
Analytics Engineer	Senior
	Expert
Applied Data Scientist	Senior
	Entry Level
	Intermediate
Applied Machine Learning Scientist	Intermediate
	Entry Level
BI Data Analyst	Expert
	Intermediate