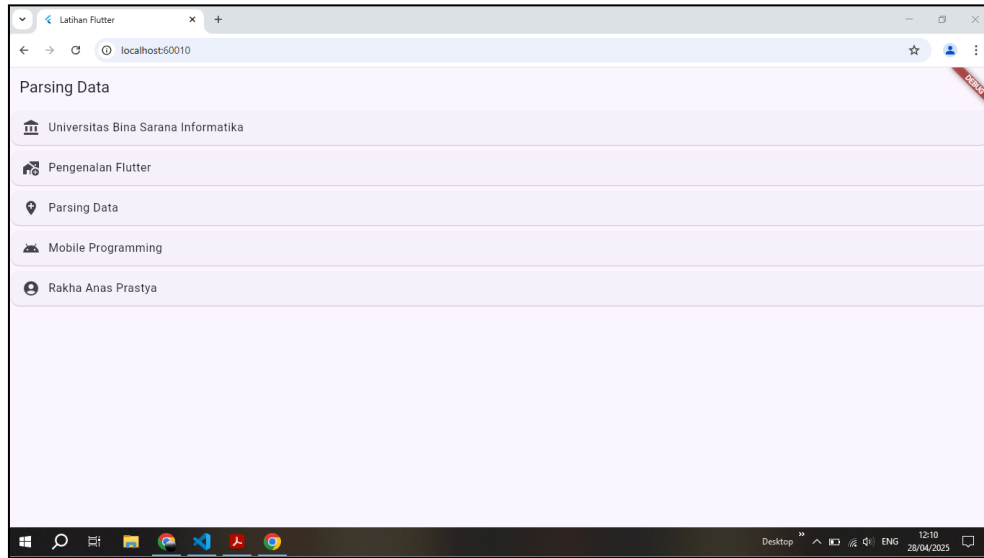


Nama : Rakha Anas Prastya
NIM : 19230041
Kelas : 19.4A.05
Mata Kuliah : Mobile Programming

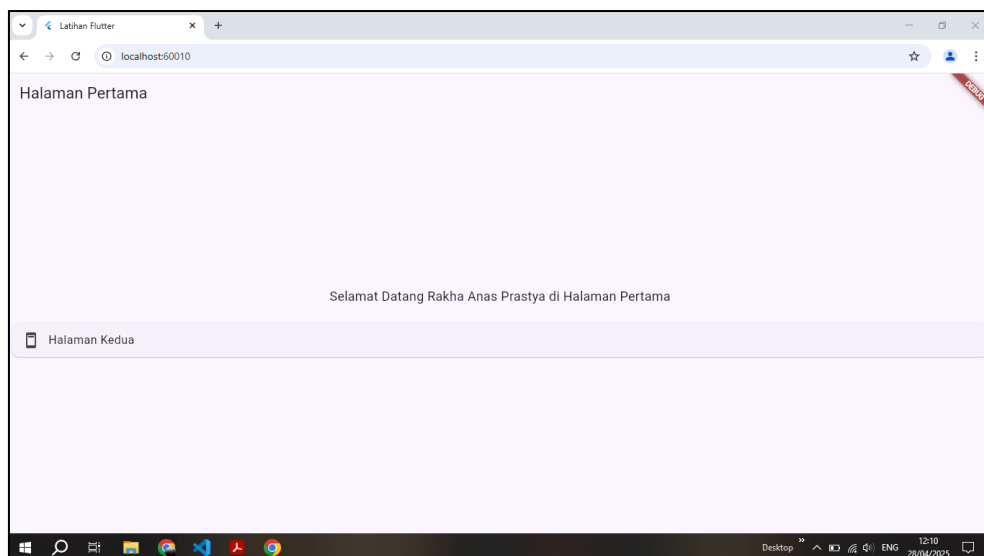
Pertemuan 5

1. Parsing Data

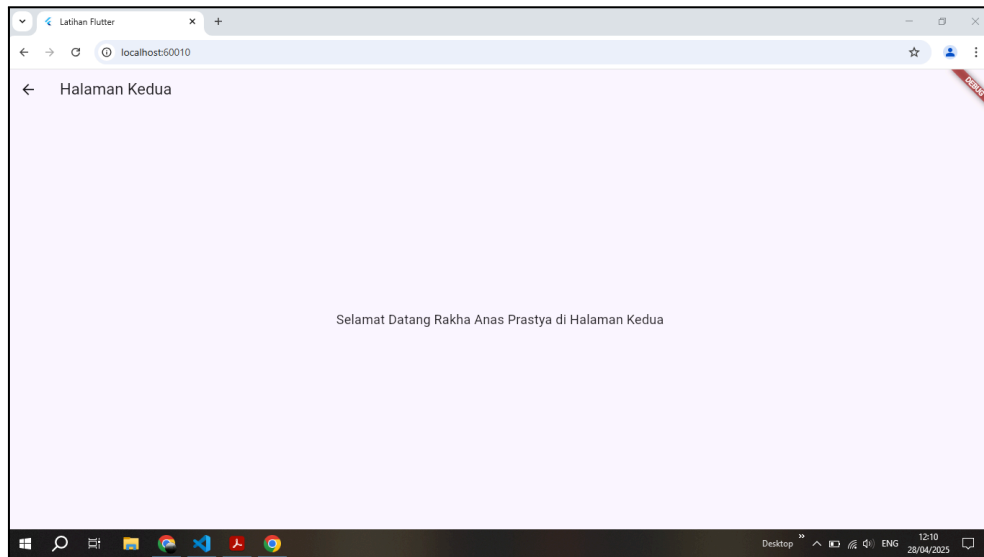


2. Navigasi - Berpindah Halaman

• Halaman Pertama



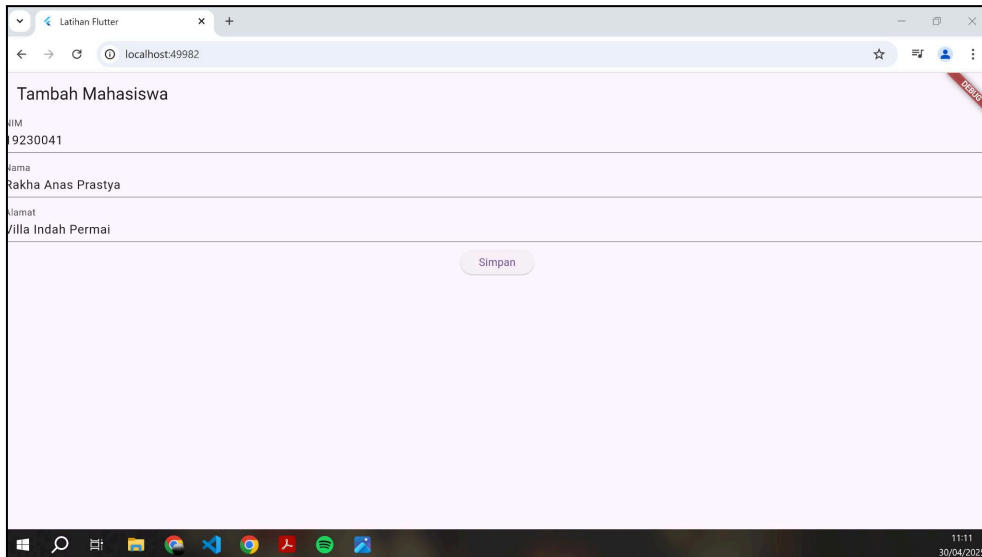
- **Halaman Kedua**



3. Form Mahasiswa

A screenshot of a web browser window titled 'Latihan Flutter'. The address bar shows 'localhost:49982'. The page title is 'Tambah Mahasiswa'. The form consists of three input fields labeled 'NIM', 'Nama', and 'Alamat'. Below the 'Alamat' field is a 'Simpan' button. The Windows taskbar at the bottom shows the time as 10:49 on 30/04/2025.

4. Input Form



The screenshot shows a web browser window with the address bar displaying 'localhost:49982'. The page title is 'Tambah Mahasiswa'. The form contains three input fields: 'NIM' with the value '19230041', 'Nama' with the value 'Rakha Anas Prastya', and 'Alamat' with the value 'Villa Indah Permai'. A 'Simpan' button is located at the bottom right of the form. A red 'DEBUG' banner is visible in the top right corner of the browser window.

Tambah Mahasiswa

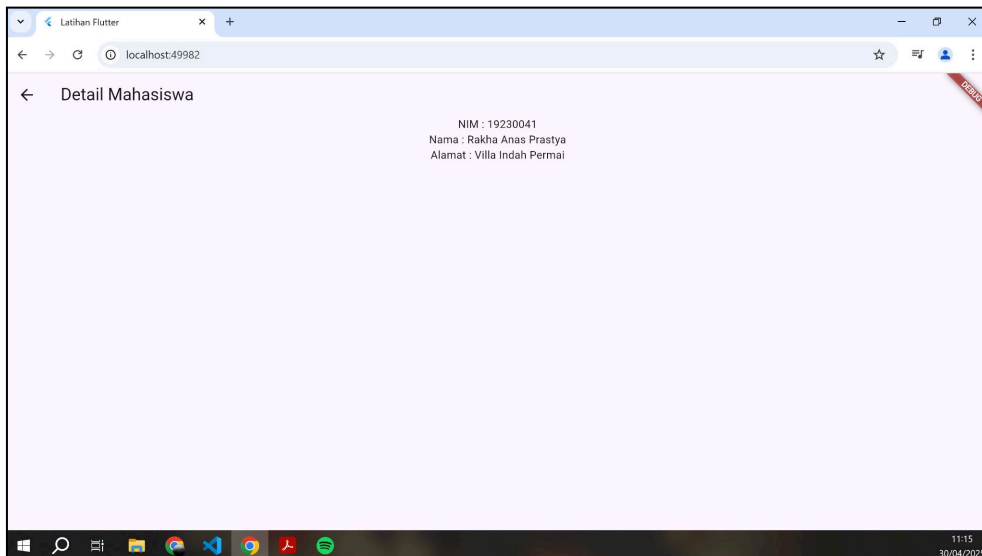
NIM
19230041

Nama
Rakha Anas Prastya

Alamat
Villa Indah Permai

Simpan

5. Hasil Input Form



The screenshot shows a web browser window with the address bar displaying 'localhost:49982'. The page title is 'Detail Mahasiswa'. The form displays the entered data: 'NIM : 19230041', 'Nama : Rakha Anas Prastya', and 'Alamat : Villa Indah Permai'. A red 'DEBUG' banner is visible in the top right corner of the browser window.

Detail Mahasiswa

NIM : 19230041
Nama : Rakha Anas Prastya
Alamat : Villa Indah Permai