



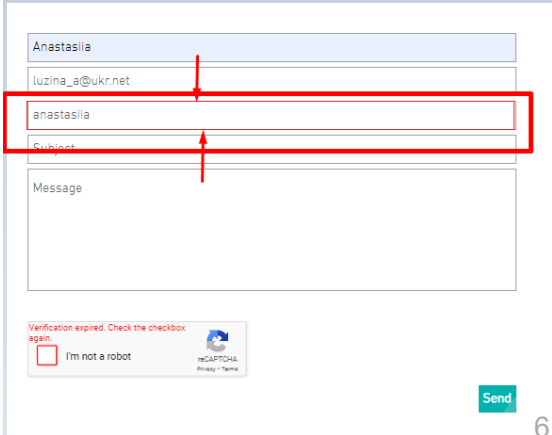
C4: Check that when entering an invalid phone in the contact form, the user cannot submit the form

Type	Priority	Estimate	References
Functional	Medium	15 minutes	None
Automation Type			
None			

Preconditions

Follow the link to the site <https://www.headhunterhairstyling.com/contact> Name = Anastasiia Email = luzina_a@ukr.net Phone = anastasiia

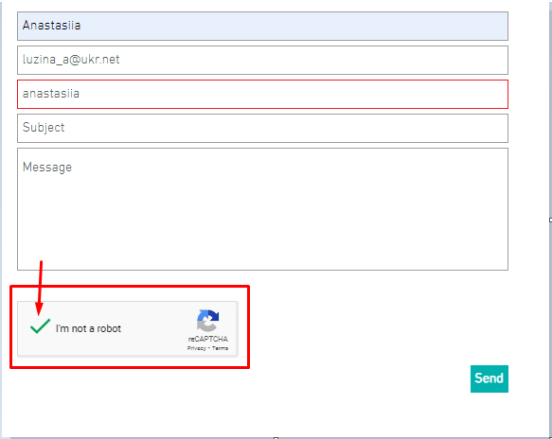
Steps

1	In the contact form, in the name field, enter the Name	<p>Name is displayed in the contact form</p> <p>Phone: 850-433-3308 Address: 205 S Baylen St. Pensacola, FL 32502 Email: info@headhunterhairstyling.com</p>  <p>The screenshot shows the contact form with the name field highlighted in red. The name 'Anastasiia' is entered in the field. The email field is empty. The phone field is empty. The subject field is empty. The message field is empty.</p>
2	In the contact form, in the email field, enter the Email	<p>Email is displayed in the contact form</p> <p>Phone: 850-433-3308 Address: 205 S Baylen St. Pensacola, FL 32502 Email: info@headhunterhairstyling.com</p>  <p>The screenshot shows the contact form with the email field highlighted in red. The email 'luzina_a@ukr.net' is entered in the field. The name field is filled with 'Anastasiia'. The phone field is empty. The subject field is empty. The message field is empty.</p>
3	In the contact form, in the phone field, enter the Phone	<p>The frame of the phone field in the contact form is highlighted in red</p>  <p>The screenshot shows the contact form with the phone field highlighted in red. The phone 'anastasiia' is entered in the field. The name field is filled with 'Anastasiia'. The email field is filled with 'luzina_a@ukr.net'. The subject field is empty. The message field is empty. A reCAPTCHA verification message is visible at the bottom of the form.</p>

4

Select the checkbox with the name "I'm not a robot"

The checkbox is marked with a tick

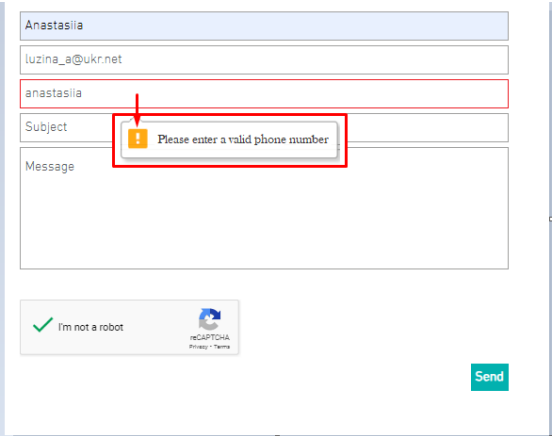


A screenshot of a contact form. The form has fields for Name, Email, Phone, Subject, and Message. The Name field contains 'Anastasiia', Email contains 'luzina_a@ukr.net', and Phone contains 'anastasiia'. Below these fields is a checkbox labeled 'I'm not a robot' which is checked with a green tick. To the right of the checkbox is a reCAPTCHA logo. A red box highlights the checkbox area, and a red arrow points to the green tick. A 'Send' button is located at the bottom right of the form.

5

Click the send button

A message appears on the screen asking you to enter a valid phone



A screenshot of the same contact form as in step 4. The Name, Email, and Subject fields are filled. The Phone field is empty. A red box highlights the Phone field, and a red arrow points to it. Below the Phone field, a message box appears with an information icon and the text 'Please enter a valid phone number'. The 'I'm not a robot' checkbox is still checked. The 'Send' button is at the bottom right.