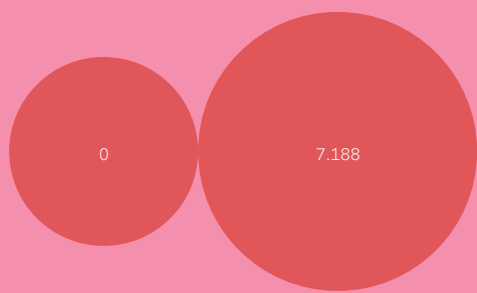


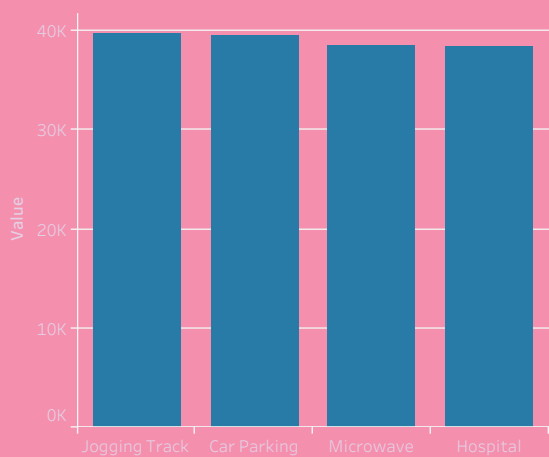
Story 1

Analysing housing prices in metropolitan	collection of prices of new and resale hooou..	the group is the amenities provided fo..	using residential housee price data for ..	Housing prices across the top eight ccities i..	the author explores spatial heteroogeeyty..	house price predictio in ..
--	--	--	--	---	---	-----------------------------

bubble




simple bar

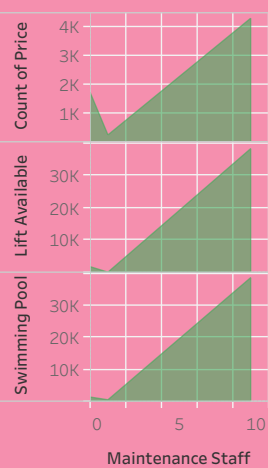


Analysing housing prices in metropolitan

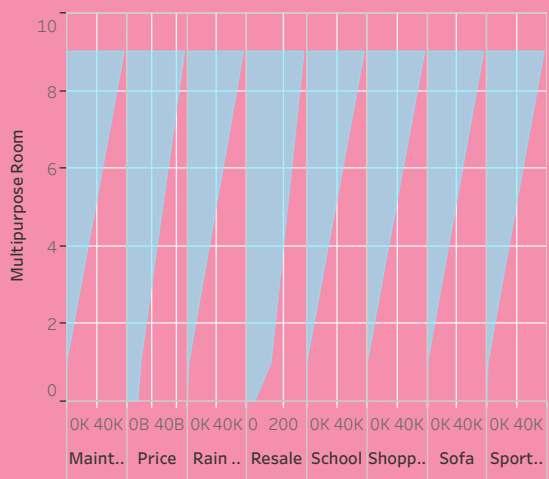
tree map



stacked area




graph



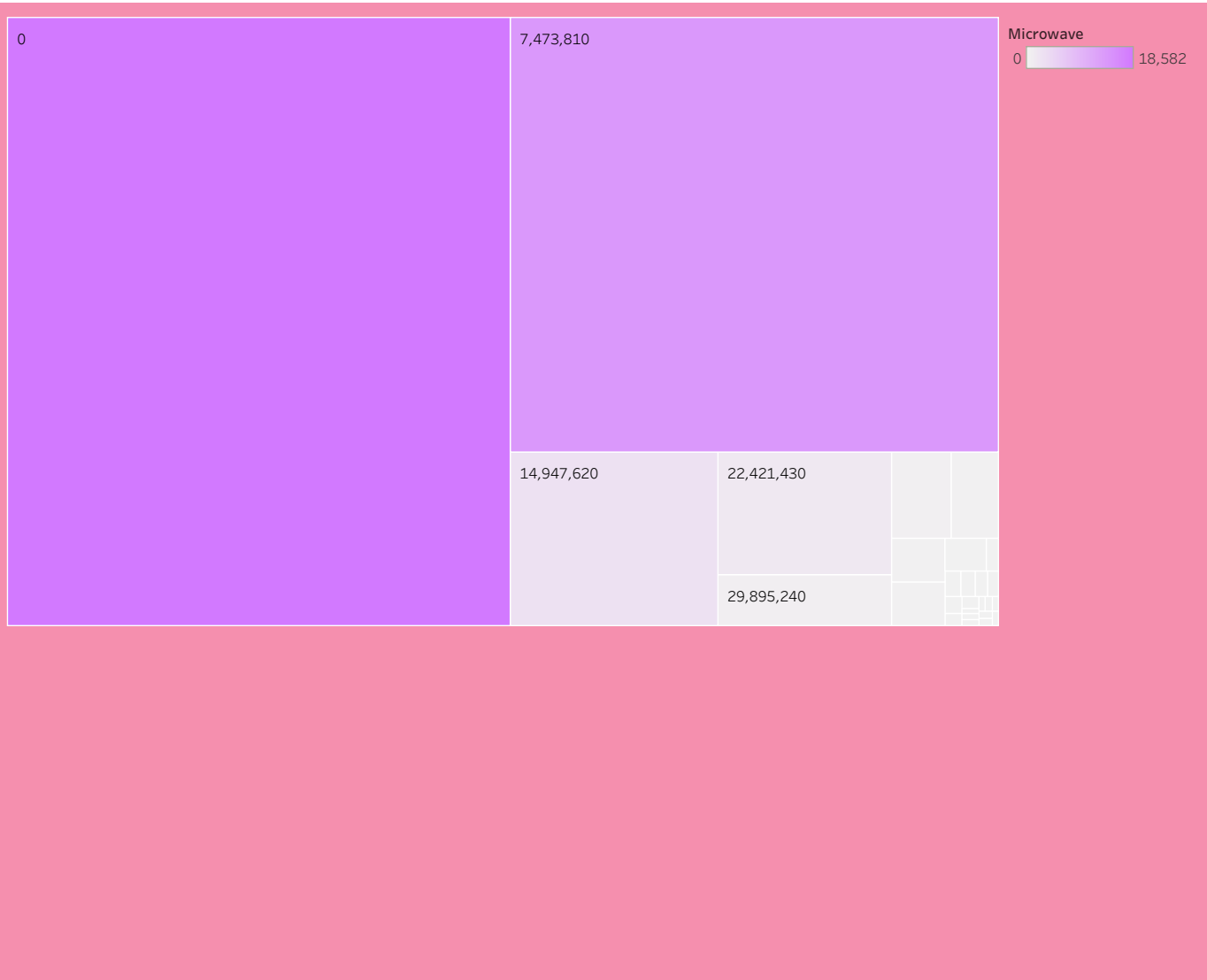
Story 1

Analysing housing prices in metropolitan	collection of prices of new and resale hooou..	the group is the amenities provided fo..	using residential housee price data for ..	Housing prices across the top eight ccities i..	the author explores spatial heteroogeety..	house price predictio in ..
--	--	--	--	---	--	-----------------------------



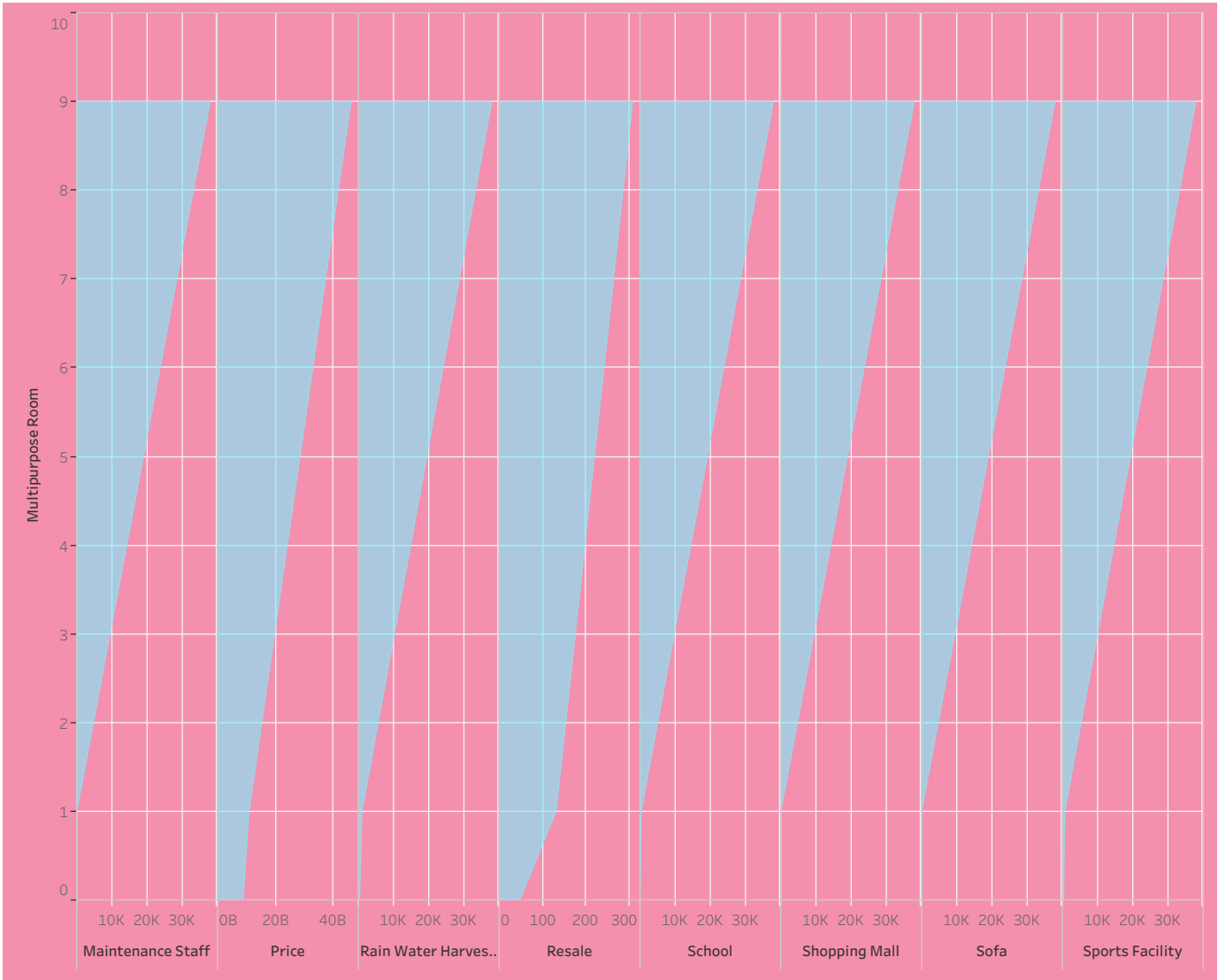
Story 1

Analysing housing prices in metropolitan	collection of prices of new and resale hooou..	the group is the amenities provided fo..	using residential houseee price data for ..	Housing prices across the top eight ccities i..	the author explores spatial heterooogeety..	house price predictio in ..
--	--	--	---	---	---	-----------------------------




Story 1

Analysing housing prices i..	collection of prices of new and resale hou..	the group is the amenities provided fo..	using residential housee price data for ..	Housing prices across the top eight ccities i..	the author explores spatial heteroogeeity..	house price predictio in a metr..
------------------------------	--	--	--	---	---	-----------------------------------



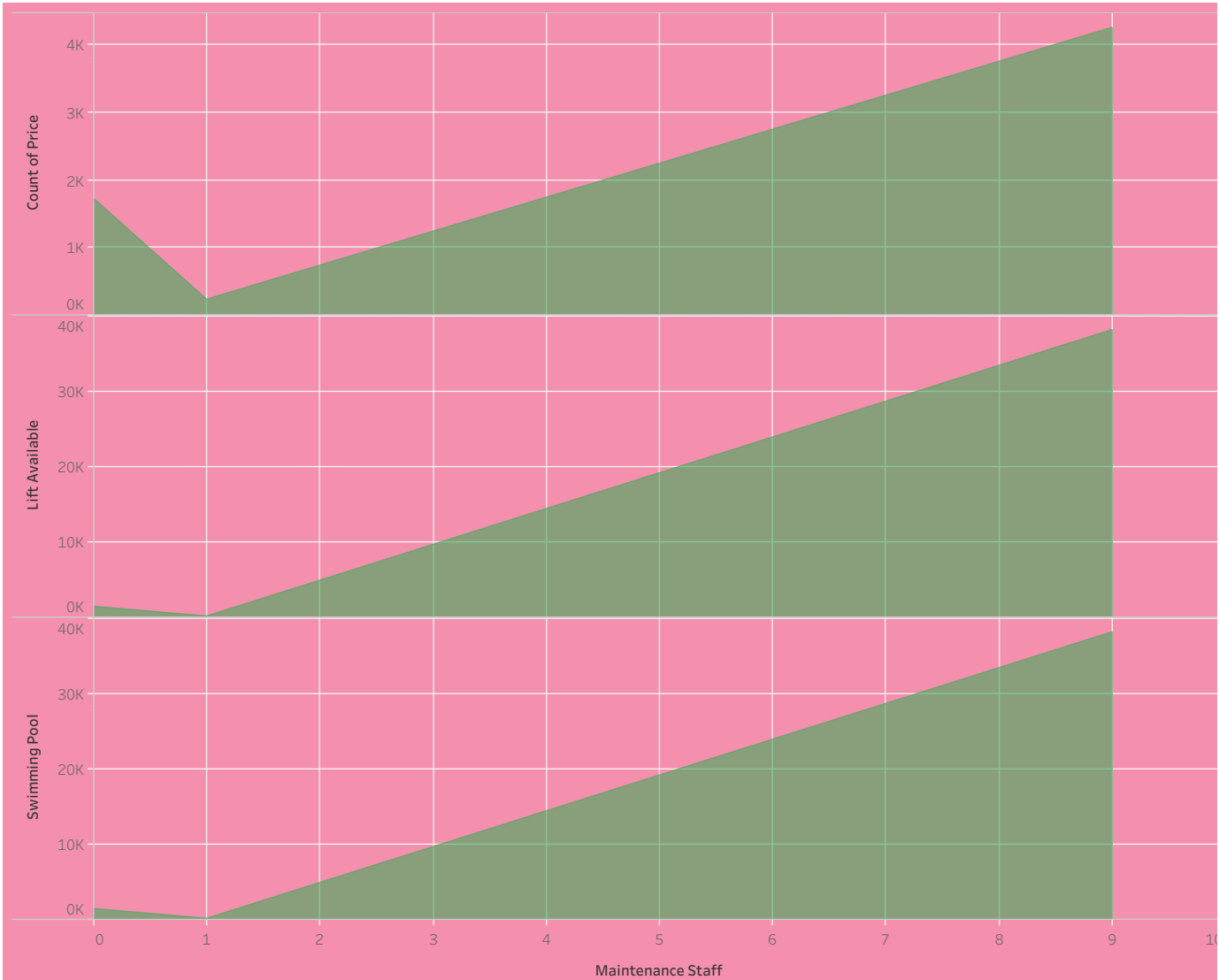
Story 1

Analysing housing pric..	collection of prices of new and resaale hou..	the group is the amenities provided fo..	using residential housee price data for ..	Housing prices across the top eight ccities i..	the author explores spatial heteroogeeity..	house price predictio in a metropolitan city ..
--------------------------	---	--	--	--	---	---



Story 1

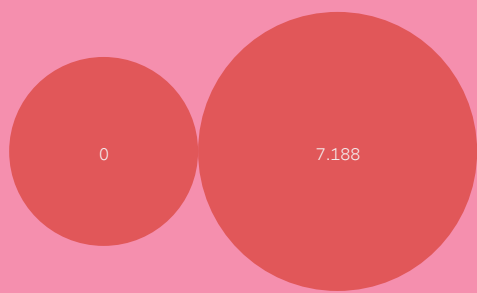
Analysing housing pric..	collection of prices of new and resaale hoou..	the group is the amenities provided fo..	using residential housee price data for ..	Housing prices across the top eight ccities i..	the author explores spatial heteroogeety..	house price predictio in a metropolitan city ..
--------------------------	--	--	--	---	--	---



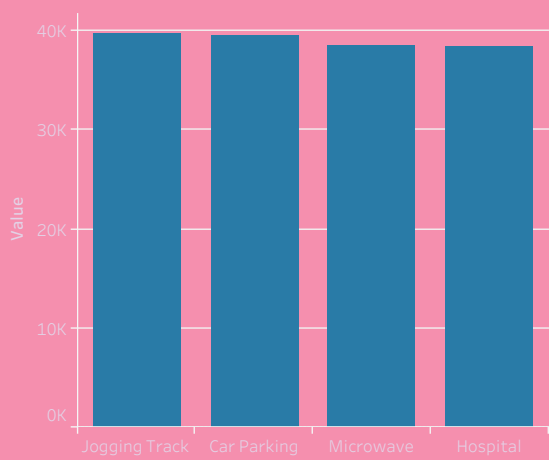
Story 1

Analysing housing pric..	collection of prices of new and resaale hoou..	the group is the amenities provided fo..	using residential housee price data for ..	Housing prices across the top eight ccities i..	the author explores spatial heterooegeity..	house price predictio in a metropolitan city ..
--------------------------	--	--	--	---	---	---

bubble




simple bar

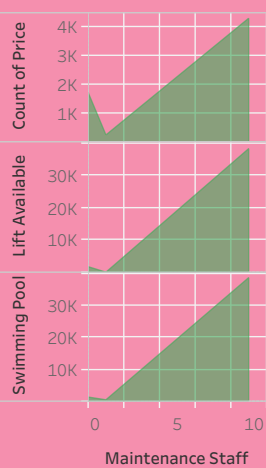


Analysing housing prices in metropolitan

tree map



stacked area



graph

