

[Home page](#)

[Report](#)

[Test report](#)

[Page 2](#)

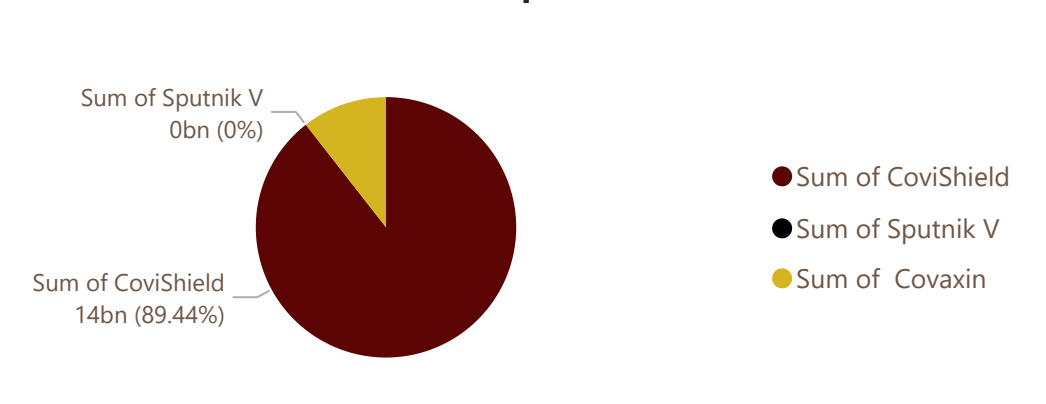
COVID-19



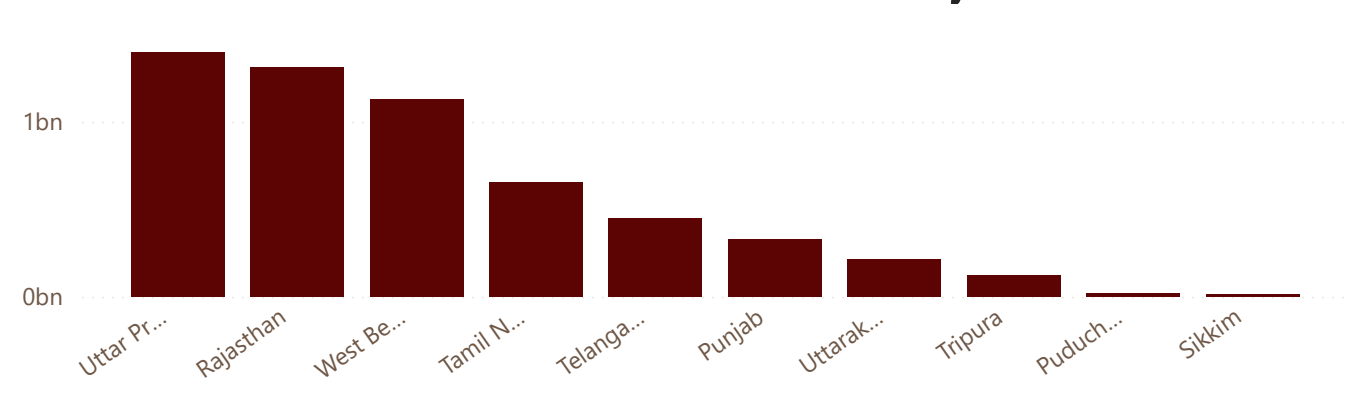
COVID 19 REPORT DASHBOARD

State	Sum of First Dose	Sum of Second Dose	Sum of Male (Doses Administered)	Sum of Female (Doses Administered)	Sum of Transgender (Doses Administered)
Andaman and Nicobar Islands	6938936	958801	3767906	3170486	544
Andhra Pradesh	543217615	156159228	272422928	270720066	74621
Arunachal Pradesh	19769110	5455208	11075610	8685703	7797
Assam	230558574	56438022	126001023	104523973	33578
Bihar	635824137	122563421	338940386	296781783	101968
Chandigarh	18827541	4810374	10760081	8065449	2011
Chhattisgarh	419269084	77943462	204448317	214776311	44456
Dadra and Nagar Haveli and Daman and Diu	10568249	1636175	6602982	3963907	1360
Delhi	292720380	82571045	170851150	121813579	55651
Goa	30705707	6573655	15705716	14997645	2346
Gujarat	1035232404	274270527	554029891	481070586	131927
Haryana	353568417	63779236	189069654	164442962	55801
Himachal Pradesh	146211561	28200652	72304645	73882506	24410
India	48276	0			
Jammu and Kashmir	195541637	38667483	116504970	79000544	36123
Total	12900623334	2888791706	6850662125	6048002229	1910704

Sum of CoviShield , Sum of Sputnik V and Sum of Covaxin



Sum of Total Doses Administered by State



87830M

Sum of TotalSamples

320M

Sum of Positive

13022M

Sum of Negative

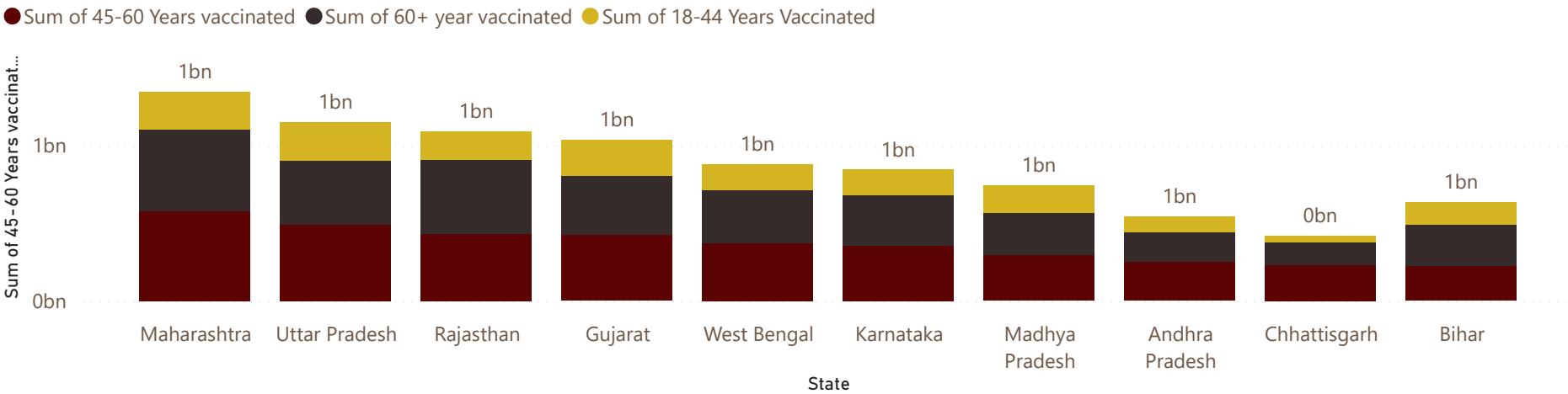
6M

Max of Cured

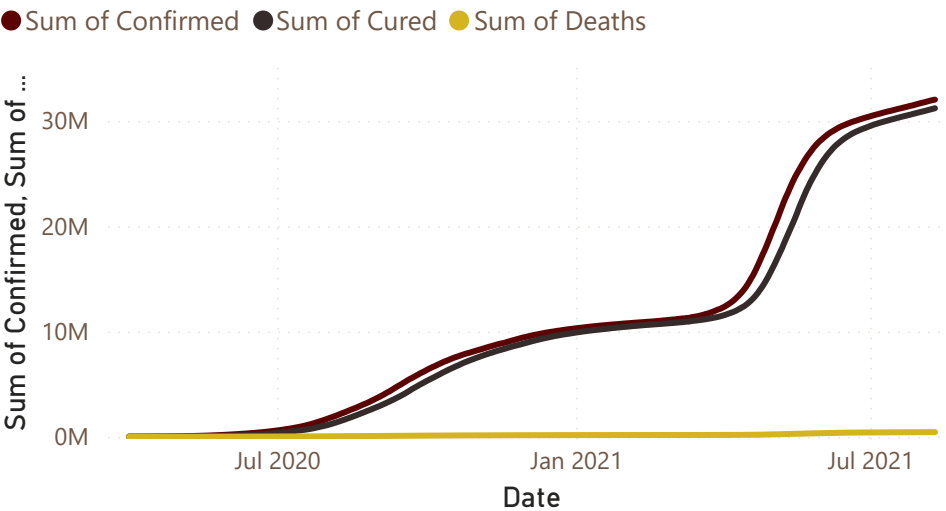
73M

Sum of Deaths

Sum of Vaccinated by age



Sum of Confirmed, Sum of Cured and Sum of Deaths by Date



Sum of TotalSamples by State

