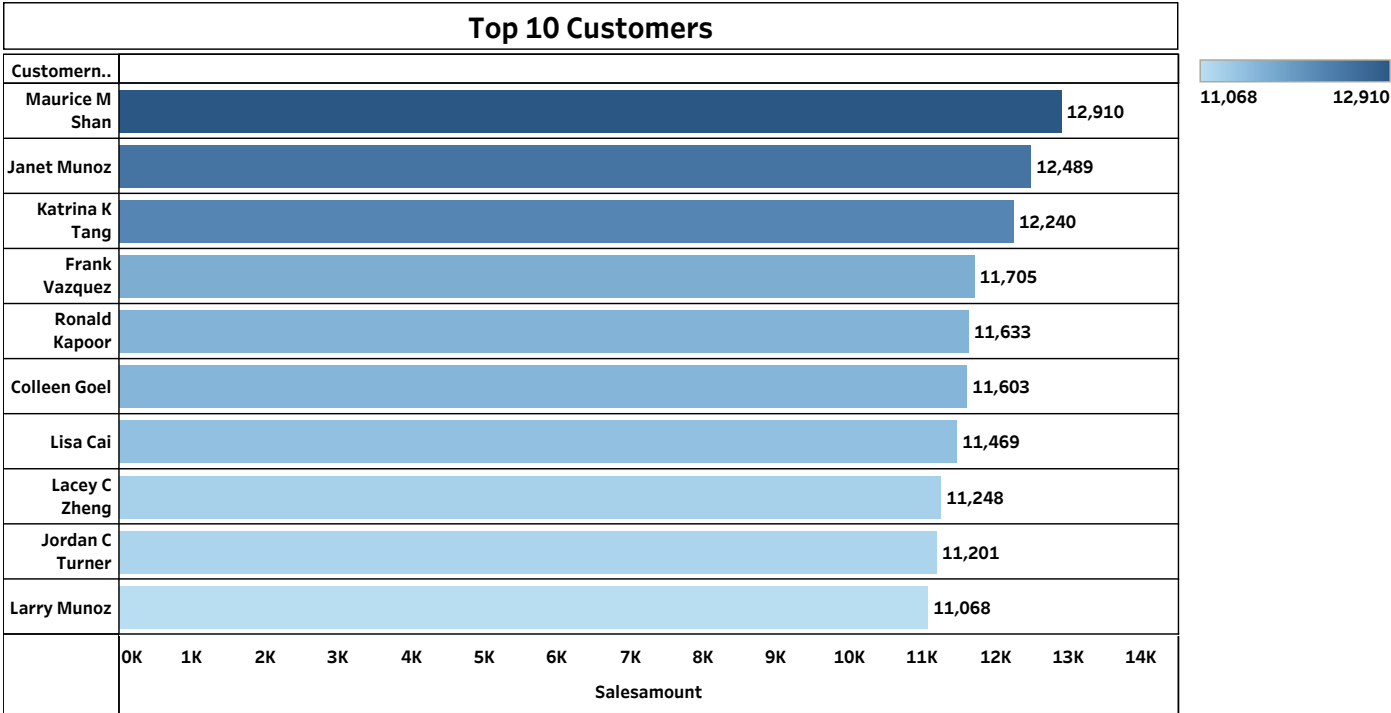
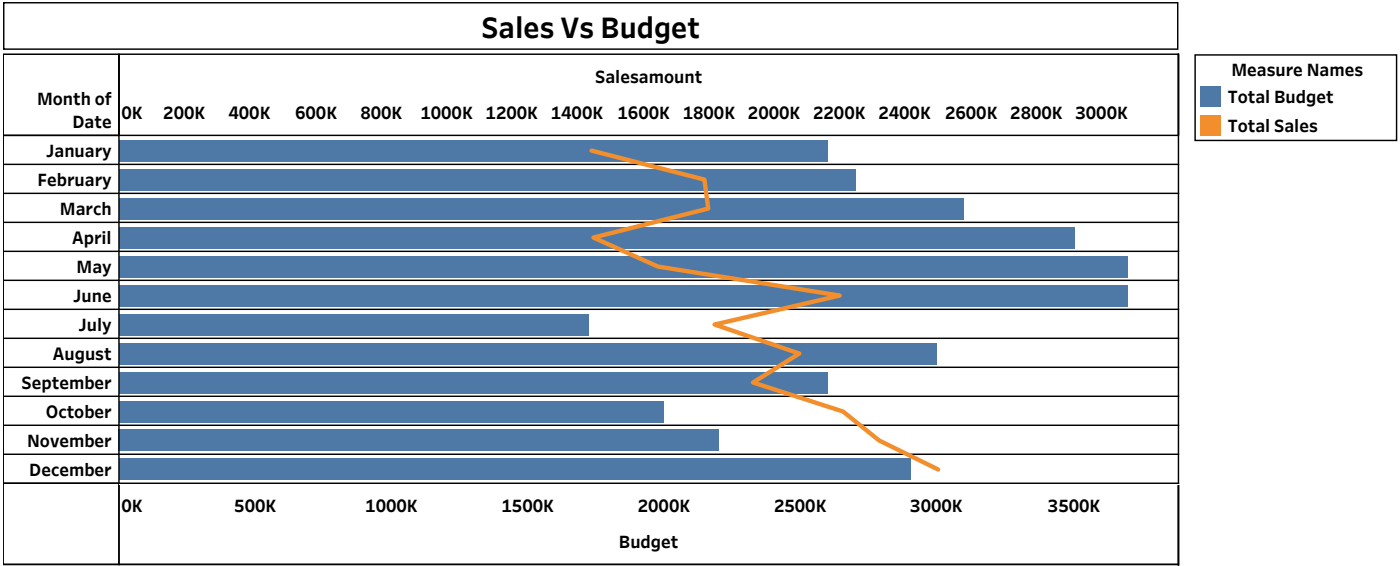


Sum of Salesamount for each Productname. Color shows sum of Salesamount. The marks are labeled by sum of Salesamount. The data is filtered on Calendaryear, Country, Continent, Productcategoryname, Productsubcategoryname, Date Month, Action (Customername), Action (MONTH(Date)) and Action (Continent). The Calendaryear filter keeps 2021, 2022 and 2023. The Country filter keeps 6 of 6 members. The Continent filter keeps Europe, North America and Oceania. The Productcategoryname filter keeps multiple members. The Productsubcategoryname filter keeps multiple members. The Date Month filter keeps 12 of 12 members. The Action (Customername) filter keeps 18,470 members. The Action (MONTH(Date)) filter keeps 12 members. The Action (Continent) filter keeps 3 members. The view is filtered on Productname, which has multiple members selected.

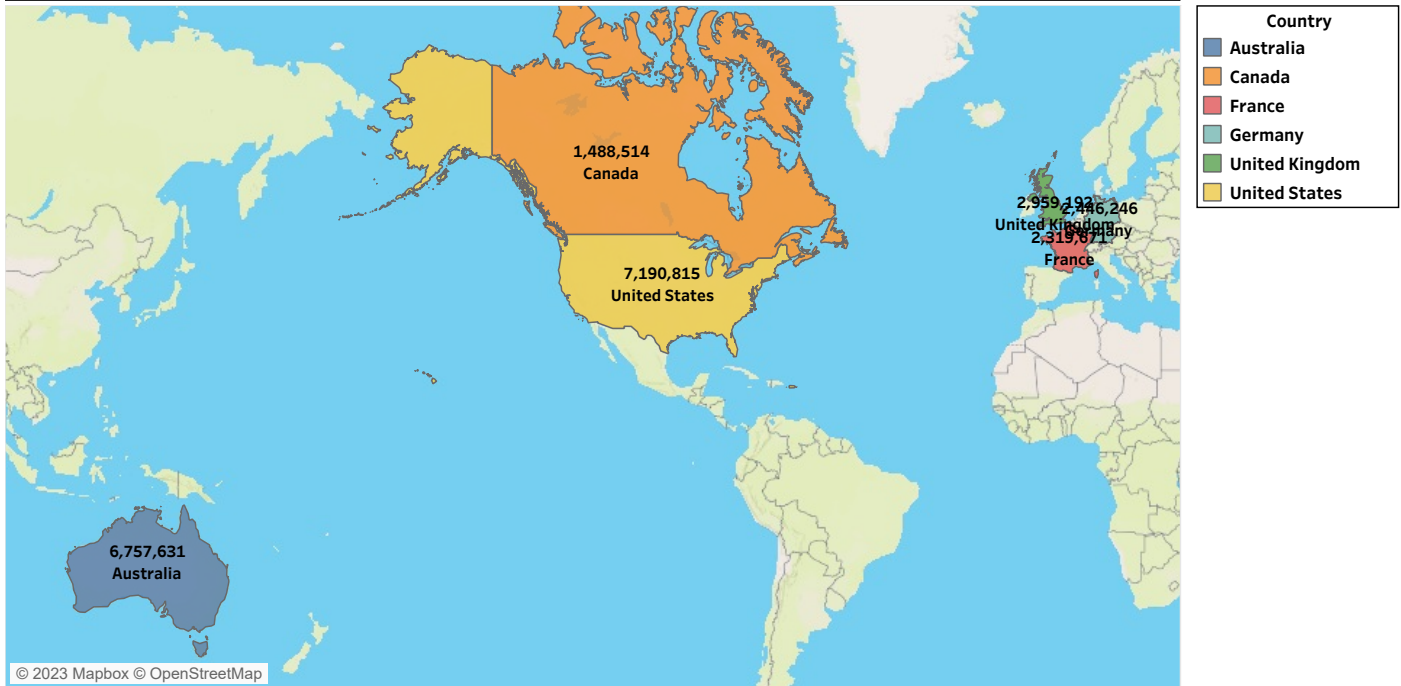


Sum of Salesamount for each Customername. Color shows sum of Salesamount. The marks are labeled by sum of Salesamount. The data is filtered on Calendaryear, Country, Continent, Productcategoryname, Productsubcategoryname, Date Month, Action (Productname), Action (MONTH(Date)) and Action (Continent). The Calendaryear filter keeps 2021, 2022 and 2023. The Country filter keeps 6 of 6 members. The Continent filter keeps Europe, North America and Oceania. The Productcategoryname filter keeps multiple members. The Productsubcategoryname filter keeps multiple members. The Date Month filter keeps 12 of 12 members. The Action (Productname) filter keeps 295 members. The Action (MONTH(Date)) filter keeps 12 members. The Action (Continent) filter keeps 3 members. The view is filtered on Customername, which keeps 10 of 18,470 members.



The trends of Total Budget and Total Sales for Date Month. Color shows details about Total Budget and Total Sales. The data is filtered on Country, Calendaryear, Continent, Productcategoryname, Productsubcategoryname, Action (Continent,Country), Action (Customername), Action (Productname) and Action (Continent). The Country filter keeps 7 of 7 members. The Calendaryear filter keeps Null, 2021, 2022 and 2023. The Continent filter keeps Null, Europe, North America and Oceania. The Productcategoryname filter keeps multiple members. The Productsubcategoryname filter keeps multiple members. The Action (Continent,Country) filter keeps 7 members. The Action (Customername) filter keeps 18,471 members. The Action (Productname) filter keeps 296 members. The Action (Continent) filter keeps 4 members. The view is filtered on Date Month, which keeps 12 of 12 members.

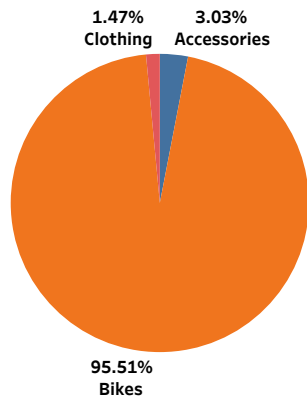
## Region-wise Sales



Map based on Longitude (generated) and Latitude (generated). Color shows details about Country. The marks are labeled by sum of Salesamount and Country. The data is filtered on Calendaryear, Continent, Productcategoryname, Productsubcategoryname, Date Month, Action (Continent,Country), Action (Customername), Action (Productname), Action (MONTH(Date)) and Action (Continent). The Calendaryear filter keeps 2021, 2022 and 2023. The Continent filter keeps Europe, North America and Oceania. The Productcategoryname filter keeps multiple members. The Productsubcategoryname filter keeps multiple members. The Date Month filter keeps 12 of 12 members. The Action (Continent,Country) filter keeps 6 members. The Action (Customername) filter keeps 18,470 members. The Action (Productname) filter keeps 295 members. The Action (MONTH(Date)) filter keeps 12 members. The Action (Continent) filter keeps 3 members. The view is filtered on Country, which keeps 6 of 6 members.

## Product Categories Vs Sales

23,162,069



Productcategoryname

Accessories

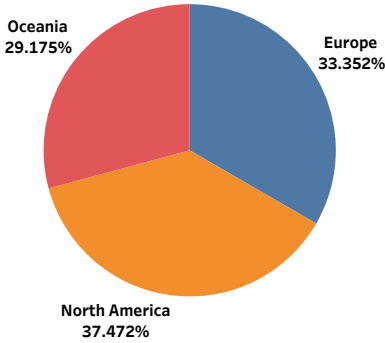
Bikes

Clothing

Components

% of Total Salesamount and Productcategoryname. Color shows details about Productcategoryname. Size shows sum of Salesamount. The marks are labeled by % of Total Salesamount and Productcategoryname. The data is filtered on Country, Calendaryear, Continent, Productsubcategoryname, Date Month, Action (Continent,Country), Action (Customername), Action (Productname), Action (MONTH(Date)) and Action (Continent). The Country filter keeps 6 of 6 members. The Calendaryear filter keeps 2021, 2022 and 2023. The Continent filter keeps Europe, North America and Oceania. The Productsubcategoryname filter keeps multiple members. The Date Month filter keeps 12 of 12 members. The Action (Continent,Country) filter keeps 6 members. The Action (Customername) filter keeps 18,470 members. The Action (Productname) filter keeps 295 members. The Action (MONTH(Date)) filter keeps 12 members. The Action (Continent) filter keeps 3 members. The view is filtered on Productcategoryname, which keeps Accessories, Bikes, Clothing and Components.

Continent-wise Sales



Salesamount

23,162,069

Continent

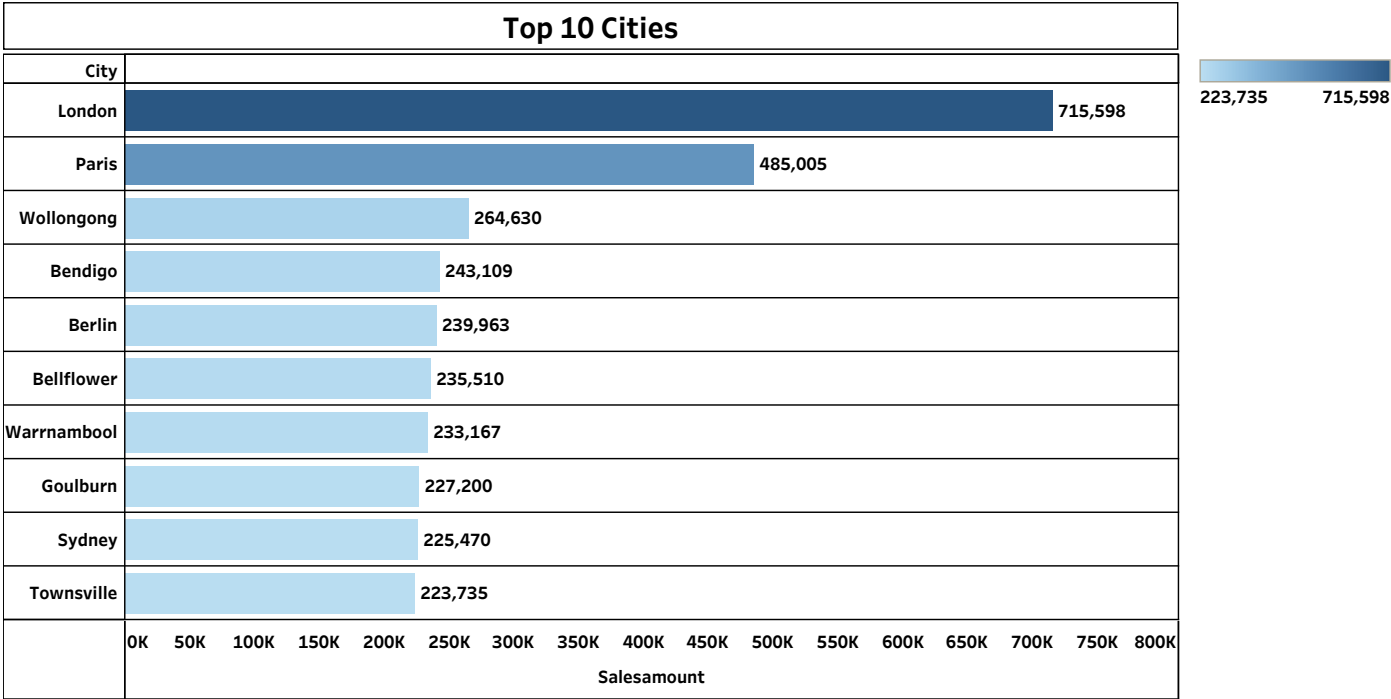
- Europe
- North America
- Oceania

Continent and % of Total Salesamount. Color shows details about Continent. Size shows sum of Salesamount. The marks are labeled by Continent and % of Total Salesamount. The data is filtered on Country, Calendaryear, Productcategoryname, Productsubcategoryname, Date Month, Action (Customername), Action (Productname) and Action (MONTH(Date)). The Country filter keeps 6 of 6 members. The Calendaryear filter keeps 2021, 2022 and 2023. The Productcategoryname filter keeps Accessories, Bikes, Clothing and Components. The Productsubcategoryname filter keeps multiple members. The Date Month filter keeps 12 of 12 members. The Action (Customername) filter keeps 18,470 members. The Action (Productname) filter keeps 295 members. The Action (MONTH(Date)) filter keeps 12 members. The view is filtered on Continent, which keeps Europe, North America and Oceania.

Sub Category-wise Sales	
-------------------------	--



Productsubcategoryname and % of Total Salesamount. Color shows sum of Salesamount. Size shows sum of Salesamount. The marks are labeled by Productsubcategoryname and % of Total Salesamount. The data is filtered on Calendaryear, Country, Continent, Productcategoryname, Date Month, Action (Continent,Country), Action (Customername), Action (Productname), Action (MONTH(Date)) and Action (Continent). The Calendaryear filter keeps 2021, 2022 and 2023. The Country filter keeps 6 of 6 members. The Continent filter keeps Europe, North America and Oceania. The Productcategoryname filter keeps Accessories, Bikes, Clothing and Components. The Date Month filter keeps 12 of 12 members. The Action (Continent,Country) filter keeps 6 members. The Action (Customername) filter keeps 18,470 members. The Action (Productname) filter keeps 295 members. The Action (MONTH(Date)) filter keeps 12 members. The Action (Continent) filter keeps 3 members. The view is filtered on Productsubcategoryname, which keeps 37 of 37 members.



Sum of Salesamount for each City. Color shows sum of Salesamount. The marks are labeled by sum of Salesamount. The data is filtered on Calendaryear, Country, Continent, Productcategoryname, Productsubcategoryname, Date Month, Action (Continent,Country), Action (Customername), Action (Productname), Action (MONTH(Date)) and Action (Continent). The Calendaryear filter keeps 2021, 2022 and 2023. The Country filter keeps 6 of 6 members. The Continent filter keeps Europe, North America and Oceania. The Productcategoryname filter keeps Accessories, Bikes, Clothing and Components. The Productsubcategoryname filter keeps 37 of 37 members. The Date Month filter keeps 12 of 12 members. The Action (Continent,Country) filter keeps 6 members. The Action (Customername) filter keeps 18,470 members. The Action (Productname) filter keeps 295 members. The Action (MONTH(Date)) filter keeps 12 members. The Action (Continent) filter keeps 3 members. The view is filtered on City, which has multiple members selected.



## Summary

Total Budget	Total Sales	No.of Customers	No.of Products
33,720,000	23,162,069	18,484	397

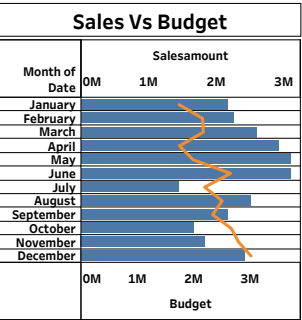
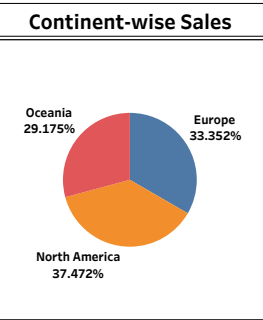
Total Budget, Total Sales, No.of Customers and No.of Products. The data is filtered on Country, Calendaryear, Continent, Productcategoryname, Productsubcategoryname, Date Month, Action (Continent,Country), Action (Customername), Action (Productname), Action (MONTH(Date)) and Action (Continent). The Country filter keeps multiple members. The Calendaryear filter keeps multiple members. The Continent filter keeps Null, Europe, North America and Oceania. The Productcategoryname filter keeps multiple members. The Productsubcategoryname filter keeps multiple members. The Date Month filter keeps 13 of 13 members. The Action (Continent,Country) filter keeps 7 members. The Action (Customername) filter keeps 18,471 members. The Action (Productname) filter keeps 296 members. The Action (MONTH(Date)) filter keeps 13 members. The Action (Continent) filter keeps 4 members.

Bike Haven Sales Dashboard

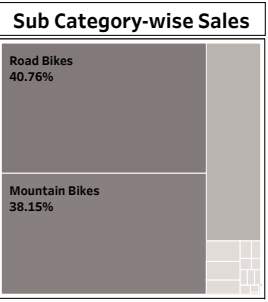
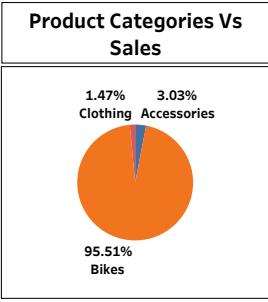
Total Budget	Total Sales	No.of Customers	No.of Products
33,720,000	23,162,069	18,484	397

Top 10 Products	
Productname	
Mountain-200..	1,422,648
Mountain-200..	1,410,272
Mountain-200..	1,378,820
Mountain-200..	1,336,314
Mountain-200..	1,315,357
Mountain-200..	1,290,577
Road-250 Bla..	806,392
Road-250 Red..	778,992
Road-250 Bla..	765,379
Road-250 Bla..	689,635
	0M 1M 2M
Salesamount	

Top 10 Customers	
Customern..	
Maurice M ..	12,910
Janet Munoz	12,489
Katrina K Ta..	12,240
Frank Vazq..	11,705
Ronald Kap..	11,633
Colleen Goel	11,603
Lisa Cai	11,469
Lacey C Zhe..	11,248
Jordan C Tu..	11,201
Larry Munoz	11,068
	0K 5K 10K 15K
Salesamount	



Country	All
Calendarye..	All
Top N Customers	10
Top N Cities	10
Continent	All
Productcategoryname	All
Productsubcategoryname	All
Top N Products	10
Month	All
Measure Names	Total Budget Total Sales
Download PDF	



Top 10 Cities	
City	
London	715,598
Paris	
Wollongong	264,630
Bendigo	243,109
Berlin	239,963
Bellflower	235,510
Warrnambool	233,167
Goulburn	227,200
Sydney	225,470
Townsville	223,735
	0K 500K 1000K
Salesamount	

