

Financial Analysis Dashboard

9

Count of Country

3264

Count of Products

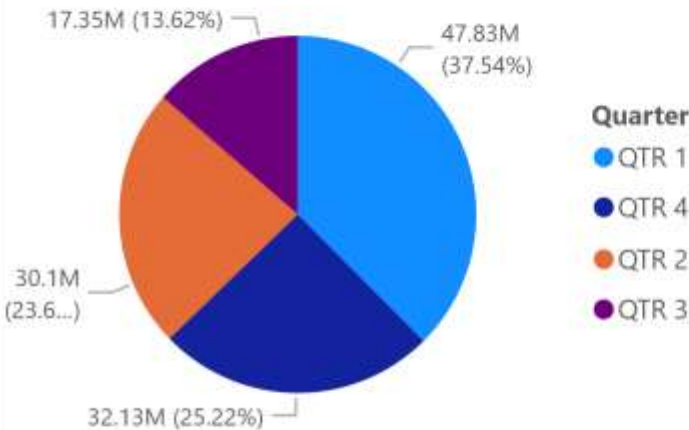
127.41M

Sum of Revenue (USD)

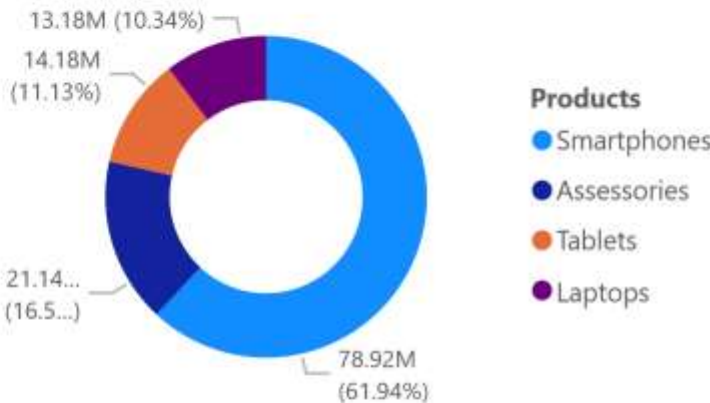
39.04K

Average of Revenue (USD)

Sum of Revenue (USD) by Quarter



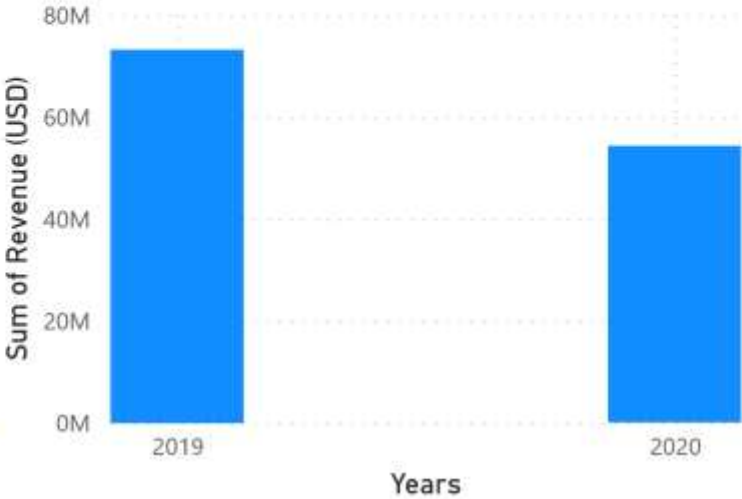
Sum of Revenue (USD) by Products



Sum of Revenue (USD) and Average of Revenue (USD) by Month



Sum of Revenue (USD) by Years



Region

- ☐ Asia
- ☐ U.K.
- ☐ U.S.A.

Sales Reps	Region	Sum of Revenue (USD)
Aaron C.	Asia	21,63,330.71
Andrew T.	Asia	2,09,20,686.97
Bryan K.	U.S.A.	82,73,187.89
Claire P.	U.K.	69,30,946.28
Dennis C.	Asia	86,49,488.06
Edson L.	Asia	34,53,300.71
Emma J.	U.S.A.	22,00,990.77
George C.	U.S.A.	61,47,842.04
Jansen B.	U.K.	1,37,43,773.06
Jason W.	Asia	83,13,976.45
Louis N.	Asia	1,90,08,610.84
Michelle L.	Asia	33,84,749.78
Simon W.	U.K.	31,12,132.04
Toshiro T.	Asia	39,19,573.19
Trevor P.	U.K.	83,52,822.38
Winnie C.	Asia	56,32,002.98
Yui M.	Asia	32,06,644.79
Total		12,74,14,058.93