

Profit  
16.89M

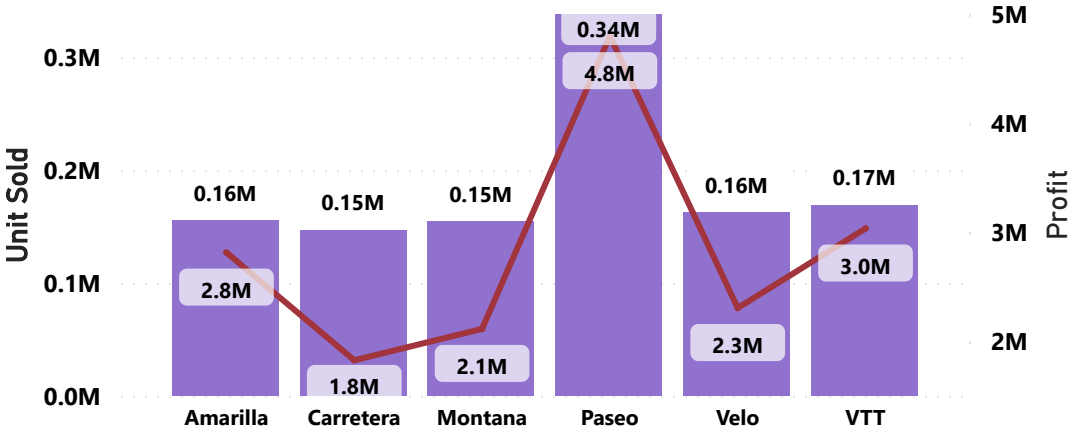
MICROSOFT FINANCIAL DASHBOARD

Unit Sold  
1.13M

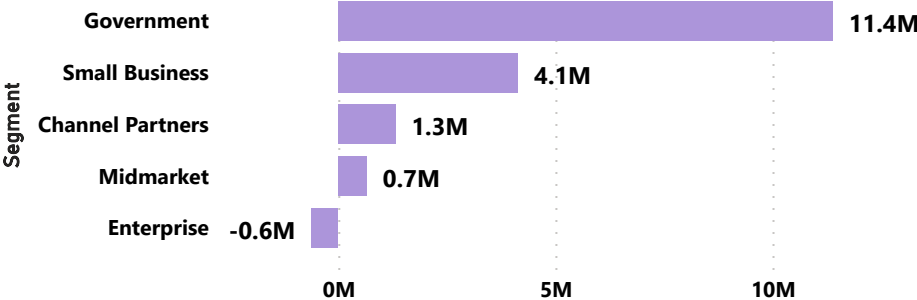
Gross Sales  
127.93M

Unit Sold and Profit by Product

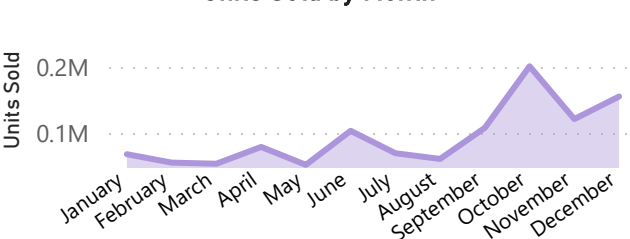
Unit Sold Profit



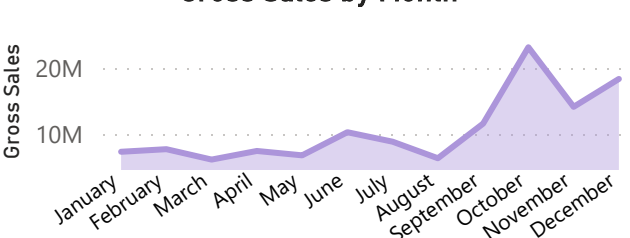
Profit by Segment



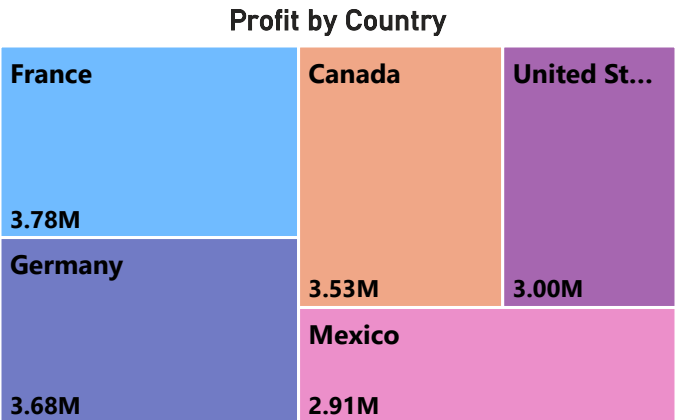
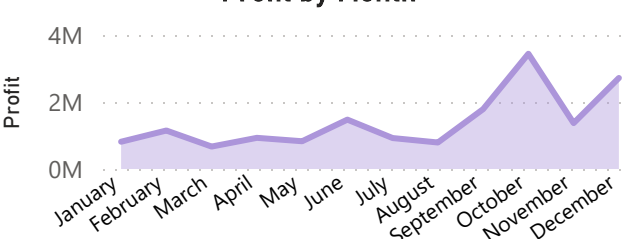
Units Sold by Month



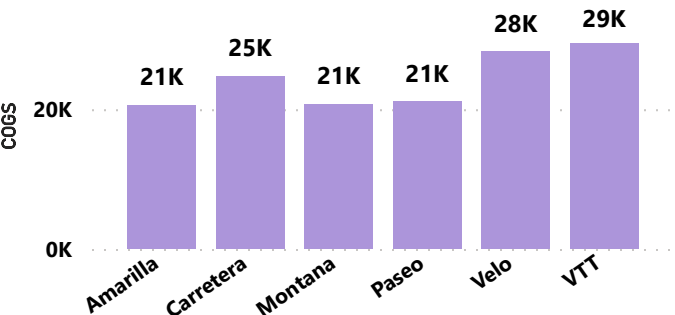
Gross Sales by Month



Profit by Month



COGS by Product



Product	January	February	March	April	May	June	July	August	September	October	November	December	Total
VTT	71,854.82	385,285.00	9,699.56	252,576.90	40,737.66	32,039.56	25,720.00	431,872.00	498,301.08	771,803.75	-3,160.45	517,878.14	3,034,608.02
Velo	33,366.28	-20,943.75	55,917.36	89,802.30	23,387.31	385,862.35	333,606.00	71,311.45	11,556.90	1,079,709.31	85,740.28	156,676.68	2,305,992.47
Paseo	391,609.34	91,362.40	47,876.05	160,125.30	403,172.83	622,671.81	433,175.49	64,795.98	222,557.12	323,605.99	1,106,605.22	929,880.43	4,797,437.95
Montana	293,968.40	7,220.82	35,667.90	337,205.50	353,733.16	115,545.32	44,378.65	162,685.90	364,726.62	266,049.36	55,395.43	78,177.82	2,114,754.88
Carretera	58,392.40	62,347.92	381,527.00	24,140.18	39,864.60	190,785.75	60,198.00	-46,515.31	53,872.32	315,991.72	49,675.27	636,525.04	1,826,804.89
Amarilla	-35,162.55	623,275.00	139,179.00	66,134.40	-32,255.50	126,849.03	26,787.54	106,916.40	635,721.23	682,620.89	75,846.75	398,191.87	2,814,104.06
Total	814,028.68	1,148,547.39	669,866.87	929,984.57	828,640.06	1,473,753.82	923,865.68	791,066.42	1,786,735.27	3,439,781.02	1,370,102.50	2,717,329.98	16,893,702.26