

**[NDRD-12] Verify if information screen is displayed in the "My account" area**

Created: 01/Nov/23 10:06 PM - Updated: 09/Nov/23 12:13 PM - Resolved: 07/Nov/23 9:47 PM

Status: Done
Project: Andrada_Pricop_TMTA12
Component/s: None
Fix Version/s: None

Type:	Test	Priority:	Medium
Reporter:	IT Factory	Assignee:	IT Factory
Resolution:	Done	Votes:	0
Labels:	None		
Original Estimate:	Not Specified		
Remaining Estimate:	Not Specified		
Time Spent:	Not Specified		

Description

Preconditions:

1. Redmi website page is up and running
2. An account is created

Test Step	Test Data	Expected Result
1. Access Redmine webpage: https://www.redmine.org/login		Redmine webpage is loaded
2. Log in with an existing account	user: pricop.andrada_a@yahoo.com Password: croisantT6	The user is logged in
3. Access My account menu		Information screen is displayed

Attachments**My account**

Information

First name *

Last name *

Email *

Language

Two-factor authentication [Enable authenticator app](#)

IRC nick

386441678_860489538761070_2112862942719343066_n.png (24 kB)

Links

Relates			
<i>relates to</i>	NDRD-7	Information	Backlog



[NDRD-14] Verify if first name field is displayed in Information screen from My account menu

Created: 01/Nov/23 11:22 PM - Updated: 09/Nov/23 12:13 PM - Resolved: 08/Nov/23 5:40 PM

Status: Done
Project: Andrada_Pricop_TMTA12
Component/s: None
Fix Version/s: None

Type:	Test	Priority:	Medium
Reporter:	IT Factory	Assignee:	IT Factory
Resolution:	Done	Votes:	0
Labels:	None		
Original Estimate:	Not Specified		
Remaining Estimate:	Not Specified		
Time Spent:	Not Specified		

Description

Preconditions:

1. Redmi website page is up and running
2. An account is connected

Test Step	Test Data	Expected Result
1. Access Redmine webpage: https://www.redmine.org/login		Redmine webpage is loaded
2. Log in with existing account	user: pricop.andrada_a@yahoo.com Password: croisantT6	The user is logged in
3. Access My account menu		First name field is displayed in Information screen
4.		

Links

Relates

relates to [NDRD-7](#) Information Backlog



[NDRD-15] Verify if first name field is displayed as mandatory in Information screen from My account menu

Created: 06/Nov/23 10:55 PM - Updated: 08/Nov/23 5:51 PM

Status:	In Progress
Project:	Andrada_Pricop_TMTA12
Component/s:	None
Fix Version/s:	None

Type:	Test	Priority:	Medium
Reporter:	IT Factory	Assignee:	IT Factory
Resolution:	Unresolved	Votes:	0
Labels:	None		
Original Estimate:	Not Specified		
Remaining Estimate:	Not Specified		
Time Spent:	Not Specified		

Description

Preconditions:

1. Redmi website page is up and running
2. An account is connected

Test Step	Test Data	Expected Result
1. Access Redmine webpage: https://www.redmine.org/login		Redmine webpage is loaded
2. Log in with existing account	user: pricop.andrada_a@yahoo.com Password: croisantT6	The user is logged in
3. Access My account menu		First name field is displayed as mandatory in Information screen

Attachments

Information

First name *

Pop

Last name *

Andrada

Email *

pricop.andrada_a@yahoo.com

Language

(auto)

Two-factor authentication

Enable authenticator app

IRC nick

Save

345838878_346731351185918_7269892043272000774_n.png (17 kB)

Links			
Relates			
relates to	NDRD-26	First name field is not displayed as mandatory in Information screen from My account menu	In Progress
relates to	NDRD-7	Information	Backlog



[NDRD-16] Verify if first name can be updated when pressing save button from Information screen

Created: 06/Nov/23 11:02 PM - Updated: 08/Nov/23 5:35 PM - Resolved: 08/Nov/23 5:35 PM

Status:	Done
Project:	Andrada_Pricop_TMTA12
Component/s:	None
Fix Version/s:	None

Type:	Test	Priority:	Medium
Reporter:	IT Factory	Assignee:	IT Factory
Resolution:	Done	Votes:	0
Labels:	None		
Original Estimate:	Not Specified		
Remaining Estimate:	Not Specified		
Time Spent:	Not Specified		

Description

Preconditions:

1. Redmi website page is up and running
2. An account is connected

Test Step	Test Data	Expected Result
1. Access Redmine webpage: https://www.redmine.org/login		Redmine webpage is loaded
2. Log in as admin user	user: pricop.andrada_a@yahoo.com Password: croisantT6	The user is logged in
3. Access My account menu		First name field is displayed in Information screen
4. Add new first name	first name: Pop	
5. Press save button from My account page		Account was successfully updated

Links

Relates

relates to [NDRD-7](#) Information Backlog



[NDRD-17] Verify if when mandatory fields are blank user data from Information screen can not be edited

Created: 06/Nov/23 11:29 PM - Updated: 08/Nov/23 5:36 PM - Resolved: 08/Nov/23 5:36 PM

Status:	Done
Project:	Andrada_Pricop_TMTA12
Component/s:	None
Fix Version/s:	None

Type:	Test	Priority:	Medium
Reporter:	IT Factory	Assignee:	IT Factory
Resolution:	Done	Votes:	0
Labels:	None		
Original Estimate:	Not Specified		
Remaining Estimate:	Not Specified		
Time Spent:	Not Specified		

Description

Preconditions:

1. Redmi website page is up and running
2. An account is connected

Test Step	Test Data	Expected Result
1. Access Redmine webpage: https://www.redmine.org/login		Redmine webpage is loaded
2. Log in as admin user	user: pricop.andrada_a@yahoo.com Password: croisantT6	The user is logged in
3. Access My account menu		Information screen is displayed and contains the fields shown in the User Guide from Business documentation: -First name -Last name -Email - Language -Two-factor authentication
4. Leave mandatory fields from Information screen empty		
5. Press on save button from My account page		User data from Information screen can not be edited and an error message should be displayed indicating that mandatory fields shouldn't be empty

Attachments



- Email cannot be blank
- First name cannot be blank
- Last name cannot be blank

Information

First name *

Last name *

Email *

Language

Two-factor authentication [Enable authenticator app](#)

IRC nick

Save

385538763_6871641952916486_6858214485307998674_n.png (25 kB)

Links

Relates

relates to

[NDRD-7](#)

Information

Backlog



[NDRD-18] Check if when email field data doesn't follow the required format user data from Information screen can not be edited

Created: 07/Nov/23 12:01 AM - Updated: 08/Nov/23 5:41 PM - Resolved: 08/Nov/23 5:41 PM

Status:	Done
Project:	Andrada_Pricop_TMTA12
Component/s:	None
Fix Version/s:	None

Type:	Test	Priority:	Medium
Reporter:	IT Factory	Assignee:	IT Factory
Resolution:	Done	Votes:	0
Labels:	None		
Original Estimate:	Not Specified		
Remaining Estimate:	Not Specified		
Time Spent:	Not Specified		

Description

Preconditions:

1. Redmi website page is up and running
2. An account is connected

Test Step	Test Data	Expected Result
1. Access Redmine webpage: https://www.redmine.org/login		Redmine webpage is loaded
2. Log in as admin user	user: pricop.andrada_a@yahoo.com Password: croisantT6	The user is logged in
3. Access My account menu		Information screen is displayed and contains the fields shown in the User Guide from Business documentation: -First name -Last name -Email - Language -Two-factor authentication
4. Add into email field a different format, any other than the required one	Email: pricop.andrada_a	
5. Press on save button from My account page		User data from Information screen can not be edited and an error message should be displayed indicating that "Email is invalid"

Attachments



- Email is invalid

Information

First name *

Last name *

Email *

Language

Two-factor authentication [Enable authenticator app](#)

IRC nick

Save

380473649_696638952432206_1057478680874536116_n.png (22 kB)

Links

Relates

relates to

[NDRD-7](#)

Information

Backlog



[NDRD-19] Verify if Language drop down from Information screen has all possible options

Created: 07/Nov/23 12:30 AM - Updated: 08/Nov/23 1:47 PM

Status:	In Progress
Project:	Andrada_Pricop_TMTA12
Component/s:	None
Fix Version/s:	None

Type:	Test	Priority:	Medium
Reporter:	IT Factory	Assignee:	IT Factory
Resolution:	Unresolved	Votes:	0
Labels:	None		
Original Estimate:	Not Specified		
Remaining Estimate:	Not Specified		
Time Spent:	Not Specified		

Description

Preconditions:

1. Redmi website page is up and running
2. An account is connected

Test Step	Test Data	Expected Result
1. Access Redmine webpage: https://www.redmine.org/login		Redmine webpage is loaded
2. Log in with existing account	user: pricop.andrada_a@yahoo.com Password: croisantT6	The user is logged in
3. Access My account menu		Information screen is displayed and contains the fields shown in the User Guide from Business documentation: -First name -Last name -Email - Language -Two-factor authentication
4. Press on Language drop down arrow from Information screen		Language drop down has all possible options

Attachments

Information

First name *Pricop

Last name *Andrada

Email *pricop.andrada_a@123

Language (auto)

Two-factor authentication (auto)

IRC nick

Save

Albanian (Shqip)

Arabic (عربي)

Azerbaijani (Azeri)

Basque (Euskara)

Bosnian (Bosanski)

Bulgarian (Български)

Catalan (Català)

Chinese/Simplified (简体中文)

Chinese/Traditional (繁體中文)

Croatian (Hrvatski)

Czech (Čeština)

Danish (Dansk)

Dutch (Nederlands)

English

English (British)

Estonian (Eesti)

Finnish (Suomi)

French (Français)

Galician (Galego)

German (Deutsch)

Greek (Ελληνικά)

Hebrew (עברית)

368228181_2023581364691091_1657174829729867550_n.png (54 kB)

Links			
Relates			
relates to	NDRD-25	Language drop down from Information screen doesn't contain all possible options	In Progress
relates to	NDRD-25	Language drop down from Information screen doesn't contain all possible options	In Progress
relates to	NDRD-7	Information	Backlog



[NDRD-20] Verify if when setting Language field from Information screen to "auto" the default language for the website is English

Created: 07/Nov/23 1:22 AM - Updated: 08/Nov/23 5:41 PM - Resolved: 08/Nov/23 5:41 PM

Status: Done
Project: Andrada_Pricop_TMTA12
Component/s: None
Fix Version/s: None

Type:	Test	Priority:	Medium
Reporter:	IT Factory	Assignee:	IT Factory
Resolution:	Done	Votes:	0
Labels:	None		
Original Estimate:	Not Specified		
Remaining Estimate:	Not Specified		
Time Spent:	Not Specified		

Description

Preconditions:

1. Redmi website page is up and running
2. An account is connected

Test Step	Test Data	Expected Result
1. Access Redmine webpage: https://www.redmine.org/login		Redmine webpage is loaded
2. Log in as admin user	user: pricop.andrada_a@yahoo.com Password: croisantT6	The user is logged in
3. Access My account menu		Information screen is displayed and contains the fields shown in the User Guide from Business documentation: -First name -Last name -Email -Language -Two-factor authentication
4. Press on Language drop down arrow from Information screen		Language drop down has all possible options
5. Select "(auto)" option from drop down list		
6. Press save button from My account page		The default language for the website is English

Links

Blocks

is blocked by

[NDRD-7](#)

Information

Backlog

**[NDRD-21] Check if email notification drop down has all possible options**

Created: 07/Nov/23 1:44 AM - Updated: 08/Nov/23 1:52 PM - Resolved: 07/Nov/23 9:47 PM

Status: Done
Project: Andrada_Pricop_TMATA12
Component/s: None
Fix Version/s: None

Type:	Test	Priority:	Medium
Reporter:	IT Factory	Assignee:	IT Factory
Resolution:	Done	Votes:	0
Labels:	None		
Original Estimate:	Not Specified		
Remaining Estimate:	Not Specified		
Time Spent:	Not Specified		

Description

Preconditions:

1. Redmi website page is up and running
2. An account is connected

Test Step	Test Data	Expected Result
1. Access Redmine webpage: https://www.redmine.org/login		Redmine webpage is loaded
2. Log in with existing account	user: pricop.andrada_a@yahoo.com Password: croisantT6	The user is logged in
3. Access My account menu		Email notification screen is displayed
4. Press on drop down arrow from Email notification screen		Email notification drop down contains all possible options shown in the User guide from the business documentation: -For all events in all my projects; -Only for tasks that I observe or work on; -Only for tasks I'm responsible for; -Only for tasks that I have created; -No events

Attachments

Email notifications

Only for things I watch or I'm involved in

For any event on all my projects

Only for things I watch or I'm involved in

Only for things I watch or I am assigned to

Only for things I watch or I am the owner of

No events

370314355_770117714877846_679424665302597066_n.png (20 kB)

Links

Relates			
<i>relates to</i>	NDRD-8	Email notifications	Backlog



[NDRD-22] Check if email notification screen contains the two options regarding notifications preferences

Created: 07/Nov/23 10:19 AM - Updated: 08/Nov/23 5:35 PM - Resolved: 07/Nov/23 9:48 PM

Status: Done
Project: Andrada_Pricop_TMTA12
Component/s: None
Fix Version/s: None

Type:	Test	Priority:	Medium
Reporter:	IT Factory	Assignee:	IT Factory
Resolution:	Done	Votes:	0
Labels:	None		
Original Estimate:	Not Specified		
Remaining Estimate:	Not Specified		
Time Spent:	Not Specified		

Description

Preconditions:

1. Redmi website page is up and running
2. An account is connected

Test Step	Test Data	Expected Result
1. Access Redmine webpage: https://www.redmine.org/login		Redmine webpage is loaded
2. Log in with existing account	User: pricop.andrada_a@yahoo.com Password: croisantT6	The user is logged in
3. Access My account menu		Email notification screen is displayed and contains the two options regarding notifications preferences shown in the User Guide from Business documentation: -also notify me about issues with a priority of hoch or higher; -I don't want to be notified about changes that I make myself
4.		

Attachments

Email notifications

Only for things I watch or I'm involved in

☐ Also notify me about issues with a priority of *high* or higher

☐ I don't want to be notified of changes that I make myself

368048962_796983102226254_1160841060719763664_n.png (15 kB)

Links

Relates

relates to

[NDRD-8](#)

Email notifications

Backlog



[NDRD-23] Verify if a check box from email notification screen is displayed next to each option regarding email notifications preferences

Created: 07/Nov/23 10:49 AM - Updated: 08/Nov/23 1:54 PM - Resolved: 07/Nov/23 9:47 PM

Status: Done
Project: Andrada_Pricop_TMTA12
Component/s: None
Fix Version/s: None

Type:	Test	Priority:	Medium
Reporter:	IT Factory	Assignee:	IT Factory
Resolution:	Done	Votes:	0
Labels:	None		
Original Estimate:	Not Specified		
Remaining Estimate:	Not Specified		
Time Spent:	Not Specified		

Description

Preconditions:

1. Redmi website page is up and running
2. An account is connected

Test Step	Test Data	Expected Result
1. Access Redmine webpage: https://www.redmine.org/login		Redmine webpage is loaded
2. Log in with existing account	user: pricop.andrada_a@yahoo.com Password: croisantT6	The user is logged in
3. Access My account menu		Information screen is displayed and contains a check box next to each option regarding email notifications preferences
4.		

Attachments

Email notifications

Only for things I watch or I'm involved in



- ☐ Also notify me about issues with a priority of *high* or higher
- ☐ I don't want to be notified of changes that I make myself

386856334_758174989470088_6579468585796650988_n.png (12 kB)

Links			
Relates			
relates to	NDRD-8	Email notifications	Backlog



[NDRD-24] Verify if when leaving the check boxes from Email notifications unchecked the account is updated

Created: 07/Nov/23 4:43 PM - Updated: 07/Nov/23 9:47 PM - Resolved: 07/Nov/23 9:47 PM

Status:	Done
Project:	Andrada_Pricop_TMTA12
Component/s:	None
Fix Version/s:	None

Type:	Test	Priority:	Medium
Reporter:	IT Factory	Assignee:	IT Factory
Resolution:	Done	Votes:	0
Labels:	None		
Original Estimate:	Not Specified		
Remaining Estimate:	Not Specified		
Time Spent:	Not Specified		

Description

Preconditions:

1. Redmi website page is up and running
2. An account is connected

Test Step	Test Data	Expected Result
1. Access Redmine webpage: https://www.redmine.org/login		Redmine webpage is loaded
2. Log in with existing account	user: pricop.andrada_a@yahoo.com Password: croisantT6	User is logged in
3. Access My account menu		Email notifications screen is displayed and contains all the information shown in user guide from business documentation
4. Leave the two check boxes from Email notifications screen empty		
5. Press save button from My account page		A message: "Account was successfully updated" is displayed

Links

Relates

relates to [NDRD-8](#) Email notifications Backlog

**[NDRD-27] Check if "change password" icon is displayed in My account page**

Created: 07/Nov/23 9:53 PM - Updated: 08/Nov/23 5:38 PM - Resolved: 08/Nov/23 5:38 PM

Status:	Done
Project:	Andrada_Pricop_TMTA12
Component/s:	None
Fix Version/s:	None

Type:	Test	Priority:	Medium
Reporter:	IT Factory	Assignee:	IT Factory
Resolution:	Done	Votes:	0
Labels:	None		
Original Estimate:	Not Specified		
Remaining Estimate:	Not Specified		
Time Spent:	Not Specified		

Description

Preconditions:

1. Redmi website page is up and running
2. An account is connected

Test Step	Test Data	Expected Result
1. Access Redmine webpage: https://www.redmine.org/login		Redmine webpage is loaded
2. Log in with existing account	user: pricop.andrada_a@yahoo.com Password: croisantT6	The user is logged in
3. Access My account menu		My account page is loading successfully and contains "change password" icon

Attachments[Change password](#)

368002198_177317835447312_6280215336850156694_n.png (2 kB)

Links**Relates**

relates to

[NDRD-11](#)

Password

Backlog



[NDRD-29] Check if when pressing on "change password" icon from My account page, change password page is loading

Created: 07/Nov/23 10:32 PM - Updated: 08/Nov/23 5:35 PM - Resolved: 08/Nov/23 5:35 PM

Status: Done
Project: Andrada_Pricop_TMTA12
Component/s: None
Fix Version/s: None

Type:	Test	Priority:	Medium
Reporter:	IT Factory	Assignee:	IT Factory
Resolution:	Done	Votes:	0
Labels:	None		
Original Estimate:	Not Specified		
Remaining Estimate:	Not Specified		
Time Spent:	Not Specified		

Description

Preconditions:

1. Redmi website page is up and running
2. An account is connected

Test Step	Test Data	Expected Result
1. Access Redmine webpage: https://www.redmine.org/login		Redmine webpage is loaded
2. Log in with existing account	user: pricop.andrada_a@yahoo.com Password: croisantT6	The user is logged in
3. Access My account menu		My account page is loading successfully and contains "change password" icon
4. Press on "change password" icon from My account page		Change password page is loading

Links

Relates

relates to [NDRD-11](#) Password Backlog



[NDRD-30] Check if a user without admin role can set a new password containing less than 8 characters from My account page=>Change password

Created: 07/Nov/23 11:04 PM - Updated: 08/Nov/23 9:27 PM

Status: In Progress
Project: Andrada_Pricop_TMTA12
Component/s: None
Fix Version/s: None

Type:	Test	Priority:	Medium
Reporter:	IT Factory	Assignee:	IT Factory
Resolution:	Unresolved	Votes:	0
Labels:	None		
Original Estimate:	Not Specified		
Remaining Estimate:	Not Specified		
Time Spent:	Not Specified		

Description

Preconditions:

1. Redmi website page is up and running
2. An account is connected

Test Step	Test Data	Expected Result
1. Access Redmine webpage: https://www.redmine.org/login		Redmine webpage is loaded
2. Log with existing account	user: pricop.andrada_a@yahoo.com Password: croisantT6	The user is logged in
3. Access My account menu		My account page is loading successfully
4. Press on "change password" icon from My account page		Change password page is loaded
5. Putt the current password in "password" field	password: croisantT6	
6. Set a new password in: "new password" and "confirmation" fields with a length less than 8 characters	new password: 43abc confirmation: 43abc	
7. Press on "apply" button from My account-change password		"Password is too short (minimum is 8 characters)" message should be displayed

Links

Relates

relates to	NDRD-32	A user without admin role can set a new password with a length less than 8 characters from My account page=>Change password	In Progress
relates to	NDRD-32	A user without admin role can set a new password with a length less than 8 characters from My account page=>Change password	In Progress
relates to	NDRD-11	Password	Backlog



[NDRD-31] Check if hide/show icon functionality from password field from My account-"change password" is working properly

Created: 07/Nov/23 11:25 PM - Updated: 08/Nov/23 5:37 PM - Resolved: 08/Nov/23 5:37 PM

Status: Done
Project: Andrada_Pricop_TMTA12
Component/s: None
Fix Version/s: None

Type:	Test	Priority:	Medium
Reporter:	IT Factory	Assignee:	IT Factory
Resolution:	Done	Votes:	0
Labels:	None		
Original Estimate:	Not Specified		
Remaining Estimate:	Not Specified		
Time Spent:	Not Specified		

Description


Preconditions:

1. Redmi website page is up and running
2. An account is connected

Test Step	Test Data	Expected Result
1. Access Redmine webpage: https://www.redmine.org/login		Redmine webpage is loaded
2. Log with existing account	user: pricop.andrada_a@yahoo.com Password: croisantT6	The user is logged in
3. Access My account menu		My account page is loading successfully
4. Press on "change password" icon from My account page		Change password page is loaded
5. Putt the current password in "password" field	password: croisantT6	hide/show icon is displayed
6. Press on hide/show icon from password field from My account-change password		hide/show icon is working properly

Attachments

Change password

Password * 


New password *
Must be at least 8 characters long.

Confirmation *

Apply

387413999_661258426077114_6978839524497678990_n.png (16 kB)

Change password

Password * 

New password *
Must be at least 8 characters long.

Confirmation *

Apply

387472061_1151285355848440_6406441370957019874_n.png (16 kB)

Links

Blocks

is blocked by

[NDRD-11](#)

Password

Backlog



[NDRD-33] Check if "E-mails" icon is displayed in My account page

Created: 08/Nov/23 5:00 PM - Updated: 08/Nov/23 5:17 PM

Status:	In Progress
Project:	Andrada_Pricop_TMTA12
Component/s:	None
Fix Version/s:	None

Type:	Test	Priority:	Medium
Reporter:	IT Factory	Assignee:	IT Factory
Resolution:	Unresolved	Votes:	0
Labels:	None		
Original Estimate:	Not Specified		
Remaining Estimate:	Not Specified		
Time Spent:	Not Specified		

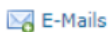
Description

Preconditions:

1. Redmi website page is up and running
2. An account is connected

Test Step	Test Data	Expected Result
1. Access Redmine webpage: https://www.redmine.org/login		Redmine webpage is loaded
2. Log with existing account	user: pricop.andrada_a@yahoo.com Password: croisantT6	The user is logged in
3. Access My account menu		My account page is loading successfully and contains E-mails icon

Attachments



E-Mails

371517504_355896110252053_6886113066506764665_n.png (2 kB)

Links

Relates

relates to	NDRD-34	"E-mails" icon is not displayed in My account page	In Progress
relates to	NDRD-34	"E-mails" icon is not displayed in My account page	In Progress
relates to	NDRD-9	Email address	Backlog



[NDRD-35] Check if user is redirected to Email address page when pressing on "E-mails" icon from in My account page

Created: 08/Nov/23 5:15 PM - Updated: 08/Nov/23 5:34 PM

Status: In Progress
Project: Andrada_Pricop_TMTA12
Component/s: None
Fix Version/s: None

Type:	Test	Priority:	Medium
Reporter:	IT Factory	Assignee:	IT Factory
Resolution:	Unresolved	Votes:	0
Labels:	None		
Original Estimate:	Not Specified		
Remaining Estimate:	Not Specified		
Time Spent:	Not Specified		

Description

Preconditions:

1. Redmi website page is up and running
2. An account is connected

Test Step	Test Data	Expected Result
1. Access Redmine webpage: https://www.redmine.org/login		Redmine webpage is loaded
2. Log with existing account	user: pricop.andrada_a@yahoo.com Password: croisantT6	The user is logged in
3. Access My account menu		My account page is loading successfully and contains E-mails icon
4. Press on "E-mails icon" from My account page		User is redirected to Email page

Links

Relates

<i>relates to</i>	NDRD-36	User can't access Email address page	In Progress
<i>relates to</i>	NDRD-36	User can't access Email address page	In Progress

Blocks

<i>is blocked by</i>	NDRD-9	Email address	Backlog
----------------------	------------------------	---------------	---------



[NDRD-37] Check if "Font used for text areas" field drop down from My account page=>Preferences screen has all possible options

Created: 08/Nov/23 5:48 PM - Updated: 08/Nov/23 6:29 PM - Resolved: 08/Nov/23 6:29 PM

Status: Done
Project: Andrada_Pricop_TMTA12
Component/s: None
Fix Version/s: None

Type:	Test	Priority:	Medium
Reporter:	IT Factory	Assignee:	IT Factory
Resolution:	Done	Votes:	0
Labels:	None		
Original Estimate:	Not Specified		
Remaining Estimate:	Not Specified		
Time Spent:	Not Specified		

Description

Preconditions:

1. Redmi website page is up and running
2. An account is connected

Test Step	Test Data	Expected Result
1. Access Redmine webpage: https://www.redmine.org/login		Redmine webpage is loaded
2. Log in with existing account	user: pricop.andrada_a@yahoo.com Password: croisantT6	The user is logged in
3. Access My account menu		My account page is loading successfully and Preferences screen is displayed
4. Press on "Font used for text areas" field drop down from My account page=>Preferences screen		"Font used for text areas" field drop down from My account page=>Preferences screen has all possible options shown in User guide from business documentation: -default font -monospaced font -proportional font

Attachments

Preferences

Hide my email address

☒

Time zone

Display comments

In chronological order

Warn me when leaving a page with unsaved text

☒

Font used for text areas

Default font

Number of recently used projects in jump box

Default font

Monospaced font

Proportional font

Issue's history default tab

Notes

Code highlighting toolbar languages

c, cpp, csharp, css, diff, go, groovy, html, java, java script, objc, perl, php, python, r, ruby, sass, scala, shell, sql, swift, xml, yaml

371502470_708948847793083_2586466697756863096_n.png (43 kB)

Links

Relates

relates to

[NDRD-10](#)

Preferences

Backlog



[NDRD-38] Check if font text is changed when setting a proportional font from "Font used for text areas" drop down from My account page=>Preferences screen

Created: 08/Nov/23 6:07 PM - Updated: 08/Nov/23 6:27 PM

Status:	In Progress
Project:	Andrada_Pricop_TMATA12
Component/s:	None
Fix Version/s:	None

Type:	Test	Priority:	Medium
Reporter:	IT Factory	Assignee:	IT Factory
Resolution:	Unresolved	Votes:	0
Labels:	None		
Original Estimate:	Not Specified		
Remaining Estimate:	Not Specified		
Time Spent:	Not Specified		

Description

Preconditions:

1. Redmi website page is up and running
2. An account is connected

Test Step	Test Data	Expected Result
1. Access Redmine webpage: https://www.redmine.org/login		Redmine webpage is loaded
2. Log in with existing account	user: pricop.andrada_a@yahoo.com Password: croisantT6	The user is logged in
3. Access My account menu		My account page is loading successfully and Preferences screen is displayed
4. Press on "Font used for text areas" drop down from My account page=>Preferences screen		"Font used for text areas" drop down from My account page=>Preferences screen has all possible options shown in User guide from business documentation: -default font - monospaced font -proportional font
5. Choose "proportional font" option from My account page=>Preferences screen=>"Font used for text areas" drop down		
6. Press on Save button from My account page		"Account was successfully updated" message is displayed and font text was changed to proportional font

Links

Relates

<i>relates to</i>	NDRD-39	Font text is not changed when setting a proportional font from "Font used for text areas" drop down from My account page=>Preferences screen	In Progress
<i>relates to</i>	NDRD-39	Font text is not changed when setting a proportional font from "Font used for text areas" drop down from My account page=>Preferences screen	In Progress
<i>relates to</i>	NDRD-10	Preferences	Backlog



[NDRD-40] Check if when the new password is the same as the current one an error message is displayed on Change password page

Created: 08/Nov/23 9:26 PM - Updated: 09/Nov/23 12:23 PM - Resolved: 09/Nov/23 12:23 PM

Status: Done
Project: Andrada_Pricop_TMTA12
Component/s: None
Fix Version/s: None

Type:	Test	Priority:	Medium
Reporter:	IT Factory	Assignee:	IT Factory
Resolution:	Done	Votes:	0
Labels:	None		
Original Estimate:	Not Specified		
Remaining Estimate:	Not Specified		
Time Spent:	Not Specified		

Description

Preconditions:

1. Redmi website page is up and running
2. An account is connected

Test Step	Test Data	Expected Result
1. Access Redmine webpage: https://www.redmine.org/login		Redmine webpage is loaded
2. Log with existing account	user: pricop.andrada_a@yahoo.com Password: croisantT6	The user is logged in
3. Access My account menu		My account page is loading successfully
4. Press on "change password" icon from My account page		Change password page is loaded
5. Putt the current password in "password" field	password: croisantT6	
6. Set a new password in: "new password" and "confirmation" fields	new password: croisantT6 confirmation: croisantT6	
7. Press on "apply" button from My account=>change password		"The new password must be different from the current password" message should be displayed

Links

Relates

relates to [NDRD-11](#) Password Backlog



[NDRD-41] Check if when the "Confirmation" field password from change password page is different than the one from "New password" field, an error should be displayed

Created: 08/Nov/23 9:45 PM - Updated: 09/Nov/23 12:23 PM - Resolved: 09/Nov/23 12:23 PM

Status:	Done
Project:	Andrada_Pricop_TMTA12
Component/s:	None
Fix Version/s:	None

Type:	Test	Priority:	Medium
Reporter:	IT Factory	Assignee:	IT Factory
Resolution:	Done	Votes:	0
Labels:	None		
Original Estimate:	Not Specified		
Remaining Estimate:	Not Specified		
Time Spent:	Not Specified		

Description

Preconditions:

1. Redmi website page is up and running
2. An account is connected

Test Step	Test Data	Expected Result
1. Access Redmine webpage: https://www.redmine.org/login		Redmine webpage is loaded
2. Log with existing account	user: pricop.andrada_a@yahoo.com Password: croisantT6	The user is logged in
3. Access My account menu		My account page is loading successfully
4. Press on "change password" icon from My account page		Change password page is loaded
5. Putt the current password in "password" field	password: croisantT6	
6. Set a new password in: "new password" and "confirmation" fields	new password: abcd12345 confirmation: abcd11111	
7. Press on "apply" button from My account=>change password		"Password doesn't match confirmation" message should be displayed