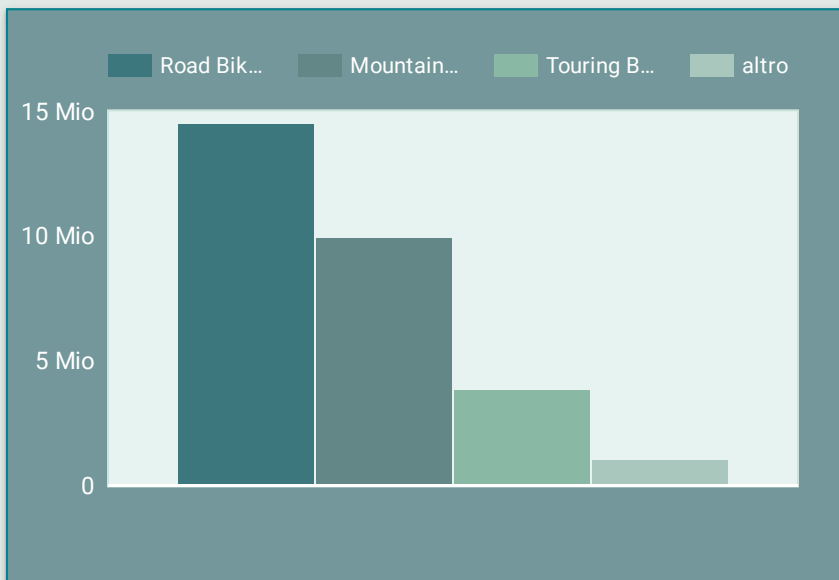
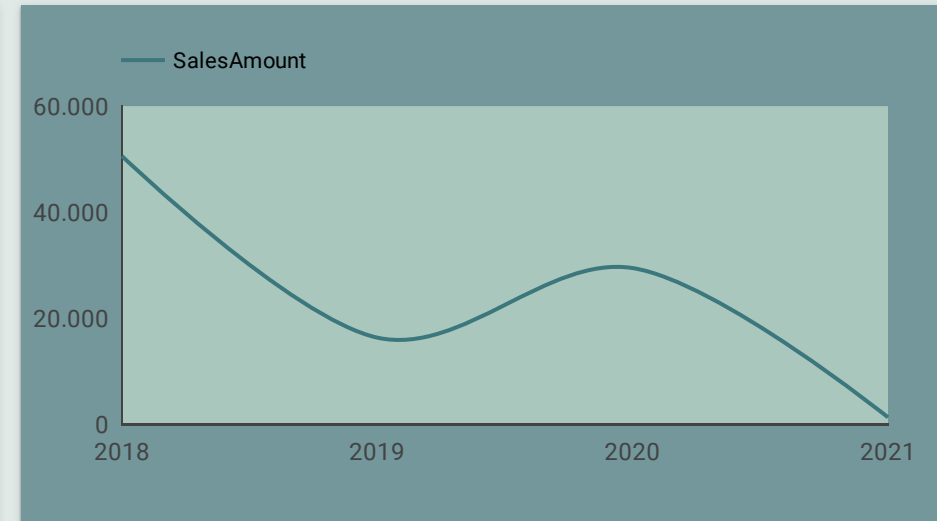




FactInternetSales



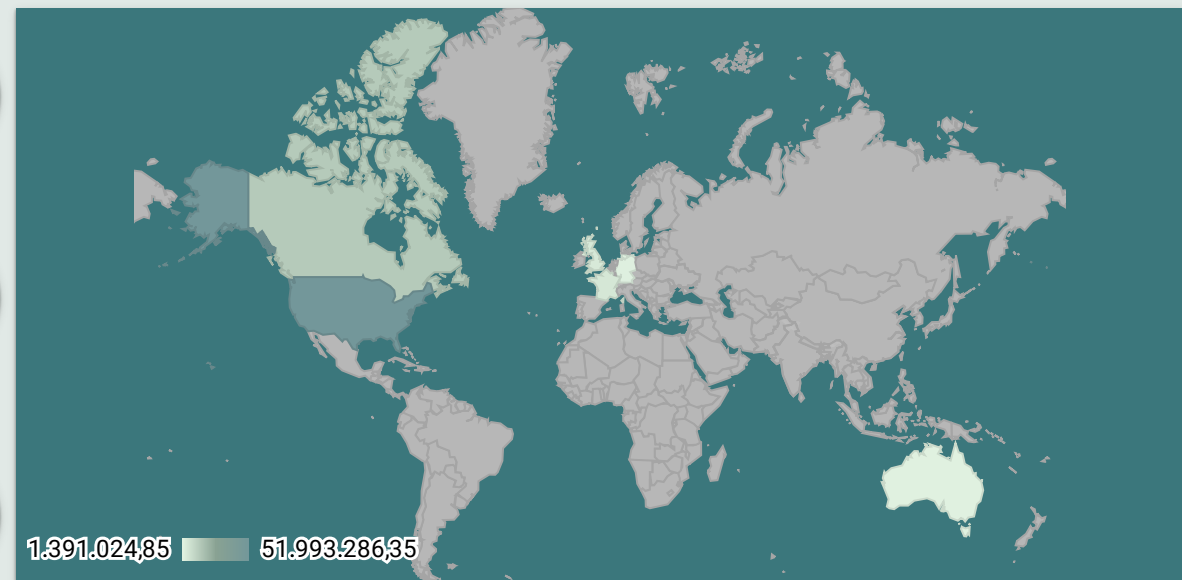
EnglishProductNa...	SalesAmount ▾	TotalProductCost	TaxAmt
Mountain-200 Black, 46	1.373.470	746.847	109.878
Mountain-200 Black, 42	1.363.142	741.382	109.052
Mountain-200 Silver, 38	1.339.463	728.599	107.157
Mountain-200 Silver, 46	1.301.100	707.611	104.088
Mountain-200 Black, 38	1.294.866	704.388	103.590
Mountain-200 Silver, 42	1.257.435	683.924	100.594
Road-150 Red, 48	1.205.877	731.725	96.470
Totale complessivo	29.358.678	17.277.858	2.348.740



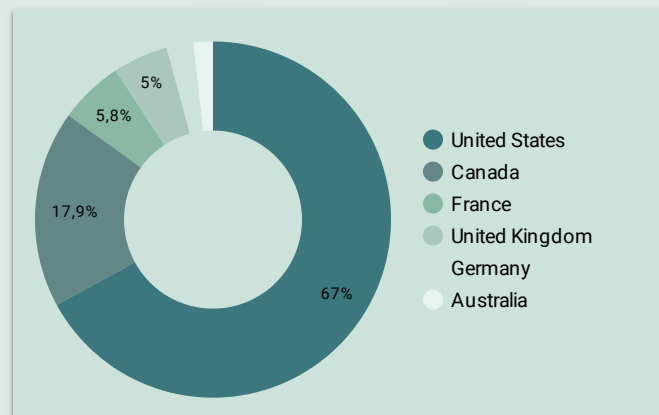
SalesAmount
29,4 Mio

TaxAmt
2,3 Mio

TotalProductCost
17,3 Mio



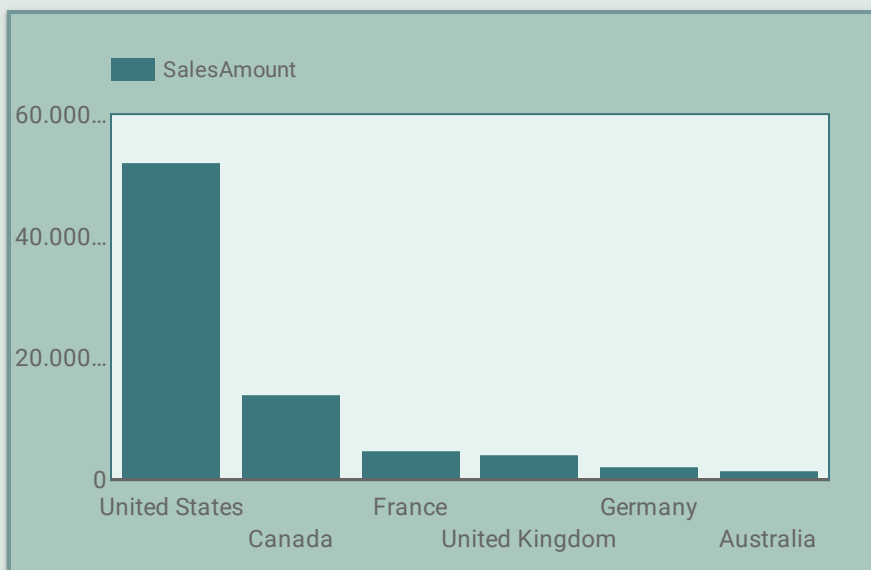
City	SalesAmount
Toronto	4.336.475,14
London	1.797.690,68
Seattle	1.497.479,93
Paris	1.460.561,27
Burnaby	1.228.630,54
Richmond	1.218.423,21



EnglishCountryRegionName	SalesAmount ▾
United States	51.993.286,35
Canada	13.875.632,96
France	4.527.839,69
United Kingdom	3.883.042,96
Germany	1.877.743,39
Australia	1.391.024,85

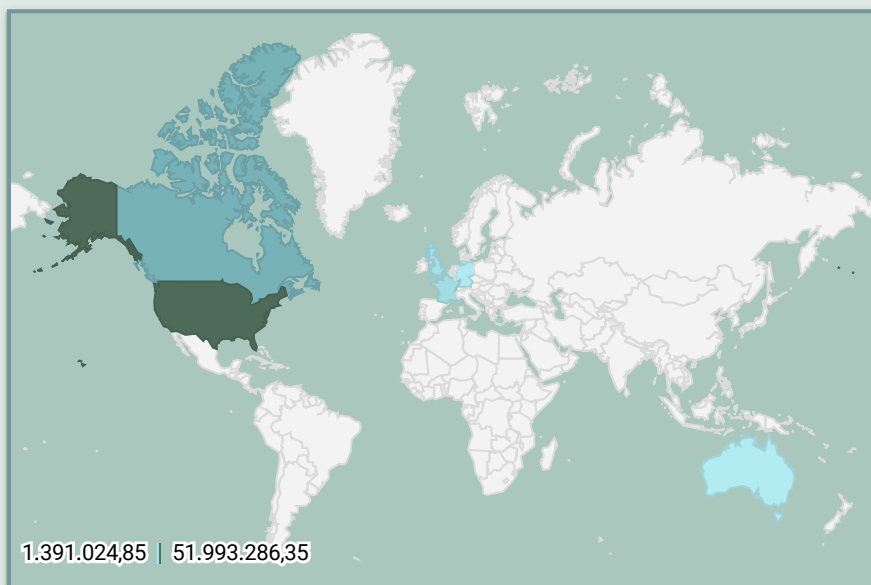
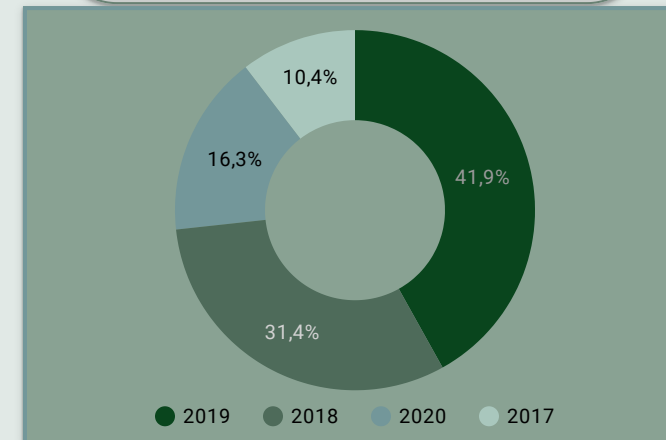


FactResellerSales




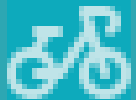
City	SalesAmount ▾
Toronto	4.336.475
London	1.797.691
Seattle	1.497.480
Paris	1.460.561
Burnaby	1.228.631
Richmond	1.218.423
Garland	1.100.203
Memphis	1.029.780
Nashua	1.023.663

SalesAmount
77,5 Mio



EnglishProductSubca...	SalesAmount ▾
Road Bikes	28.681.899
Mountain Bikes	25.880.153
Touring Bikes	9.506.981
Mountain Frames	4.493.533
Road Frames	3.746.817
Touring Frames	1.463.309
Wheels	679.677
Jerseys	549.934
Shorts	325.297

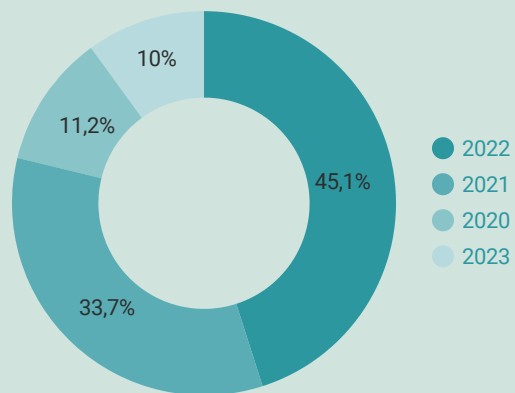




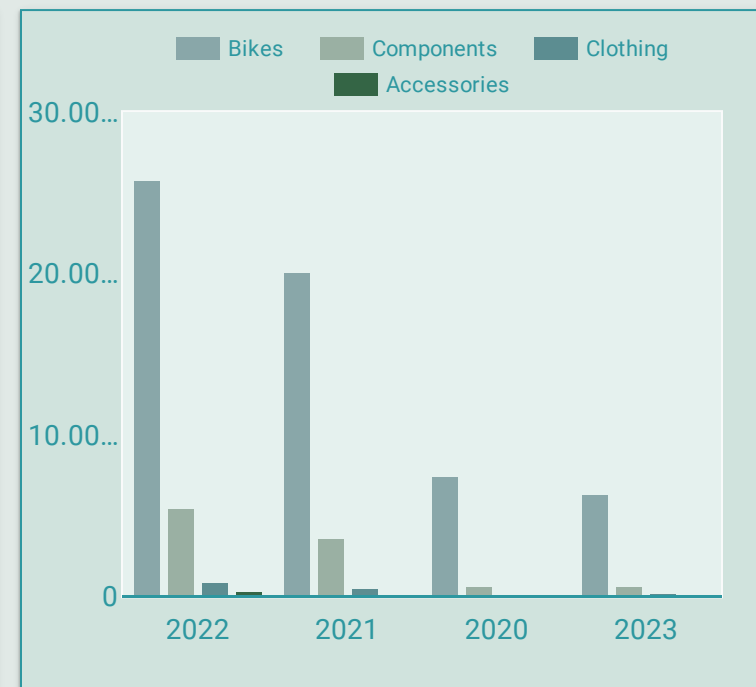
FactSales



SalesAmount
72,1 Mio



OrderDate	SalesAmount
15 lug 2022	486.201
2 set 2022	383.597
17 lug 2022	375.240
22 ago 2022	353.415
5 ago 2022	336.523
1 dic 2022	331.142
23 set 2022	312.296
3 dic 2022	306.530
29 ago 2022	305.543
7 nov 2022	290.633
6 ott 2022	283.734



EnglishProdu...	year	SalesAmount
Bikes	2022	25.827.772,63
	2021	20.134.150,28
	2020	7.399.568,63
	2023	6.345.115,31

