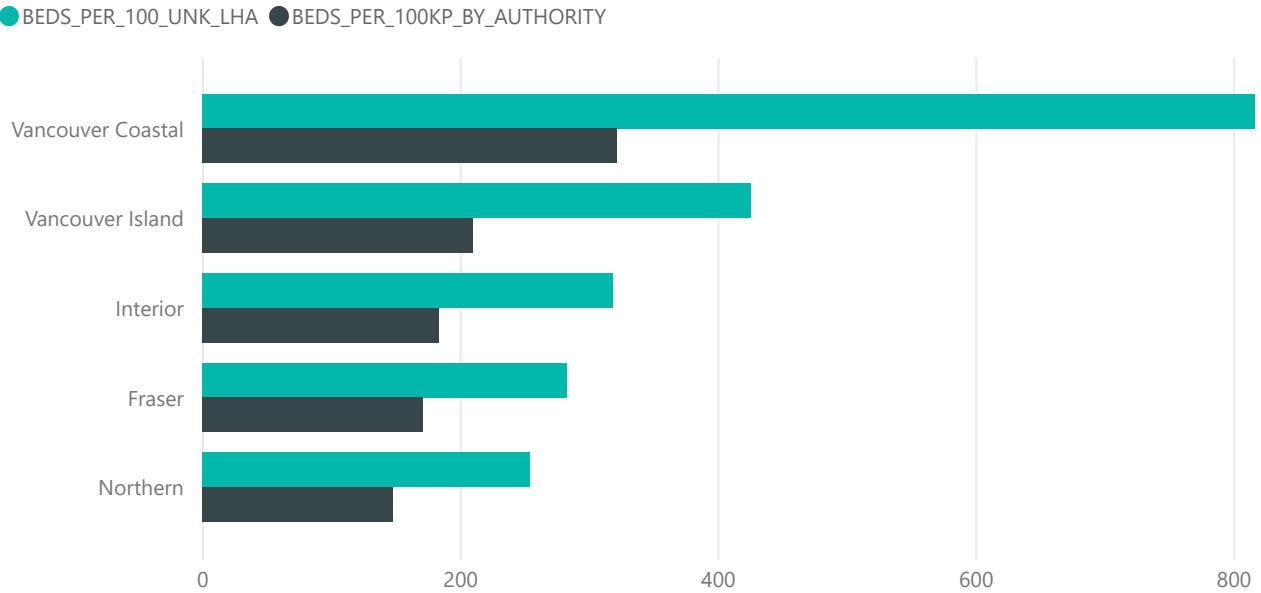


Beds per 100,000 Population in B.C



Health Authority Area	Local Health Area	Number of facilities	Beds by Area	Population by Area	Beds Per 100K Population by LHA
Interior	100 Mile House	1	20	15.713	127,28
Fraser	Abbotsford	17	384	168.993	227,23
Fraser	Agassiz/Harrison	4	27	11.001	245,43
Vancouver Island	Alberni/Clayoquot	9	100	34.624	288,82
Interior	Armstrong/Spallumcheen	2	42	11.166	376,14
Interior	Arrow Lakes	1	3	4.960	60,48
Fraser	Burnaby	16	210	265.941	78,96
Northern	Burns Lake	5	5	6.479	77,17
Interior	Cariboo/Chilcotin	12	52	26.352	197,33
Interior	Castlegar	2	12	15.040	79,79
Interior	Central Okanagan	28	299	234.885	127,30
Fraser	Chilliwack	12	172	109.231	157,46
Vancouver Island	Comox Valley	14	108	76.192	141,75
Vancouver Island	Cowichan Valley North	1	12	21.614	55,52

British Columbia

5.176.457
POPULATION

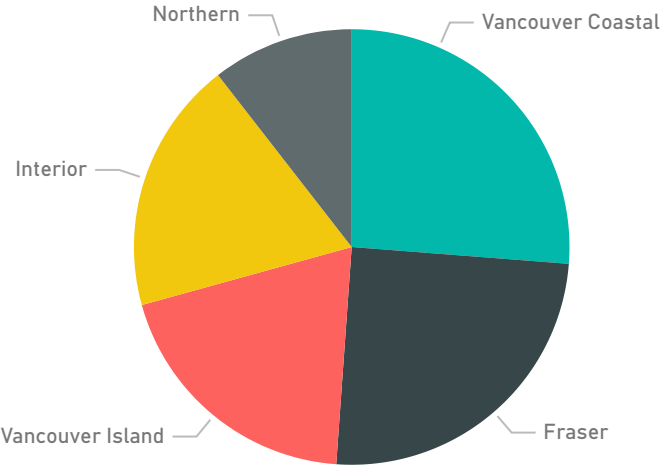
11.040
BEDS

11.463
BEDS_UNKNOWN_LHA

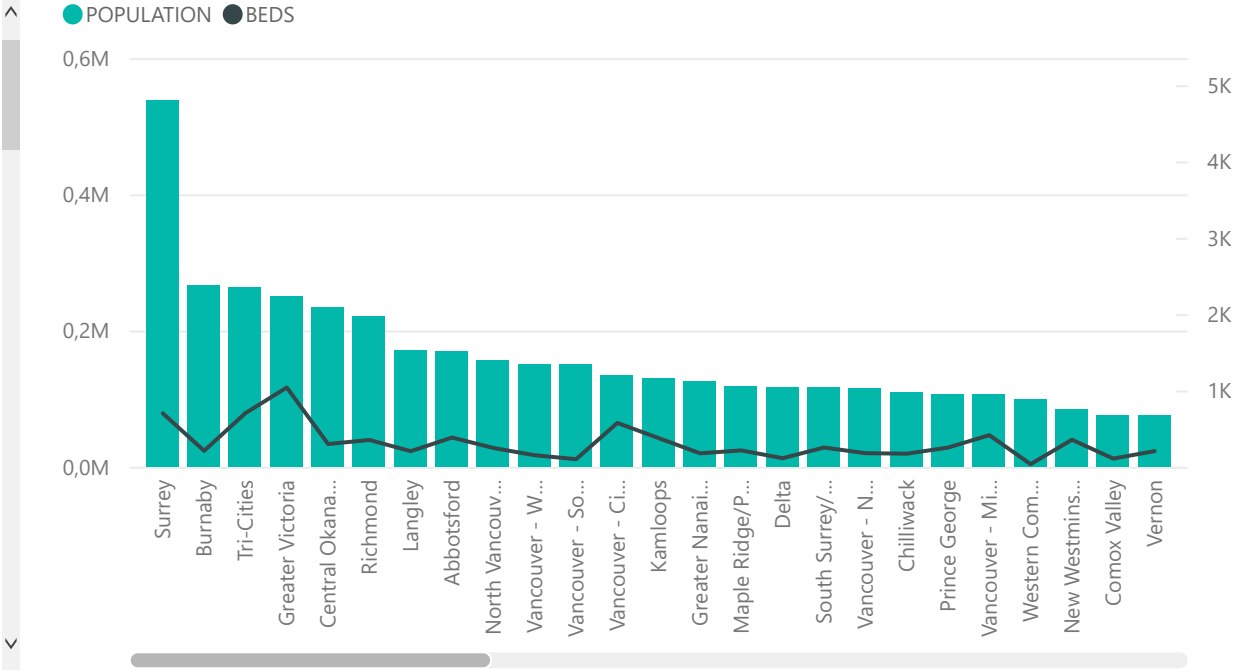
213,27
BEDS_PER_100K

434,72
BEDS_PER_100KP_UNK...

Number of Facilities by Area



Population and Number of Beds by Local Health Area



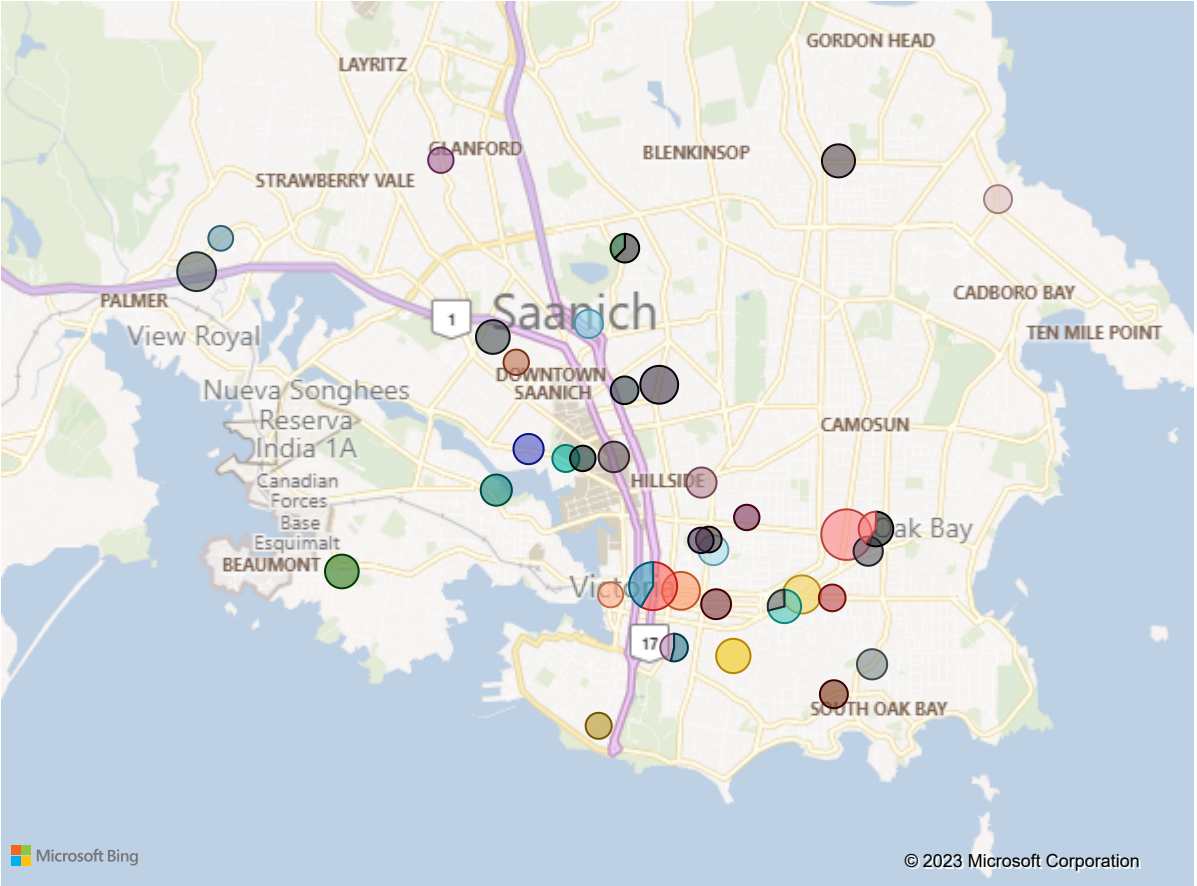
Health Authority Area	Local Health Area	Number of facilities	Beds by Area	Population by Area	Beds Per 100K Population by LHA
Vancouver Island	Greater Victoria	57	1039	250.926	414,07
Vancouver Coastal	Vancouver - Centre North	45	1647	67.754	2430,85
Fraser	Surrey	36	701	538.362	130,21
Interior	Central Okanagan	28	299	234.885	127,30
Interior	Kamloops	27	376	130.096	289,02
Vancouver Coastal	Vancouver - Midtown	27	415	106.033	391,39
Vancouver Coastal	Vancouver - City Centre	25	575	133.972	429,19
Fraser	Tri-Cities	24	704	263.080	267,60
Northern	Prince George	24	252	106.275	237,12
Vancouver Coastal	North Vancouver	23	247	157.110	157,21
Vancouver Island	Greater Nanaimo	22	177	125.312	141,25
Fraser	New Westminster	21	355	84.787	418,70

Vancouver Island

57
Number of Facilities



Beds by Facility Name



Health Authority Area	Local Health Area	Number of facilities	Beds by Area	Population by Area	Beds Per 100K Population by LHA
Vancouver Island	Western Communities	4	35	99.675	35,11
Interior	Vernon	15	206	75.670	272,23
Vancouver Island	Vancouver Island North	7	42	11.998	350,06
Vancouver Coastal	Vancouver - Westside	12	152	150.578	100,94
Vancouver Coastal	Vancouver - South	11	100	150.390	66,49
Vancouver Coastal	Vancouver - Northeast	19	179	115.837	154,53
Vancouver Coastal	Vancouver - Midtown	27	415	106.033	391,39
Vancouver Coastal	Vancouver - City Centre	25	575	133.972	429,19
Vancouver Coastal	Vancouver - Centre North	45	1647	67.754	2430,85
Northern	Upper Skeena	3	2	4.630	43,20
Fraser	Tri-Cities	24	704	263.080	267,60
Interior	Trail	3	26	20.975	123,96
Northern	Terrace	2	52	22.621	256,40

Fraser

187
Number of Facilities

Interior

141
Number of Facilities

Northern

79
Number of Facilities

Vancouver Coastal

197
Number of Facilities

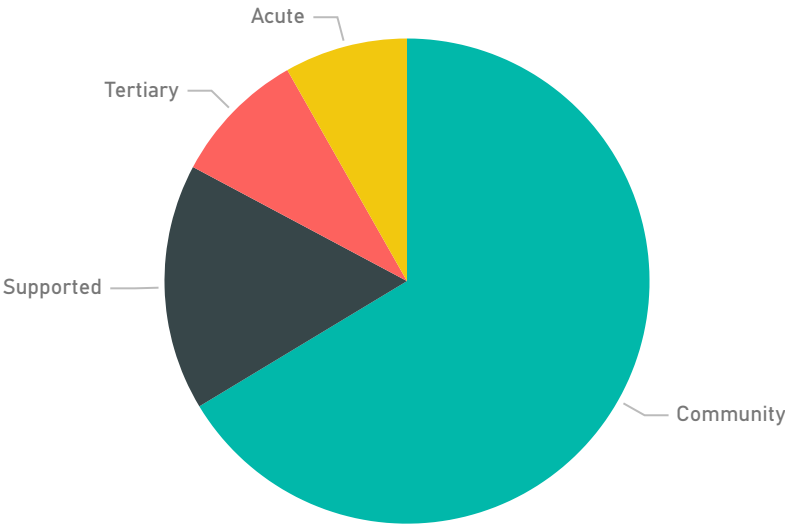
Local Health Areas

- KNOWN
- UNKNOWN

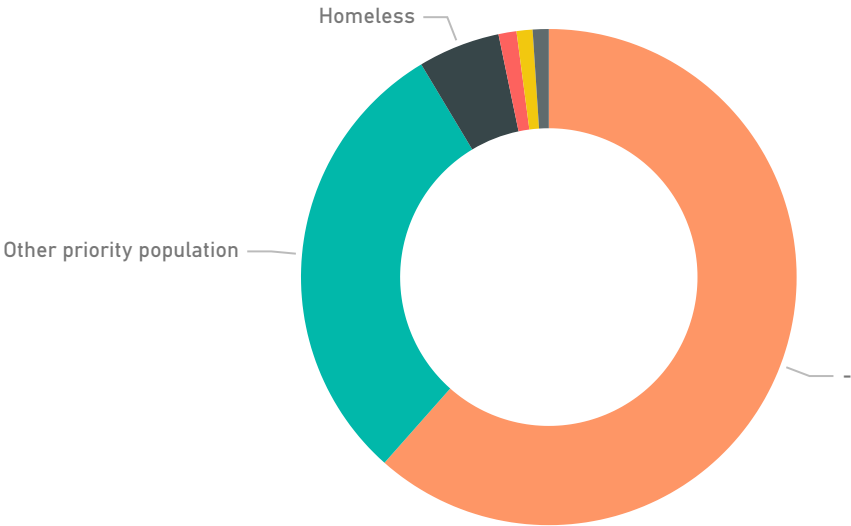
22503
BEDS

767
Number of Facilities

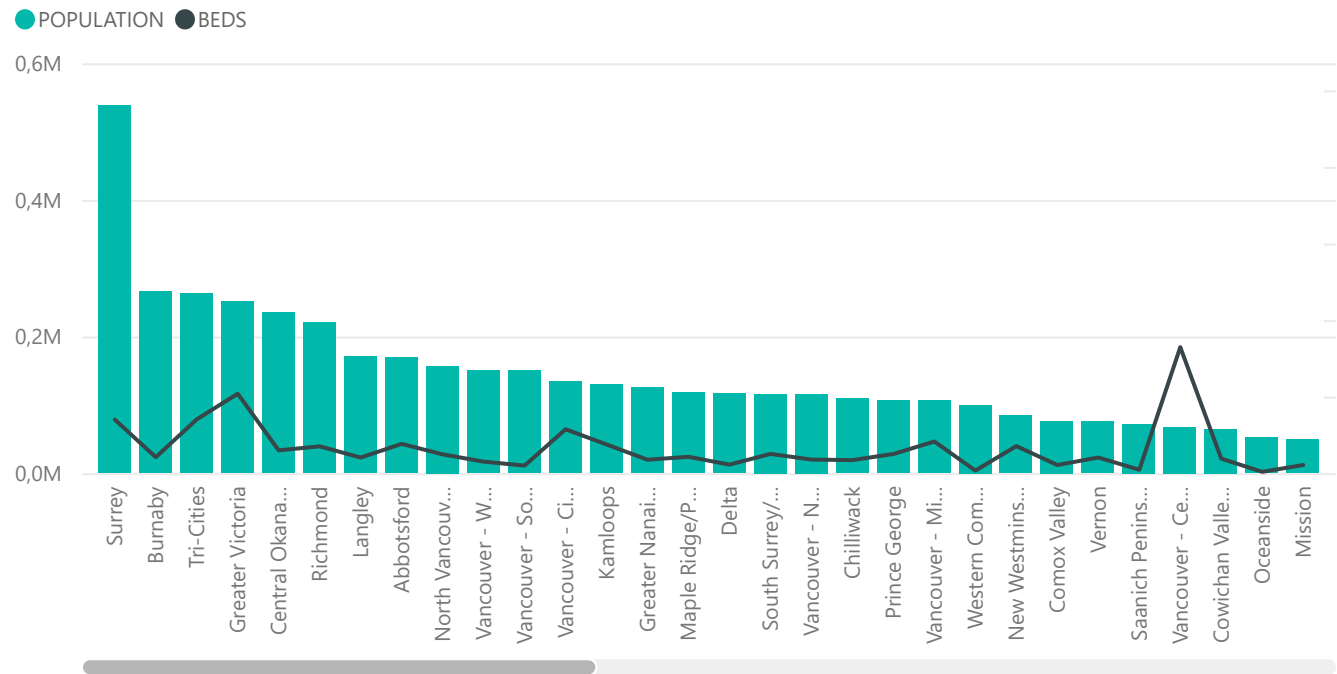
Number of Facilities by Category



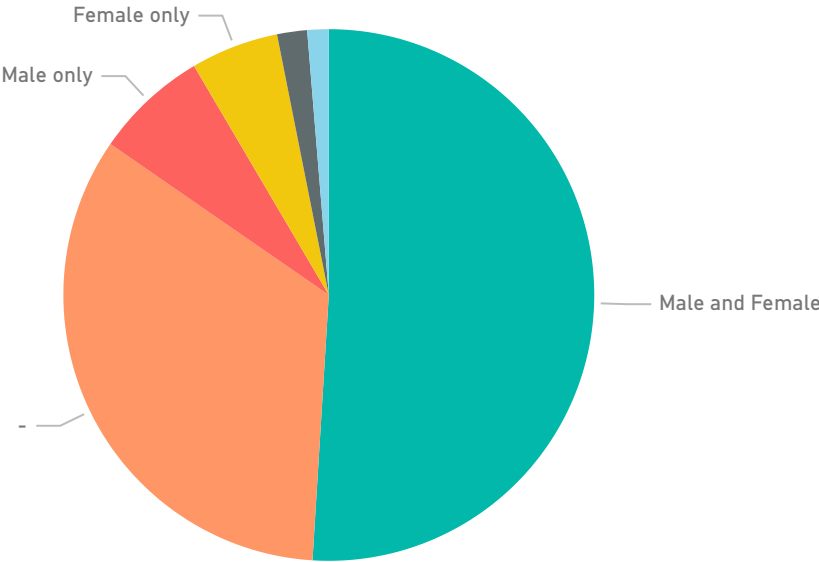
Number of Facilities by Priority Population



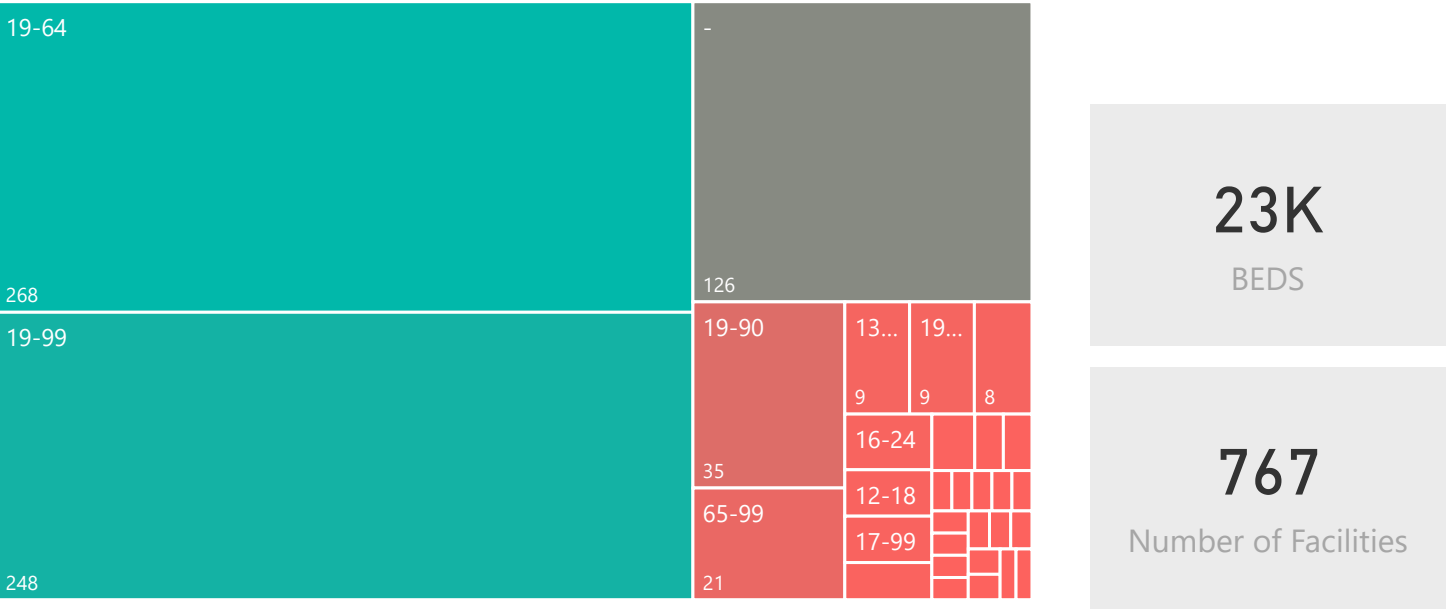
Population and Number of Beds by Local Health Area



Number of facilities by Client Type



Number of facilities by Age



Number of Facilities by Occupancy Rate

