

Cucumber Report

Sep 15, 2023, 5:21:46 PM

Start : Sep 15, 5:14:55.674 PM

End : Sep 15, 5:21:46.065 PM

Duration : 6 m 50.391 s

Features

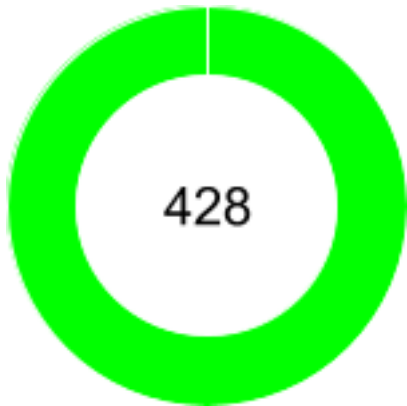
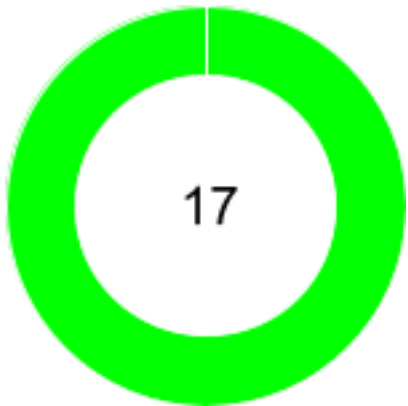
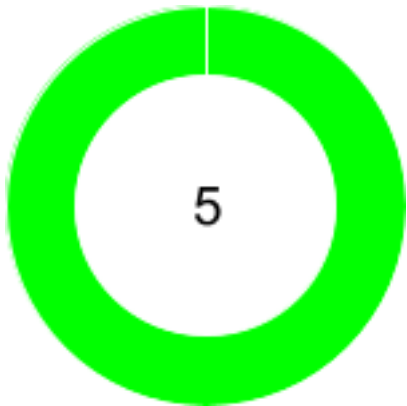
Scenarios

Steps

PASSED - 5
FAILED - 0
SKIPPED - 0

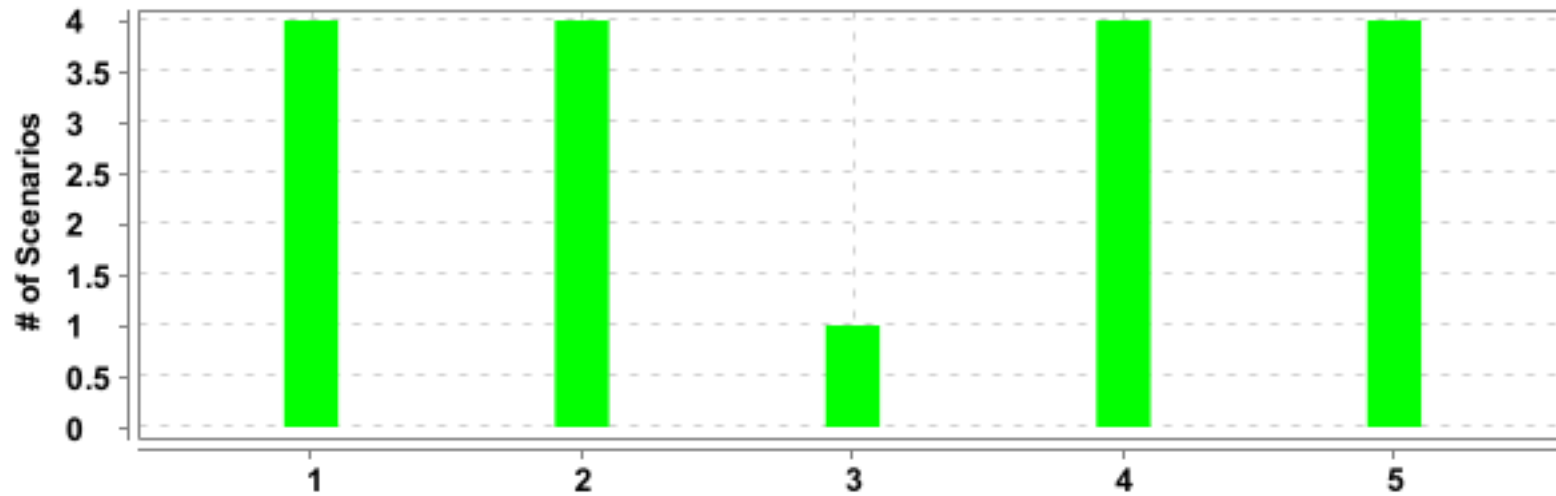
PASSED - 17
FAILED - 0
SKIPPED - 0

PASSED - 428
FAILED - 0
SKIPPED - 0

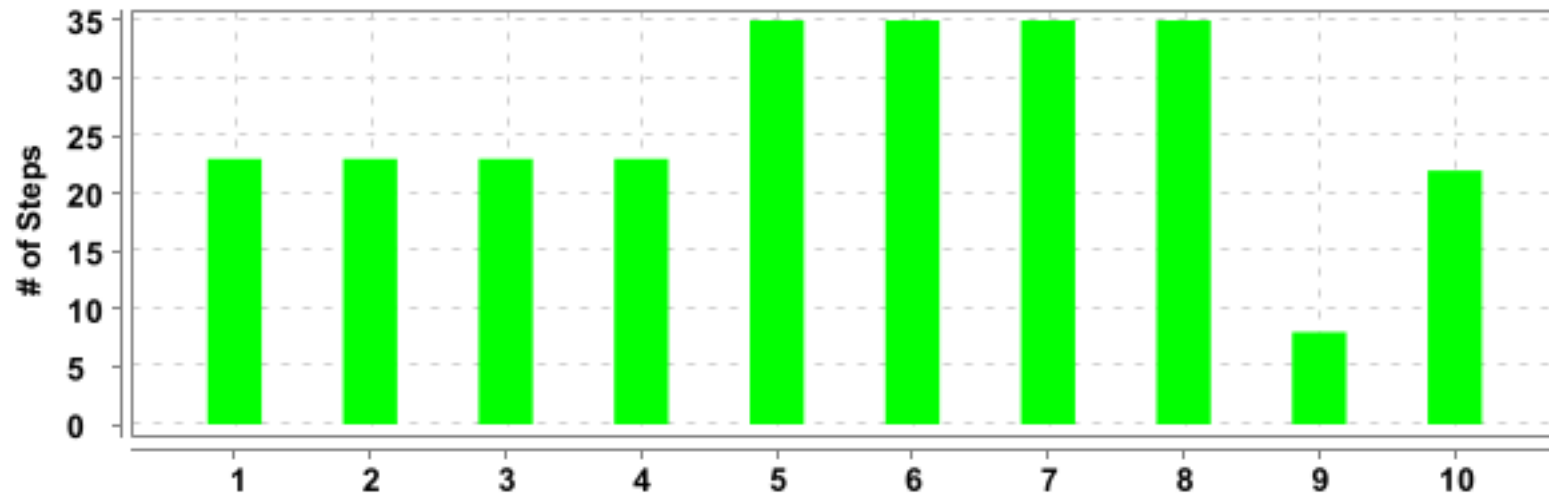


Feature		Scenario				Step			
Name	Duration	T	P	F	S	T	P	F	S
<u>Creation of a new user</u>	1 m 42.158 s	4	4	0	0	92	92	0	0
<u>Claim submit</u>	2 m 27.714 s	4	4	0	0	140	140	0	0
<u>Login Orange HRM</u>	5.458 s	1	1	0	0	8	8	0	0
<u>Creation of a new key performance indicator</u>	1 m 8.300 s	4	4	0	0	88	88	0	0
<u>Creation of a new vacancy</u>	1 m 26.738 s	4	4	0	0	100	100	0	0

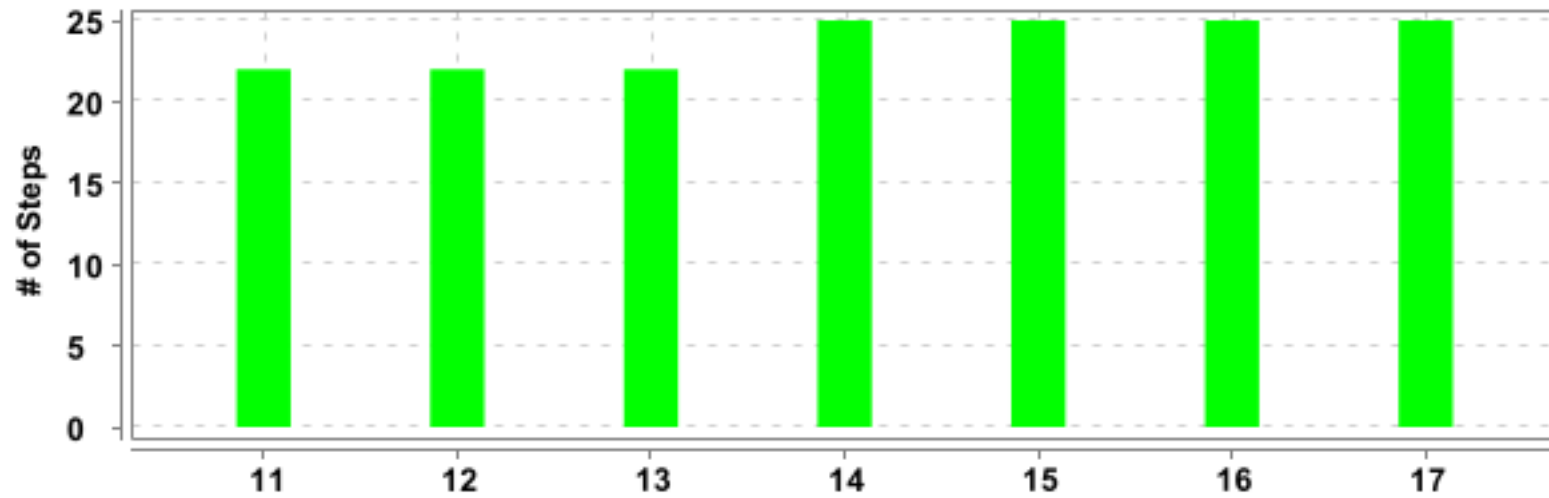
TAG	Scenario				Feature			
Name	T	P	F	S	T	P	F	S
@createNewUser	12	12	0	0	3	3	0	0
@submitAClaim	4	4	0	0	1	1	0	0
@loginWithValidCredentials	1	1	0	0	1	1	0	0



#	Feature Name	T	P	F	S	Duration
1	<u>Creation of a new user</u>	4	4	0	0	1 m 42.158 s
2	<u>Claim submit</u>	4	4	0	0	2 m 27.714 s
3	<u>Login Orange HRM</u>	1	1	0	0	5.458 s
4	<u>Creation of a new key performance indicator</u>	4	4	0	0	1 m 8.300 s
5	<u>Creation of a new vacancy</u>	4	4	0	0	1 m 26.738 s





#	Feature Name	Scenario Name	T	P	F	S	Duration
1	<u>Creation of a new user</u>	<u>Create a new user</u>	23	23	0	0	47.383 s
2		<u>Create a new user</u>	23	23	0	0	17.689 s
3		<u>Create a new user</u>	23	23	0	0	18.798 s
4		<u>Create a new user</u>	23	23	0	0	18.260 s
5	<u>Claim submit</u>	<u>Submit a claim</u>	35	35	0	0	37.284 s
6		<u>Submit a claim</u>	35	35	0	0	36.902 s
7		<u>Submit a claim</u>	35	35	0	0	36.423 s
8		<u>Submit a claim</u>	35	35	0	0	37.092 s
9	<u>Login Orange HRM</u>	<u>Login into Orange HRM page with valid credentials</u>	8	8	0	0	5.458 s
10	<u>Creation of a new key performance indicator</u>	<u>Create a new key performance indicator</u>	22	22	0	0	17.748 s

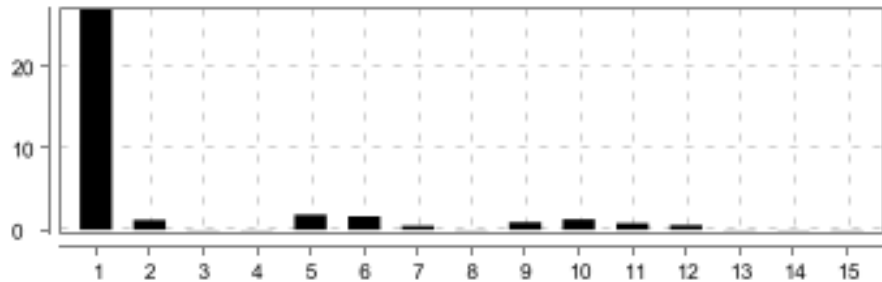



#	Feature Name	Scenario Name	T	P	F	S	Duration
11	<u>Creation of a new key performance indicator</u>	<u>Create a new key performance indicator</u>	22	22	0	0	17.150 s
12		<u>Create a new key performance indicator</u>	22	22	0	0	16.643 s
13		<u>Create a new key performance indicator</u>	22	22	0	0	16.752 s
14	<u>Creation of a new vacancy</u>	<u>Create a new vacancy</u>	25	25	0	0	21.566 s
15		<u>Create a new vacancy</u>	25	25	0	0	22.749 s
16		<u>Create a new vacancy</u>	25	25	0	0	21.231 s
17		<u>Create a new vacancy</u>	25	25	0	0	21.186 s

Creation of a new user

PASSED	DURATION - 1 m 42.158 s	Scenarios Total - 4 Pass - 4 Fail - 0 Skip - 0		Steps Total - 92 Pass - 92 Fail - 0 Skip - 0	
/ 5:14:55.674 PM // 5:16:37.832 PM /					

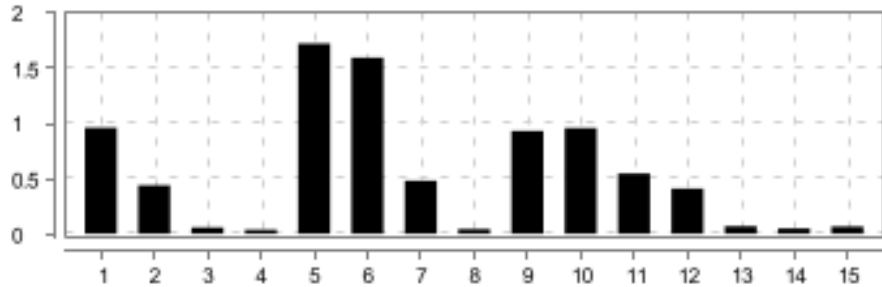

Create a new user

<div>PASSED</div> <div>DURATION - 47.383 s</div>		<div>Steps</div> <div>Total - 23</div> <div>Pass - 23</div> <div>Fail - 0</div> <div>Skip - 0</div>	
/ 5:14:55.681 PM // 5:15:43.064 PM /			
Creation of a new user			
@createNewUser			

#	Step / Hook Details	Status	Duration
1	Given I am in Orange HRM web page	PASSED	26.972 s
2	Given I set the user name field with "Admin"	PASSED	1.201 s
3	And I set the password field with "admin123"	PASSED	0.053 s
4	When I click on the login button	PASSED	0.037 s
5	Then I must be in the Home Page	PASSED	1.827 s
6	When I click on the admin button	PASSED	1.632 s
7	Then I must be in the Admin Page	PASSED	0.493 s
8	When I click on the User Management button	PASSED	0.050 s
9	And I click on the User button	PASSED	0.922 s
10	Then I must be in System Users	PASSED	1.287 s
11	When I click on the new user button	PASSED	0.796 s
12	Then I must be in New User form	PASSED	0.577 s
13	When I set the username in form field with "Admin1"	PASSED	0.045 s
14	And I set the password in form field with "Pass123"	PASSED	0.046 s
15	And I set the repeated password in form field with "Pass123"	PASSED	0.054 s

#	Step / Hook Details	Status	Duration
16	And I set de role in form with "Admin"	PASSED	0.080 s
17	And I set the status in form with "Enabled"	PASSED	0.072 s
18	And I set the employee whose name starts with "A"	PASSED	2.134 s
19	When I click on the save button	PASSED	0.038 s
20	Then The user of username "Admin1" from employee must be created	PASSED	7.749 s
21	Given I click on the profile toggle button	PASSED	0.035 s
22	And I click on the logout button	PASSED	1.002 s
23	Then I must be back in the Login Page	PASSED	0.005 s

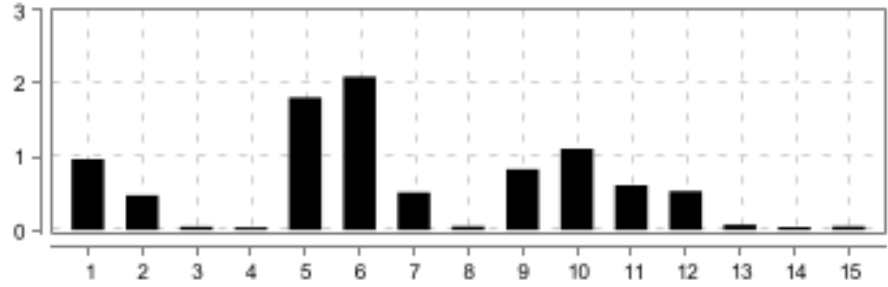

Create a new user

PASSED		DURATION - 17.689 s			Steps Total - 23 Pass - 23 Fail - 0 Skip - 0	
/ 5:15:43.073 PM // 5:16:00.762 PM /						
Creation of a new user						
@createNewUser						

#	Step / Hook Details	Status	Duration
1	Given I am in Orange HRM web page	PASSED	0.960 s
2	Given I set the user name field with "Admin"	PASSED	0.438 s
3	And I set the password field with "admin123"	PASSED	0.057 s
4	When I click on the login button	PASSED	0.035 s
5	Then I must be in the Home Page	PASSED	1.723 s
6	When I click on the admin button	PASSED	1.596 s
7	Then I must be in the Admin Page	PASSED	0.482 s
8	When I click on the User Management button	PASSED	0.043 s
9	And I click on the User button	PASSED	0.931 s
10	Then I must be in System Users	PASSED	0.957 s
11	When I click on the new user button	PASSED	0.547 s
12	Then I must be in New User form	PASSED	0.410 s
13	When I set the username in form field with "Admin2"	PASSED	0.070 s
14	And I set the password in form field with "Pass123"	PASSED	0.049 s

#	Step / Hook Details	Status	Duration
15	And I set the repeated password in form field with "Pass123"	PASSED	0.065 s
16	And I set de role in form with "ESS"	PASSED	0.077 s
17	And I set the status in form with "Disabled"	PASSED	0.065 s
18	And I set the employee whose name starts with "B"	PASSED	2.119 s
19	When I click on the save button	PASSED	0.033 s
20	Then The user of username "Admin2" from employee must be created	PASSED	5.945 s
21	Given I click on the profile toggle button	PASSED	0.037 s
22	And I click on the logout button	PASSED	0.941 s
23	Then I must be back in the Login Page	PASSED	0.006 s

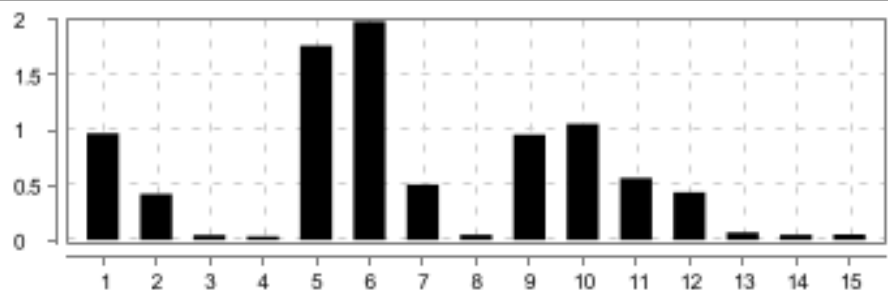

Create a new user

PASSED	DURATION - 18.798 s		Steps Total - 23 Pass - 23 Fail - 0 Skip - 0	
/ 5:16:00.768 PM // 5:16:19.566 PM /				
Creation of a new user				
@createNewUser				

#	Step / Hook Details	Status	Duration
1	Given I am in Orange HRM web page	PASSED	0.967 s
2	Given I set the user name field with "Admin"	PASSED	0.473 s
3	And I set the password field with "admin123"	PASSED	0.044 s
4	When I click on the login button	PASSED	0.034 s
5	Then I must be in the Home Page	PASSED	1.807 s
6	When I click on the admin button	PASSED	2.094 s
7	Then I must be in the Admin Page	PASSED	0.514 s
8	When I click on the User Management button	PASSED	0.049 s
9	And I click on the User button	PASSED	0.826 s
10	Then I must be in System Users	PASSED	1.107 s
11	When I click on the new user button	PASSED	0.609 s
12	Then I must be in New User form	PASSED	0.531 s
13	When I set the username in form field with "Admin3"	PASSED	0.073 s

#	Step / Hook Details	Status	Duration
14	And I set the password in form field with "Pass123"	PASSED	0.041 s
15	And I set the repeated password in form field with "Pass123"	PASSED	0.049 s
16	And I set de role in form with "Admin"	PASSED	0.074 s
17	And I set the status in form with "Disabled"	PASSED	0.066 s
18	And I set the employee whose name starts with "C"	PASSED	2.132 s
19	When I click on the save button	PASSED	0.029 s
20	Then The user of username "Admin3" from employee must be created	PASSED	6.087 s
21	Given I click on the profile toggle button	PASSED	0.032 s
22	And I click on the logout button	PASSED	1.068 s
23	Then I must be back in the Login Page	PASSED	0.005 s


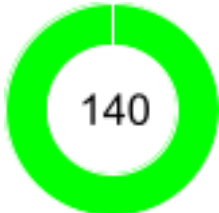
Create a new user

PASSED		DURATION - 18.260 s			Steps Total - 23 Pass - 23 Fail - 0 Skip - 0	
/ 5:16:19.572 PM // 5:16:37.832 PM /						
Creation of a new user						
@createNewUser						

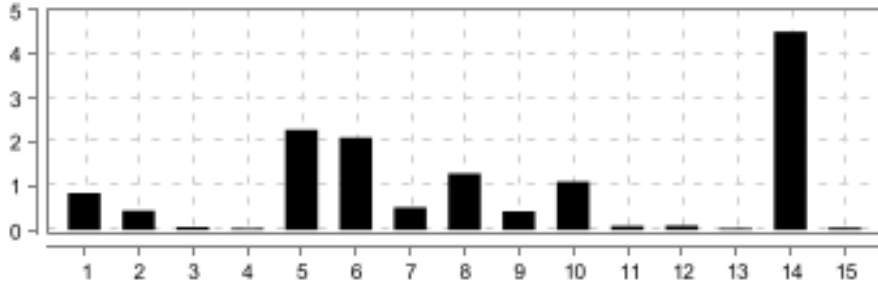
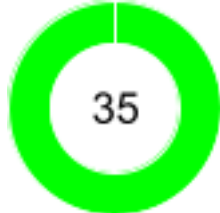
#	Step / Hook Details	Status	Duration
1	Given I am in Orange HRM web page	PASSED	0.970 s
2	Given I set the user name field with "Admin"	PASSED	0.419 s
3	And I set the password field with "admin123"	PASSED	0.045 s
4	When I click on the login button	PASSED	0.032 s
5	Then I must be in the Home Page	PASSED	1.767 s
6	When I click on the admin button	PASSED	1.987 s
7	Then I must be in the Admin Page	PASSED	0.504 s
8	When I click on the User Management button	PASSED	0.047 s
9	And I click on the User button	PASSED	0.959 s
10	Then I must be in System Users	PASSED	1.055 s
11	When I click on the new user button	PASSED	0.565 s
12	Then I must be in New User form	PASSED	0.432 s

#	Step / Hook Details	Status	Duration
13	When I set the username in form field with "Admin4"	PASSED	0.068 s
14	And I set the password in form field with "Pass123"	PASSED	0.047 s
15	And I set the repeated password in form field with "Pass123"	PASSED	0.051 s
16	And I set the role in form with "ESS"	PASSED	0.084 s
17	And I set the status in form with "Enabled"	PASSED	0.067 s
18	And I set the employee whose name starts with "D"	PASSED	2.119 s
19	When I click on the save button	PASSED	0.031 s
20	Then The user of username "Admin4" from employee must be created	PASSED	6.021 s
21	Given I click on the profile toggle button	PASSED	0.031 s
22	And I click on the logout button	PASSED	0.851 s
23	Then I must be back in the Login Page	PASSED	0.004 s

Claim submit

PASSED	DURATION - 2 m 27.714 s	Scenarios Total - 4 Pass - 4 Fail - 0 Skip - 0		Steps Total - 140 Pass - 140 Fail - 0 Skip - 0	
/ 5:16:37.841 PM // 5:19:05.555 PM /					

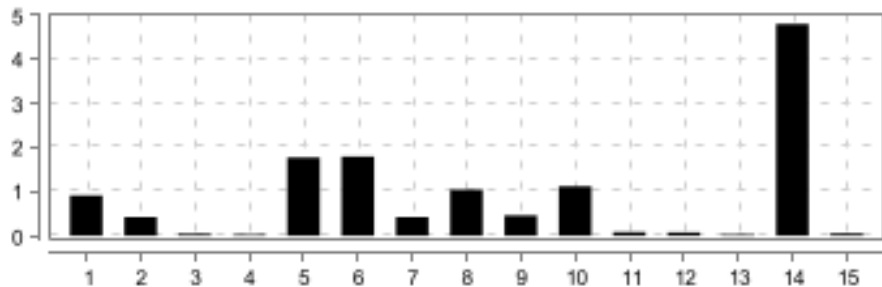
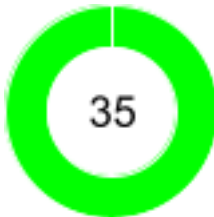
Submit a claim

PASSED	DURATION - 37.284 s		Steps Total - 35 Pass - 35 Fail - 0 Skip - 0	
/ 5:16:37.841 PM // 5:17:15.125 PM /				
Claim submit				
@submitAClaim				

#	Step / Hook Details	Status	Duration
1	Given I am in Orange HRM web page	PASSED	0.839 s
2	Given I set the user name field with "Admin"	PASSED	0.440 s

#	Step / Hook Details	Status	Duration
3	And I set the password field with "admin123"	PASSED	0.070 s
4	When I click on the login button	PASSED	0.040 s
5	Then I must be in the Home Page	PASSED	2.277 s
6	When I click on the claim button	PASSED	2.099 s
7	Then I must be in the claim page	PASSED	0.511 s
8	When I click on submit claim button	PASSED	1.282 s
9	Then I must be in the submit claim page	PASSED	0.423 s
10	When I select the event "Accommodation" for the claim	PASSED	1.097 s
11	When I select the currency "Afghanistan Afghani" for the claim	PASSED	0.088 s
12	And I give some remarks like "I need the claim for my accommodation as I'm new here"	PASSED	0.095 s
13	And I click on the create claim button	PASSED	0.036 s
14	Then I must be in the add expenses page	PASSED	4.513 s
15	When I click on Add Expense	PASSED	0.054 s
16	And I select the expense type as "Accommodation"	PASSED	1.077 s
17	And I click on the calendar icon	PASSED	0.042 s
18	And I select the date as today	PASSED	0.037 s
19	And I give the total amount of expense "24"	PASSED	0.042 s
20	And I add a note like "Was a need"	PASSED	0.048 s
21	And I click on Save the expense	PASSED	0.038 s
22	When I click on Add Expense	PASSED	2.981 s
23	And I select the expense type as "Planned Surgery"	PASSED	1.078 s
24	And I click on the calendar icon	PASSED	0.033 s
25	And I select the date as today	PASSED	0.033 s
26	And I give the total amount of expense "23"	PASSED	0.042 s
27	And I add a note like "Had to get attended"	PASSED	0.055 s
28	And I click on Save the expense	PASSED	0.028 s
29	And I click on submit claim	PASSED	3.166 s
30	When I save my claim information and total expense	PASSED	1.061 s
31	And I click on my claims button	PASSED	0.532 s
32	Then The claim information and total expense must be correct	PASSED	12.105 s
33	Given I click on the profile toggle button	PASSED	0.040 s
34	And I click on the logout button	PASSED	0.906 s
35	Then I must be back in the Login Page	PASSED	0.005 s

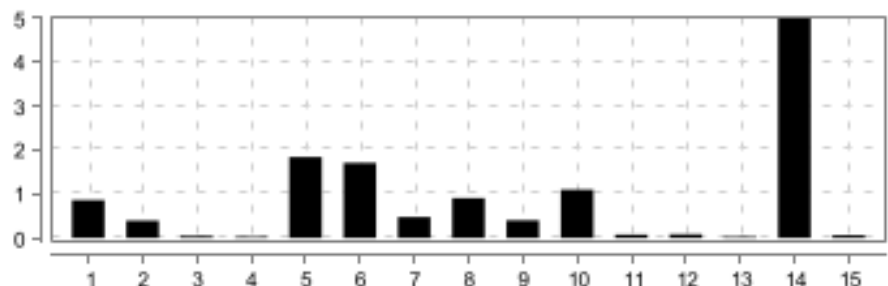
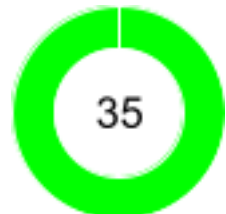
Submit a claim

<div>PASSED</div>	<div>DURATION - 36.902 s</div>	<div></div>	<div><div>Steps</div><div>Total - 35</div><div>Pass - 35</div><div>Fail - 0</div><div>Skip - 0</div></div> <div></div>
<div>/ 5:17:15.130 PM // 5:17:52.032 PM /</div>			
<div>Claim submit</div>			
<div>@submitAclaim</div>			

#	Step / Hook Details	Status	Duration
1	Given I am in Orange HRM web page	PASSED	0.912 s
2	Given I set the user name field with "Admin"	PASSED	0.426 s
3	And I set the password field with "admin123"	PASSED	0.042 s
4	When I click on the login button	PASSED	0.031 s
5	Then I must be in the Home Page	PASSED	1.776 s
6	When I click on the claim button	PASSED	1.798 s
7	Then I must be in the claim page	PASSED	0.426 s
8	When I click on submit claim button	PASSED	1.046 s
9	Then I must be in the submit claim page	PASSED	0.462 s
10	When I select the event "Medical Reimbursement" for the claim	PASSED	1.118 s
11	When I select the currency "Albanian Lek" for the claim	PASSED	0.079 s
12	And I give some remarks like "I am in need of medical consult"	PASSED	0.075 s
13	And I click on the create claim button	PASSED	0.031 s
14	Then I must be in the add expenses page	PASSED	4.798 s
15	When I click on Add Expense	PASSED	0.053 s
16	And I select the expense type as "Fuel Allowance"	PASSED	1.076 s
17	And I click on the calendar icon	PASSED	0.040 s
18	And I select the date as today	PASSED	0.036 s
19	And I give the total amount of expense "56"	PASSED	0.048 s
20	And I add a note like "Ran out of gas"	PASSED	0.051 s
21	And I click on Save the expense	PASSED	0.041 s
22	When I click on Add Expense	PASSED	2.966 s
23	And I select the expense type as "Transport"	PASSED	1.071 s

#	Step / Hook Details	Status	Duration
24	And I click on the calendar icon	PASSED	0.029 s
25	And I select the date as today	PASSED	0.030 s
26	And I give the total amount of expense "78"	PASSED	0.045 s
27	And I add a note like "Needed to get to the nearest town"	PASSED	0.063 s
28	And I click on Save the expense	PASSED	0.031 s
29	And I click on submit claim	PASSED	3.172 s
30	When I save my claim information and total expense	PASSED	1.081 s
31	And I click on my claims button	PASSED	0.523 s
32	Then The claim information and total expense must be correct	PASSED	12.072 s
33	Given I click on the profile toggle button	PASSED	0.037 s
34	And I click on the logout button	PASSED	1.336 s
35	Then I must be back in the Login Page	PASSED	0.003 s

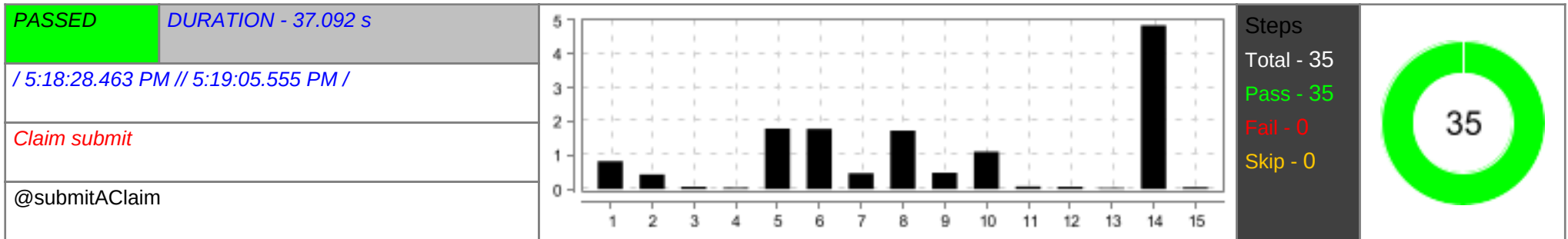
Submit a claim

PASSED	DURATION - 36.423 s		Steps Total - 35 Pass - 35 Fail - 0 Skip - 0	
/ 5:17:52.036 PM // 5:18:28.459 PM /				
Claim submit				
@submitAClaim				

#	Step / Hook Details	Status	Duration
1	Given I am in Orange HRM web page	PASSED	0.860 s
2	Given I set the user name field with "Admin"	PASSED	0.391 s
3	And I set the password field with "admin123"	PASSED	0.045 s
4	When I click on the login button	PASSED	0.031 s
5	Then I must be in the Home Page	PASSED	1.842 s
6	When I click on the claim button	PASSED	1.703 s
7	Then I must be in the claim page	PASSED	0.472 s
8	When I click on submit claim button	PASSED	0.908 s
9	Then I must be in the submit claim page	PASSED	0.402 s
10	When I select the event "Travel Allowance" for the claim	PASSED	1.101 s

#	Step / Hook Details	Status	Duration
11	When I select the currency "Algerian Dinar" for the claim	PASSED	0.077 s
12	And I give some remarks like "My family has planned a trip to Bosnia"	PASSED	0.081 s
13	And I click on the create claim button	PASSED	0.030 s
14	Then I must be in the add expenses page	PASSED	4.989 s
15	When I click on Add Expense	PASSED	0.059 s
16	And I select the expense type as "Transport"	PASSED	1.075 s
17	And I click on the calendar icon	PASSED	0.043 s
18	And I select the date as today	PASSED	0.032 s
19	And I give the total amount of expense "78"	PASSED	0.042 s
20	And I add a note like "Needed to get to the nearest town"	PASSED	0.079 s
21	And I click on Save the expense	PASSED	0.034 s
22	When I click on Add Expense	PASSED	2.967 s
23	And I select the expense type as "Fuel Allowance"	PASSED	1.064 s
24	And I click on the calendar icon	PASSED	0.028 s
25	And I select the date as today	PASSED	0.028 s
26	And I give the total amount of expense "56"	PASSED	0.035 s
27	And I add a note like "Ran out of gas"	PASSED	0.048 s
28	And I click on Save the expense	PASSED	0.025 s
29	And I click on submit claim	PASSED	3.164 s
30	When I save my claim information and total expense	PASSED	1.067 s
31	And I click on my claims button	PASSED	0.561 s
32	Then The claim information and total expense must be correct	PASSED	12.097 s
33	Given I click on the profile toggle button	PASSED	0.044 s
34	And I click on the logout button	PASSED	0.925 s
35	Then I must be back in the Login Page	PASSED	0.004 s



Submit a claim



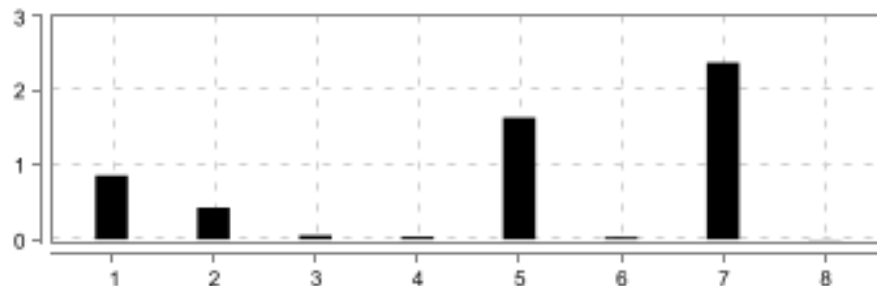

#	Step / Hook Details	Status	Duration
1	Given I am in Orange HRM web page	PASSED	0.822 s
2	Given I set the user name field with "Admin"	PASSED	0.430 s
3	And I set the password field with "admin123"	PASSED	0.065 s
4	When I click on the login button	PASSED	0.036 s
5	Then I must be in the Home Page	PASSED	1.786 s
6	When I click on the claim button	PASSED	1.780 s
7	Then I must be in the claim page	PASSED	0.466 s
8	When I click on submit claim button	PASSED	1.728 s
9	Then I must be in the submit claim page	PASSED	0.481 s
10	When I select the event "Travel Allowance" for the claim	PASSED	1.103 s
11	When I select the currency "Algerian Dinar" for the claim	PASSED	0.078 s
12	And I give some remarks like "My family has planned a trip to Bosnia"	PASSED	0.068 s
13	And I click on the create claim button	PASSED	0.032 s
14	Then I must be in the add expenses page	PASSED	4.846 s
15	When I click on Add Expense	PASSED	0.053 s
16	And I select the expense type as "Planned Surgery"	PASSED	1.068 s
17	And I click on the calendar icon	PASSED	0.039 s
18	And I select the date as today	PASSED	0.033 s
19	And I give the total amount of expense "23"	PASSED	0.040 s
20	And I add a note like "Had to get attended"	PASSED	0.058 s
21	And I click on Save the expense	PASSED	0.036 s
22	When I click on Add Expense	PASSED	2.947 s
23	And I select the expense type as "Accommodation"	PASSED	1.071 s
24	And I click on the calendar icon	PASSED	0.031 s
25	And I select the date as today	PASSED	0.029 s

#	Step / Hook Details	Status	Duration
26	And I give the total amount of expense "24"	PASSED	0.037 s
27	And I add a note like "Was a need"	PASSED	0.053 s
28	And I click on Save the expense	PASSED	0.028 s
29	And I click on submit claim	PASSED	3.148 s
30	When I save my claim information and total expense	PASSED	1.063 s
31	And I click on my claims button	PASSED	0.590 s
32	Then The claim information and total expense must be correct	PASSED	12.087 s
33	Given I click on the profile toggle button	PASSED	0.046 s
34	And I click on the logout button	PASSED	0.807 s
35	Then I must be back in the Login Page	PASSED	0.008 s

Login Orange HRM

PASSED	DURATION - 5.458 s	Scenarios		Steps	
/ 5:19:05.558 PM // 5:19:11.016 PM /		Total - 1		Total - 8	
		Pass - 1		Pass - 8	
		Fail - 0		Fail - 0	
		Skip - 0		Skip - 0	


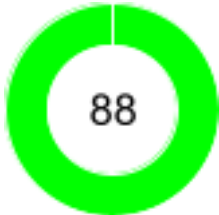
Login into Orange HRM page with valid credentials

<div>PASSED</div> <div>DURATION - 5.458 s</div>		<div>Steps</div> <div>Total - 8</div> <div>Pass - 8</div> <div>Fail - 0</div> <div>Skip - 0</div>	
<div>/ 5:19:05.558 PM // 5:19:11.016 PM /</div>			
<div>Login Orange HRM</div>			
<div>@loginWithValidCredentials</div>			

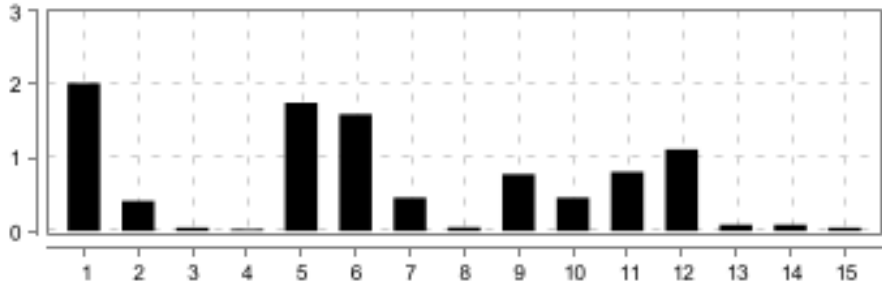

#	Step / Hook Details	Status	Duration
1	Given I am in Orange HRM web page	PASSED	0.858 s
2	Given I set the user name field with "Admin"	PASSED	0.427 s
3	And I set the password field with "admin123"	PASSED	0.051 s

#	Step / Hook Details	Status	Duration
4	When I click on the login button	PASSED	0.034 s
5	Then I must be in the Home Page	PASSED	1.637 s
6	Given I click on the profile toggle button	PASSED	0.033 s
7	And I click on the logout button	PASSED	2.376 s
8	Then I must be back in the Login Page	PASSED	0.003 s

Creation of a new key performance indicator

PASSED	DURATION - 1 m 8.300 s	Scenarios Total - 4 Pass - 4 Fail - 0 Skip - 0		Steps Total - 88 Pass - 88 Fail - 0 Skip - 0	
/ 5:19:11.022 PM // 5:20:19.322 PM /					

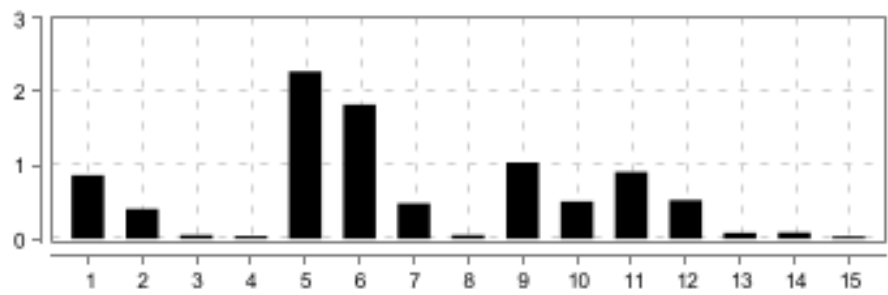

Create a new key performance indicator

PASSED	DURATION - 17.748 s		Steps Total - 22 Pass - 22 Fail - 0 Skip - 0	
/ 5:19:11.022 PM // 5:19:28.770 PM /				
Creation of a new key performance indicator				
@createNewUser				

#	Step / Hook Details	Status	Duration
1	Given I am in Orange HRM web page	PASSED	2.018 s
2	Given I set the user name field with "Admin"	PASSED	0.409 s
3	And I set the password field with "admin123"	PASSED	0.046 s
4	When I click on the login button	PASSED	0.025 s
5	Then I must be in the Home Page	PASSED	1.748 s
6	When I click on the performance button	PASSED	1.594 s
7	Then I must be in the Performance Page	PASSED	0.454 s
8	When I click on the configure performance button	PASSED	0.048 s

#	Step / Hook Details	Status	Duration
9	And I select the KPIs option	PASSED	0.776 s
10	Then I must be in the key performance indicator section	PASSED	0.456 s
11	When I click on the add new KPI button	PASSED	0.806 s
12	And I set the key performance indicator as "Sales Revenue"	PASSED	1.113 s
13	And I set the minimum rating as "0"	PASSED	0.083 s
14	And I set the maximum rating as "100"	PASSED	0.083 s
15	And I click on the job title button	PASSED	0.043 s
16	Given I select the job title: "Account Assistant"	PASSED	2.049 s
17	And I set the default scale: "no"	PASSED	0.001 s
18	And I click on the save KPI button	PASSED	1.545 s
19	Then The new created KPI must haven been recorded	PASSED	3.458 s
20	Given I click on the profile toggle button	PASSED	0.030 s
21	And I click on the logout button	PASSED	0.883 s
22	Then I must be back in the Login Page	PASSED	0.004 s

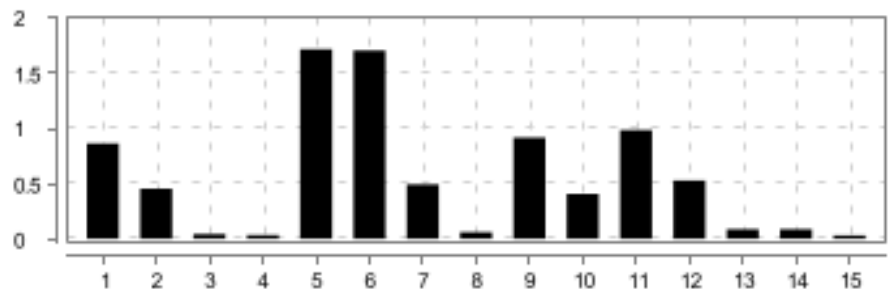

Create a new key performance indicator

PASSED	DURATION - 17.150 s		Steps Total - 22 Pass - 22 Fail - 0 Skip - 0	
/ 5:19:28.772 PM // 5:19:45.922 PM /				
Creation of a new key performance indicator				
@createNewUser				

#	Step / Hook Details	Status	Duration
1	Given I am in Orange HRM web page	PASSED	0.865 s
2	Given I set the user name field with "Admin"	PASSED	0.406 s
3	And I set the password field with "admin123"	PASSED	0.051 s
4	When I click on the login button	PASSED	0.035 s
5	Then I must be in the Home Page	PASSED	2.273 s
6	When I click on the performance button	PASSED	1.823 s
7	Then I must be in the Performance Page	PASSED	0.483 s
8	When I click on the configure performance button	PASSED	0.051 s

#	Step / Hook Details	Status	Duration
9	And I select the KPIs option	PASSED	1.037 s
10	Then I must be in the key performance indicator section	PASSED	0.506 s
11	When I click on the add new KPI button	PASSED	0.906 s
12	And I set the key performance indicator as "Customer Satisfaction"	PASSED	0.524 s
13	And I set the minimum rating as "1"	PASSED	0.080 s
14	And I set the maximum rating as "10"	PASSED	0.087 s
15	And I click on the job title button	PASSED	0.030 s
16	Given I select the job title: "Chief Executive Officer"	PASSED	2.052 s
17	And I set the default scale: "yes"	PASSED	0.032 s
18	And I click on the save KPI button	PASSED	1.542 s
19	Then The new created KPI must haven been recorded	PASSED	3.361 s
20	Given I click on the profile toggle button	PASSED	0.030 s
21	And I click on the logout button	PASSED	0.888 s
22	Then I must be back in the Login Page	PASSED	0.005 s

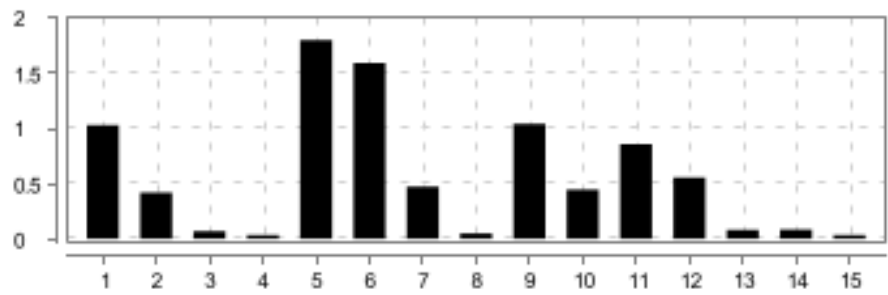

Create a new key performance indicator

PASSED	DURATION - 16.643 s	 <table border="1"><thead><tr><th>Step</th><th>Duration (s)</th></tr></thead><tbody><tr><td>1</td><td>0.85</td></tr><tr><td>2</td><td>0.45</td></tr><tr><td>3</td><td>0.05</td></tr><tr><td>4</td><td>0.05</td></tr><tr><td>5</td><td>1.70</td></tr><tr><td>6</td><td>1.70</td></tr><tr><td>7</td><td>0.50</td></tr><tr><td>8</td><td>0.05</td></tr><tr><td>9</td><td>0.90</td></tr><tr><td>10</td><td>0.40</td></tr><tr><td>11</td><td>0.95</td></tr><tr><td>12</td><td>0.55</td></tr><tr><td>13</td><td>0.10</td></tr><tr><td>14</td><td>0.10</td></tr><tr><td>15</td><td>0.05</td></tr></tbody></table>	Step	Duration (s)	1	0.85	2	0.45	3	0.05	4	0.05	5	1.70	6	1.70	7	0.50	8	0.05	9	0.90	10	0.40	11	0.95	12	0.55	13	0.10	14	0.10	15	0.05	<div>Steps</div> <div>Total - 22</div> <div>Pass - 22</div> <div>Fail - 0</div> <div>Skip - 0</div>	
Step	Duration (s)																																			
1	0.85																																			
2	0.45																																			
3	0.05																																			
4	0.05																																			
5	1.70																																			
6	1.70																																			
7	0.50																																			
8	0.05																																			
9	0.90																																			
10	0.40																																			
11	0.95																																			
12	0.55																																			
13	0.10																																			
14	0.10																																			
15	0.05																																			
/ 5:19:45.925 PM // 5:20:02.568 PM /																																				
Creation of a new key performance indicator																																				
@createNewUser																																				

#	Step / Hook Details	Status	Duration
1	Given I am in Orange HRM web page	PASSED	0.864 s
2	Given I set the user name field with "Admin"	PASSED	0.454 s
3	And I set the password field with "admin123"	PASSED	0.043 s
4	When I click on the login button	PASSED	0.033 s
5	Then I must be in the Home Page	PASSED	1.718 s
6	When I click on the performance button	PASSED	1.707 s
7	Then I must be in the Performance Page	PASSED	0.493 s
8	When I click on the configure performance button	PASSED	0.059 s

#	Step / Hook Details	Status	Duration
9	And I select the KPIs option	PASSED	0.916 s
10	Then I must be in the key performance indicator section	PASSED	0.406 s
11	When I click on the add new KPI button	PASSED	0.985 s
12	And I set the key performance indicator as "Productivity"	PASSED	0.528 s
13	And I set the minimum rating as "50"	PASSED	0.087 s
14	And I set the maximum rating as "100"	PASSED	0.086 s
15	And I click on the job title button	PASSED	0.030 s
16	Given I select the job title: "Chief Financial Officer"	PASSED	2.044 s
17	And I set the default scale: "yes"	PASSED	0.031 s
18	And I click on the save KPI button	PASSED	1.541 s
19	Then The new created KPI must haven been recorded	PASSED	3.475 s
20	Given I click on the profile toggle button	PASSED	0.028 s
21	And I click on the logout button	PASSED	1.032 s
22	Then I must be back in the Login Page	PASSED	0.006 s



Create a new key performance indicator

PASSED	DURATION - 16.752 s		Steps Total - 22 Pass - 22 Fail - 0 Skip - 0	
/ 5:20:02.570 PM // 5:20:19.322 PM /				
Creation of a new key performance indicator				
@createNewUser				


#	Step / Hook Details	Status	Duration
1	Given I am in Orange HRM web page	PASSED	1.029 s
2	Given I set the user name field with "Admin"	PASSED	0.419 s
3	And I set the password field with "admin123"	PASSED	0.068 s
4	When I click on the login button	PASSED	0.034 s
5	Then I must be in the Home Page	PASSED	1.801 s
6	When I click on the performance button	PASSED	1.592 s
7	Then I must be in the Performance Page	PASSED	0.473 s
8	When I click on the configure performance button	PASSED	0.048 s

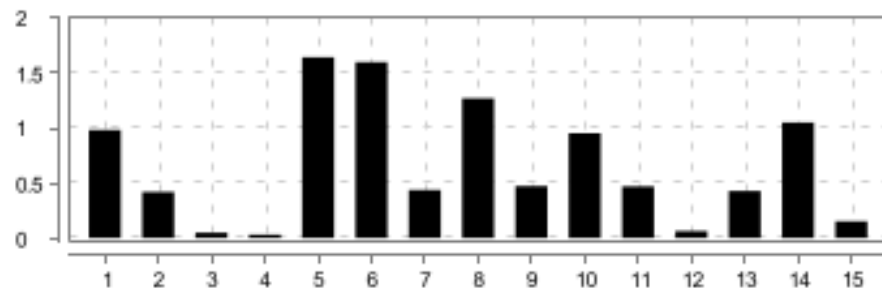
#	Step / Hook Details	Status	Duration
9	And I select the KPIs option	PASSED	1.041 s
10	Then I must be in the key performance indicator section	PASSED	0.445 s
11	When I click on the add new KPI button	PASSED	0.859 s
12	And I set the key performance indicator as "Quality of Work"	PASSED	0.556 s
13	And I set the minimum rating as "0"	PASSED	0.081 s
14	And I set the maximum rating as "10"	PASSED	0.082 s
15	And I click on the job title button	PASSED	0.032 s
16	Given I select the job title: "Chief Technical Officer"	PASSED	2.047 s
17	And I set the default scale: "yes"	PASSED	0.030 s
18	And I click on the save KPI button	PASSED	1.557 s
19	Then The new created KPI must haven been recorded	PASSED	3.443 s
20	Given I click on the profile toggle button	PASSED	0.034 s
21	And I click on the logout button	PASSED	1.008 s
22	Then I must be back in the Login Page	PASSED	0.002 s

Creation of a new vacancy

PASSED	DURATION - 1 m 26.738 s	Scenarios		Steps	
/ 5:20:19.327 PM // 5:21:46.065 PM /		Total - 4		Total - 100	
		Pass - 4		Pass - 100	
		Fail - 0		Fail - 0	
		Skip - 0		Skip - 0	

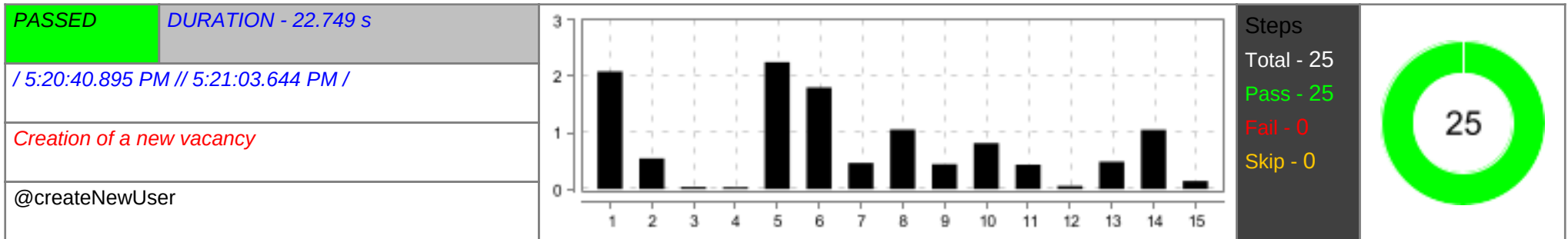
Create a new vacancy

PASSED	DURATION - 21.566 s				Steps	
/ 5:20:19.327 PM // 5:20:40.893 PM /					Total - 25	
Creation of a new vacancy					Pass - 25	
@createNewUser					Fail - 0	
					Skip - 0	



#	Step / Hook Details	Status	Duration
1	Given I am in Orange HRM web page	PASSED	0.983 s
2	Given I set the user name field with "Admin"	PASSED	0.418 s
3	And I set the password field with "admin123"	PASSED	0.049 s
4	When I click on the login button	PASSED	0.031 s
5	Then I must be in the Home Page	PASSED	1.645 s
6	When I click on the recruitment button	PASSED	1.599 s
7	Then I must be in the recruitment page	PASSED	0.436 s
8	When I click on the vacancies button	PASSED	1.270 s
9	Then I must be in the vacancies page	PASSED	0.473 s
10	When I click on the add new vacancy button	PASSED	0.952 s
11	And I set the vacancy name as "Junior Account Assistant"	PASSED	0.468 s
12	And I set the number of positions as "3"	PASSED	0.064 s
13	And I click on the job title for vacancy button	PASSED	0.428 s
14	And I select the job title for vacancy: "Account Assistant"	PASSED	1.051 s
15	And I set the description for the vacancy as "We are seeking a highly motivated and detail-oriented Junior Account Assistant to join our finance team."	PASSED	0.152 s
16	When I set the hiring manager in form field as "A"	PASSED	3.092 s
17	And I set the active option: "no"	PASSED	0.029 s
18	And I set the Publish in RSS Feed and Web Page option: "no"	PASSED	0.033 s
19	Given I click on the save vacancy button	PASSED	1.046 s
20	When I click on the recruitment button	PASSED	0.904 s
21	When I click on the vacancies button	PASSED	1.710 s
22	Then The new created vacancy must have been recorded	PASSED	3.043 s
23	Given I click on the profile toggle button	PASSED	0.032 s
24	And I click on the logout button	PASSED	1.584 s
25	Then I must be back in the Login Page	PASSED	0.005 s

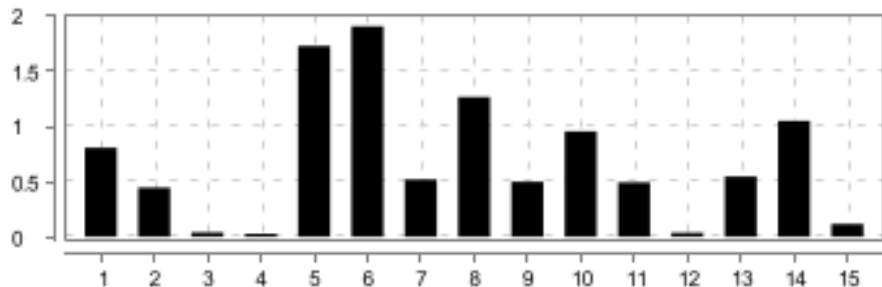

Create a new vacancy



#	Step / Hook Details	Status	Duration
1	Given I am in Orange HRM web page	PASSED	2.087 s
2	Given I set the user name field with "Admin"	PASSED	0.542 s
3	And I set the password field with "admin123"	PASSED	0.038 s
4	When I click on the login button	PASSED	0.032 s
5	Then I must be in the Home Page	PASSED	2.251 s
6	When I click on the recruitment button	PASSED	1.803 s
7	Then I must be in the recruitment page	PASSED	0.465 s
8	When I click on the vacancies button	PASSED	1.054 s
9	Then I must be in the vacancies page	PASSED	0.443 s
10	When I click on the add new vacancy button	PASSED	0.817 s
11	And I set the vacancy name as "Chief Executive Officer"	PASSED	0.432 s
12	And I set the number of positions as "1"	PASSED	0.055 s
13	And I click on the job title for vacancy button	PASSED	0.486 s
14	And I select the job title for vacancy: "Chief Executive Officer"	PASSED	1.051 s
15	And I set the description for the vacancy as "We are seeking a visionary and results-driven Chief Executive Officer (CEO) to lead our organization to new heights."	PASSED	0.144 s
16	When I set the hiring manager in form field as "B"	PASSED	3.086 s
17	And I set the active option: "yes"	PASSED	0.000 s
18	And I set the Publish in RSS Feed and Web Page option: "no"	PASSED	0.033 s
19	Given I click on the save vacancy button	PASSED	1.047 s
20	When I click on the recruitment button	PASSED	1.352 s
21	When I click on the vacancies button	PASSED	1.503 s
22	Then The new created vacancy must have been recorded	PASSED	3.040 s
23	Given I click on the profile toggle button	PASSED	0.027 s
24	And I click on the logout button	PASSED	0.846 s

#	Step / Hook Details	Status	Duration
25	Then I must be back in the Login Page	PASSED	0.003 s

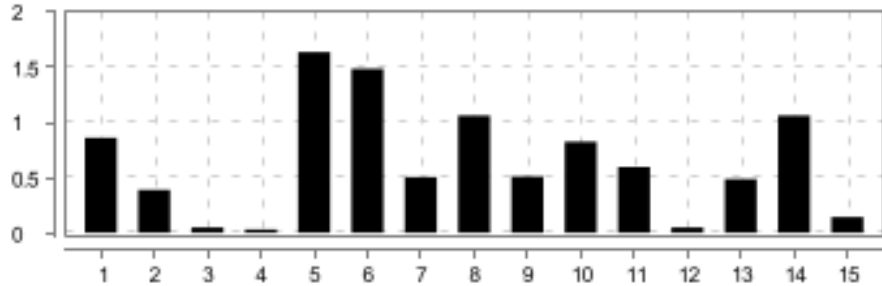

Create a new vacancy

PASSED		DURATION - 21.231 s			Steps Total - 25 Pass - 25 Fail - 0 Skip - 0	
/ 5:21:03.646 PM // 5:21:24.877 PM /						
Creation of a new vacancy						
@createNewUser						

#	Step / Hook Details	Status	Duration
1	Given I am in Orange HRM web page	PASSED	0.806 s
2	Given I set the user name field with "Admin"	PASSED	0.444 s
3	And I set the password field with "admin123"	PASSED	0.039 s
4	When I click on the login button	PASSED	0.028 s
5	Then I must be in the Home Page	PASSED	1.730 s
6	When I click on the recruitment button	PASSED	1.908 s
7	Then I must be in the recruitment page	PASSED	0.518 s
8	When I click on the vacancies button	PASSED	1.267 s
9	Then I must be in the vacancies page	PASSED	0.500 s
10	When I click on the add new vacancy button	PASSED	0.955 s
11	And I set the vacancy name as "Financial Analyst"	PASSED	0.492 s
12	And I set the number of positions as "18"	PASSED	0.035 s
13	And I click on the job title for vacancy button	PASSED	0.546 s
14	And I select the job title for vacancy: "Chief Financial Officer"	PASSED	1.051 s
15	And I set the description for the vacancy as "We are seeking a highly motivated Financial Analyst to join our finance team."	PASSED	0.115 s
16	When I set the hiring manager in form field as "C"	PASSED	3.098 s
17	And I set the active option: "no"	PASSED	0.030 s
18	And I set the Publish in RSS Feed and Web Page option: "yes"	PASSED	0.000 s
19	Given I click on the save vacancy button	PASSED	1.034 s
20	When I click on the recruitment button	PASSED	1.337 s
21	When I click on the vacancies button	PASSED	1.301 s

#	Step / Hook Details	Status	Duration
22	Then The new created vacancy must have been recorded	PASSED	3.052 s
23	Given I click on the profile toggle button	PASSED	0.029 s
24	And I click on the logout button	PASSED	0.836 s
25	Then I must be back in the Login Page	PASSED	0.004 s

Create a new vacancy

PASSED		DURATION - 21.186 s			Steps Total - 25 Pass - 25 Fail - 0 Skip - 0	
/ 5:21:24.879 PM // 5:21:46.065 PM /						
Creation of a new vacancy						
@createNewUser						

#	Step / Hook Details	Status	Duration
1	Given I am in Orange HRM web page	PASSED	0.862 s
2	Given I set the user name field with "Admin"	PASSED	0.390 s
3	And I set the password field with "admin123"	PASSED	0.048 s
4	When I click on the login button	PASSED	0.031 s
5	Then I must be in the Home Page	PASSED	1.639 s
6	When I click on the recruitment button	PASSED	1.486 s
7	Then I must be in the recruitment page	PASSED	0.506 s
8	When I click on the vacancies button	PASSED	1.062 s
9	Then I must be in the vacancies page	PASSED	0.511 s
10	When I click on the add new vacancy button	PASSED	0.826 s
11	And I set the vacancy name as "Data Scientist"	PASSED	0.598 s
12	And I set the number of positions as "6"	PASSED	0.048 s
13	And I click on the job title for vacancy button	PASSED	0.488 s
14	And I select the job title for vacancy: "Chief Technical Officer"	PASSED	1.063 s
15	And I set the description for the vacancy as "We are seeking a highly motivated and skilled Data Scientist to join our dynamic team."	PASSED	0.143 s
16	When I set the hiring manager in form field as "D"	PASSED	3.101 s
17	And I set the active option: "yes"	PASSED	0.000 s

#	Step / Hook Details	Status	Duration
18	And I set the Publish in RSS Feed and Web Page option: "yes"	PASSED	0.000 s
19	Given I click on the save vacancy button	PASSED	1.047 s
20	When I click on the recruitment button	PASSED	1.650 s
21	When I click on the vacancies button	PASSED	1.586 s
22	Then The new created vacancy must have been recorded	PASSED	3.055 s
23	Given I click on the profile toggle button	PASSED	0.028 s
24	And I click on the logout button	PASSED	0.902 s
25	Then I must be back in the Login Page	PASSED	0.003 s