



monzo

91.8%

Attendance %

10.0%

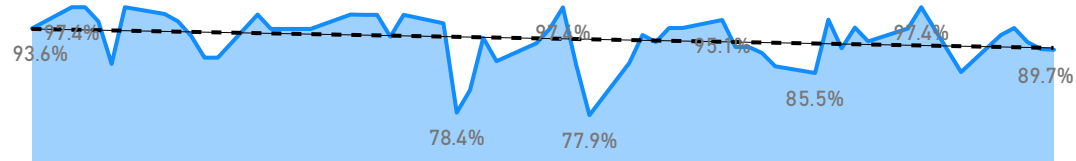
WFH %

1.1%

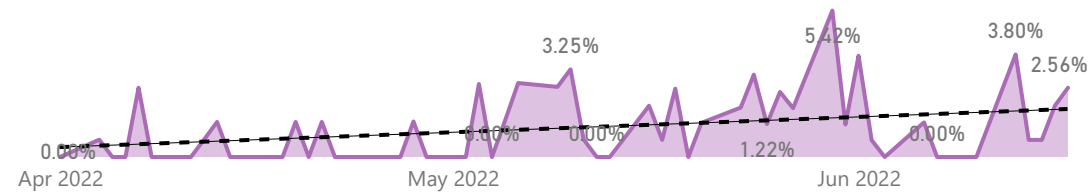
SL %

Employee ID	Attendance %	Present Days	WFH %
Atq -331	88.4%	38	10.5%
Atq -334	97.1%	67	0.0%
Atq -335	87.5%	91	4.4%
Atq -343	91.1%	51	3.9%
Atq -348	90.2%	55	9.1%
Atq -349	72.2%	39	0.0%
Atq -350	100.0%	13	100.0%
Atq -361	100.0%	5	100.0%
Atq -362	93.3%	28	0.0%
Atq -364	100.0%	25	0.0%
Atq -366	96.4%	54	0.0%
Atq -367	92.9%	52	5.8%
Total	91.8%	4009	10.0%

% of Attendance over time

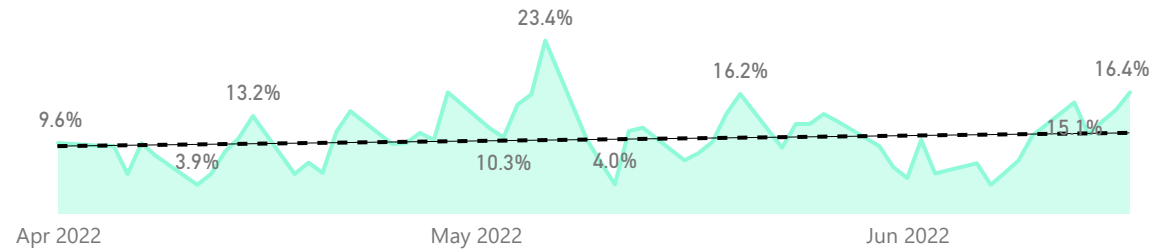


% of SL over time



Employee ID	01 April 2022	04 April 2022	05 April 2022	06 April 2022	07 April 2022
Atq -331	HPL	WFH	WFH	PL	P
Atq -334	P	P	P	P	P
Atq -335	P	P	P	P	P
Atq -343	P	P	P	P	P
Atq -348	P	P	P	P	P
Atq -349	P	P	P	P	P
Atq -350					
Atq -361					
Atq -362					
Atq -364					
Atq -366	P	P	P	P	P
Atq -367					
Total	HML	HPL	HPL	HPL	HI

% of WFH over time



01/04/2022

17/06/2022

day of week	Attendance %
Mon	93.2%
Tue	93.0%
Wed	92.1%
Thu	90.5%
Fri	90.1%
Total	91.8%

day of week	SL %
Mon	1.62%
Tue	1.22%
Thu	1.05%
Wed	0.93%
Fri	0.70%
Total	1.10%

day of week	WFH %
Fri	13.0%
Thu	11.5%
Mon	8.8%
Wed	8.4%
Tue	8.1%
Total	10.0%

SL - Sick Leave, WFH - Work From Home