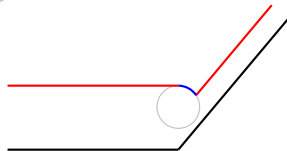
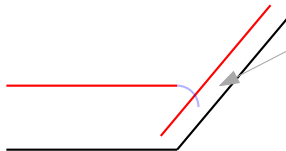
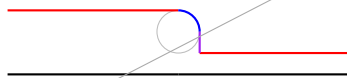
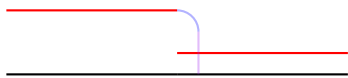


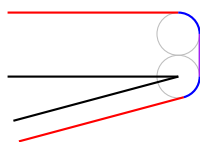
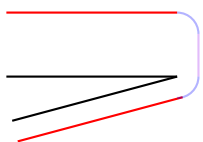
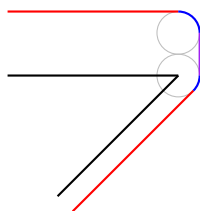
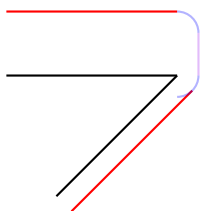
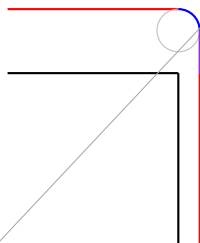
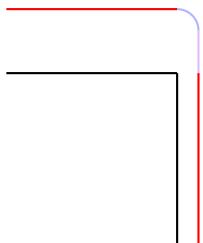
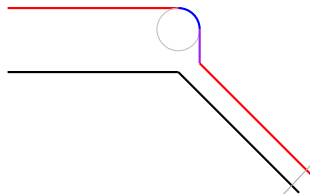
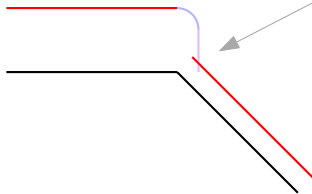
If offset segments intersect:
Clip to intersection
else:
Add a quarter arc



If quarter arc intersects small offset:
Clip arc and small offset at intersection
else:
Add a line segment from arc end to
perpendicular bisector of large path



If line segment intersects small offset:
Clip line segment and small offset at
intersection
else:
Add quarter arc to line segment



Clip quarter arc and line segment
at intersection