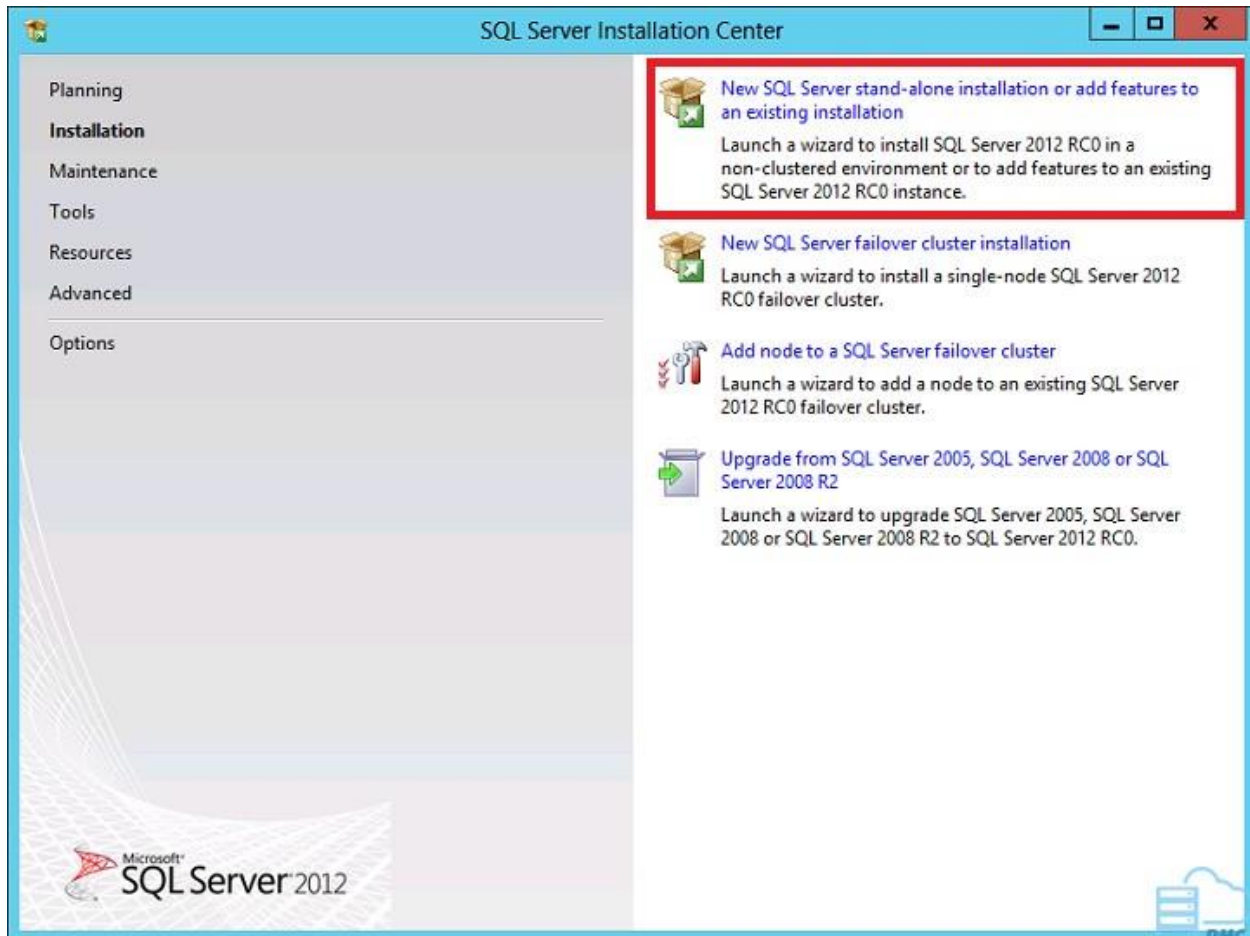


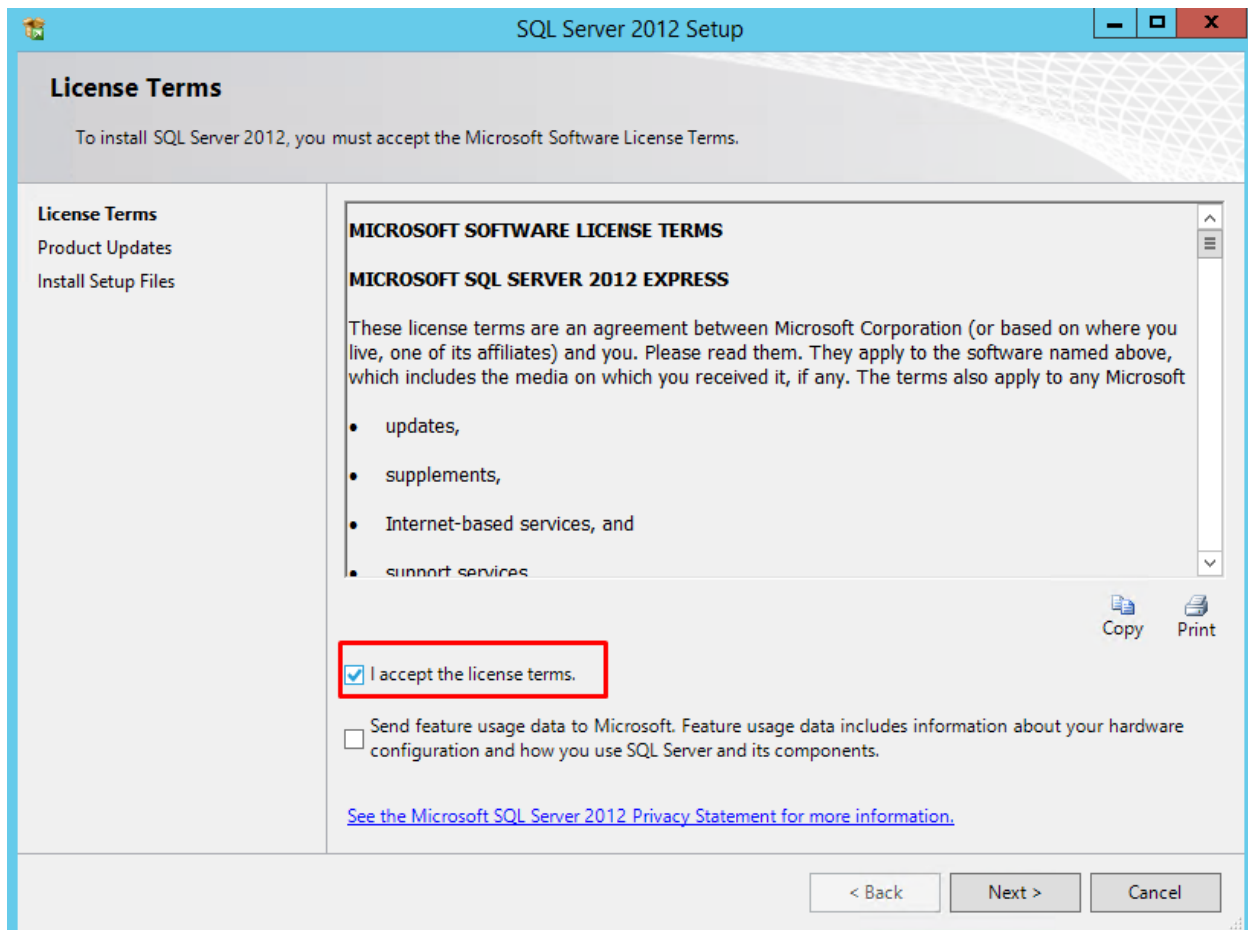
Cài đặt SQL Server 2012 Express

Chọn new **Installation** -> **New SQL Server stand-alone**

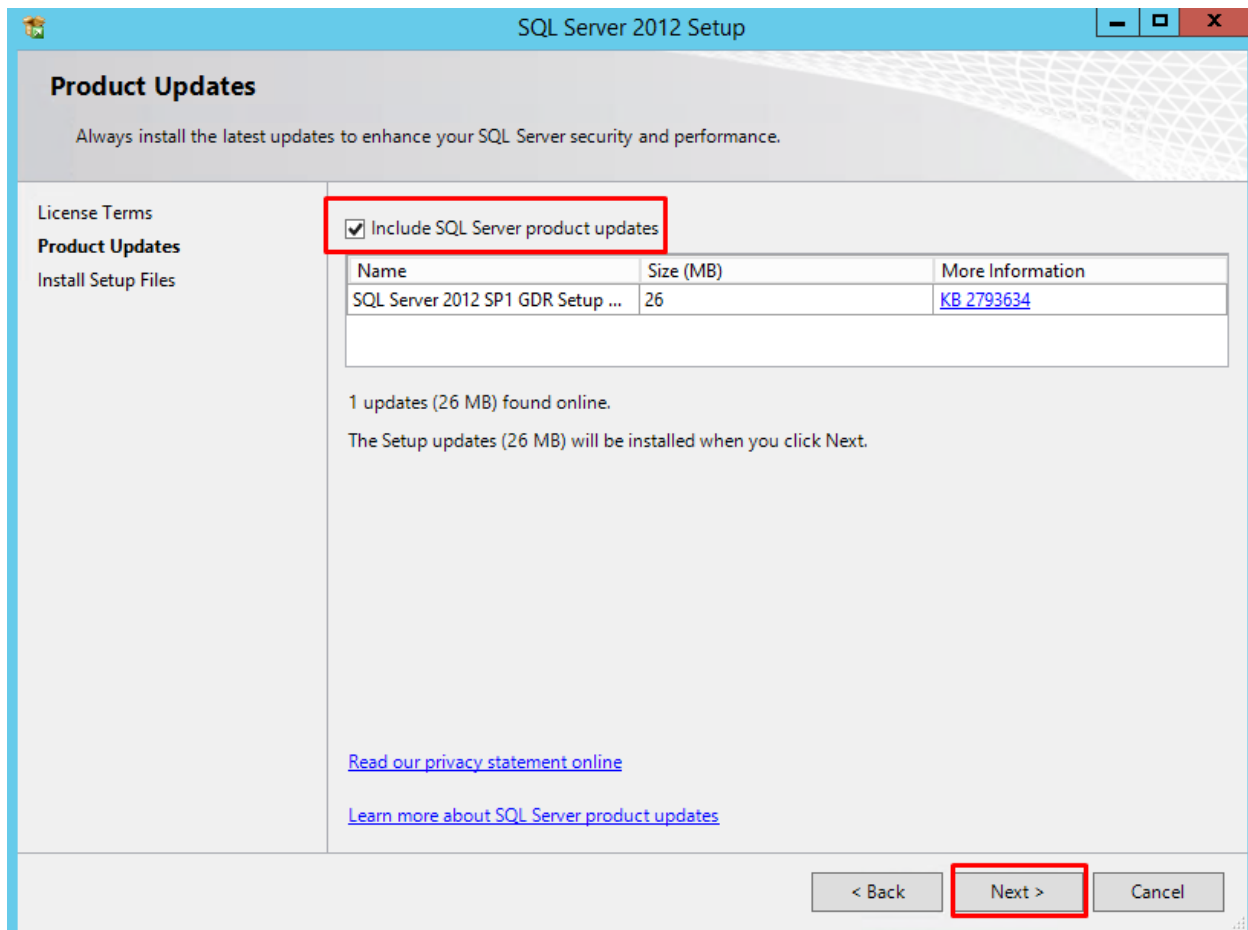


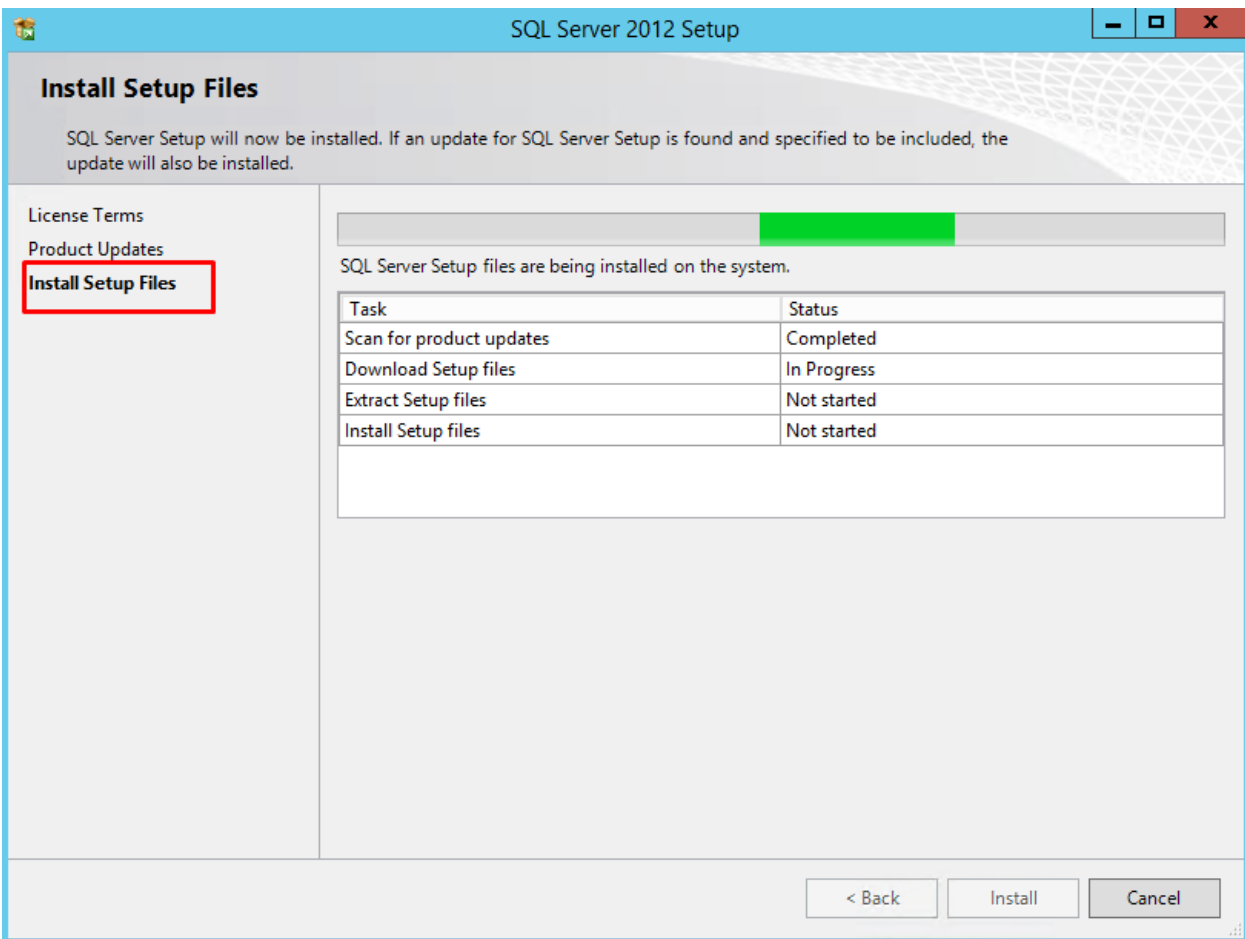
Lúc này sẽ hiện thị box như sau. Bạn chỉ cần chờ đợi cho phần mềm check sau đó chọn Next để tiếp tục quá trình cài đặt.

Chọn Accept và Next để tiếp tục



Tích chọn Include SQL Server product update rồi chọn Next





Chọn Select All rồi ấn **Next**

SQL Server 2012 Setup

Feature Selection

Select the Express features to install.

Setup Support Rules
Feature Selection
Installation Rules
Instance Configuration
Disk Space Requirements
Server Configuration
Database Engine Configuration
Error Reporting
Installation Configuration Rules
Installation Progress
Complete

Features:

Instance Features

- ☒ Database Engine Services
- ☒ SQL Server Replication

Shared Features

- ☒ SQL Client Connectivity SDK

Redistributable Features

Feature description:

The configuration and operation of each instance feature of a SQL Server instance is isolated from other SQL Server instances. SQL Server instances can operate side-by-side on the same computer.

Prerequisites for selected features:

Already installed:

- Microsoft .NET Framework 4.0
- Windows PowerShell 2.0
- Microsoft .NET Framework 3.5

To be installed from media:

- Microsoft Visual Studio 2010 Shell

Select All **Unselect All**

Shared feature directory: C:\Program Files\Microsoft SQL Server\

Shared feature directory (x86): C:\Program Files (x86)\Microsoft SQL Server\

< Back Next > Cancel Help

Điền đầy đủ như trong hình rồi ấn **Next**

SQL Server 2012 Setup

Instance Configuration

Specify the name and instance ID for the instance of SQL Server. Instance ID becomes part of the installation path.

Setup Support Rules
Feature Selection
Installation Rules
Instance Configuration
Disk Space Requirements
Server Configuration
Database Engine Configuration
Error Reporting
Installation Configuration Rules
Installation Progress
Complete

☐ Default instance
☒ Named instance:

Instance ID:

Instance root directory: ...

SQL Server directory: C:\Program Files\Microsoft SQL Server\MSSQL11.SQLEXPRESS

Installed instances:

Instance Name	Instance ID	Features	Edition	Version
---------------	-------------	----------	---------	---------

< Back **Next >** Cancel Help

Tiếp tục chọn automatic ở mục Startup Type

SQL Server 2012 Setup

Server Configuration

Specify the service accounts and collation configuration.

Service Accounts **Collation**

Microsoft recommends that you use a separate account for each SQL Server service.

Service	Account Name	Password	Startup Type
SQL Server Database Engine	NT Service\MSSQL\$SQL...		Automatic ▼
SQL Server Browser	NT AUTHORITY\LOCAL ...		Disabled ▼

< Back **Next >** Cancel Help

Chọn như trong hình rồi điền mật khẩu là 123456

SQL Server 2012 Setup

Database Engine Configuration

Specify Database Engine authentication security mode, administrators and data directories.

Setup Support Rules
Feature Selection
Installation Rules
Instance Configuration
Disk Space Requirements
Server Configuration
Database Engine Configuration
Error Reporting
Installation Configuration Rules
Installation Progress
Complete

Server Configuration | Data Directories | User Instances | FILESTREAM

Specify the authentication mode and administrators for the Database Engine.

Authentication Mode

☐ Windows authentication mode

☒ Mixed Mode (SQL Server authentication and Windows authentication)

Specify the password for the SQL Server system administrator (sa) account.

Enter password: [masked]

Confirm password: [masked]

Specify SQL Server administrators

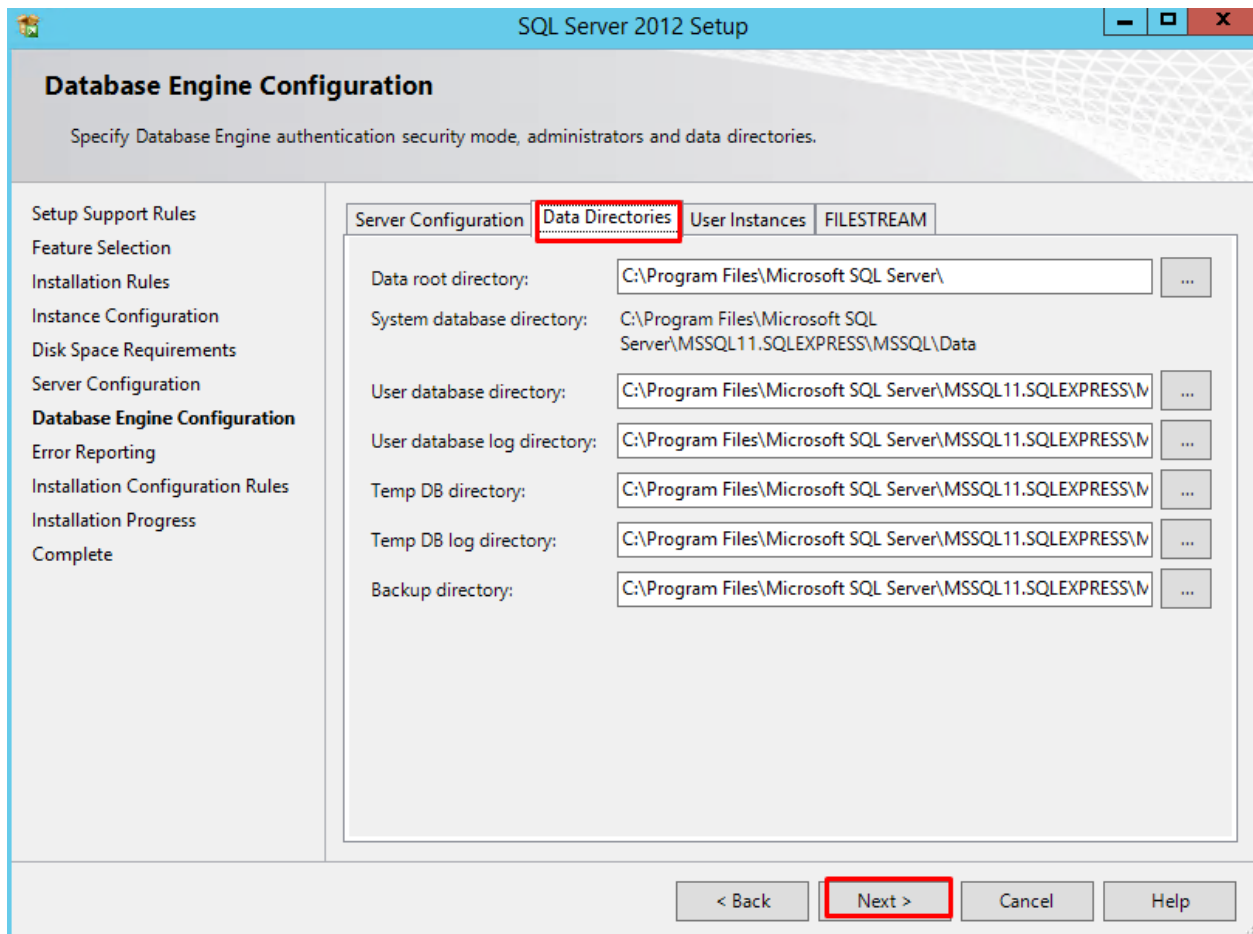
WIN-JL1P3B9F3JP\Administrator (Administrator)

SQL Server administrators have unrestricted access to the Database Engine.

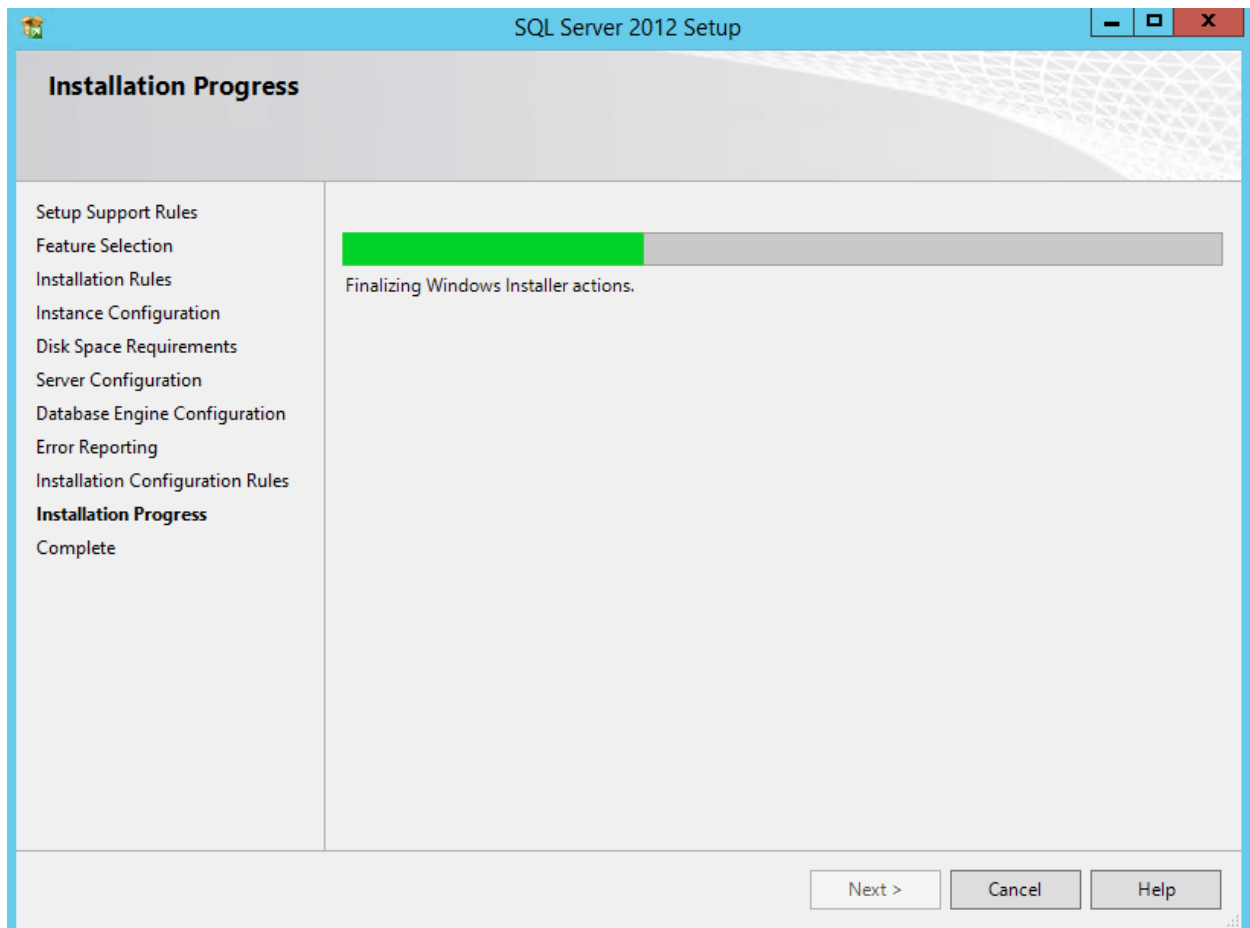
Add Current User | Add... | Remove

< Back | **Next >** | Cancel | Help

Rồi chọn Next



Quá trình cài đặt tự động sẽ được chạy



Và ấn close để kết thúc

