

ПРАКТИКУМ ПО РАБОТЕ С СИСТЕМАМИ КОНТРОЛЯ ВЕРСИЙ
«GIT И COMPOSER ДЛЯ НАЧИНАЮЩИХ»

Урок 10:

Знакомство с GitHub

Дмитрий Елисеев

<http://www.elisdn.ru>



Что будет сегодня

- Регистрация на GitHub
- Создание репозитория
- Подключение репозитория
- Клонирование
- Создание и отправка Pull Request

<https://github.com>

Sign up

Sign in

Join GitHub

The best way to design, build, and ship software.



Step 1:

Set up a personal account



Step 2:

Choose your plan



Step 3:

Go to your dashboard

Create your personal account

Username

This will be your username — you can enter your organization's username next.

Email Address

You will occasionally receive account related emails. We promise not to share your email with anyone.

Password

Use at least one lowercase letter, one numeral, and seven characters.

Confirm your password

By clicking on "Create an account" below, you are agreeing to the [Terms of Service](#) and the [Privacy Policy](#).

You'll love GitHub

Unlimited collaborators

Unlimited public repositories

- ✓ Great communication
- ✓ Friction-less development
- ✓ Open source community

Create an account

Personal settings
Profile
Account settings
Emails
Notification center
Billing
SSH keys
Security
Applications
Repositories
Organizations

Need help? Check out our guide to [generating SSH keys](#) or [troubleshoot](#)

SSH Keys

This is a list of SSH keys associated with your account. Remove any ke



Diman@DIMAN-PC

bf:f1:64:e8:b2:4d:41:ac:d5:e7:f8:44:8b:d5:0a:4d

Added on Apr 24, 2012 — Last used on Jan 16, 2015



mail@elidsn.ru

1a:74:c5:be:2b:5a:26:55:59:79:2d:16:53:51:04:26

Added on Jun 9, 2012 — ⓘ No recent activity

~/.ssh/id_rsa.pub

```
$ ssh-keygen -t rsa -C "mail@elisdn.ru"
```

<http://travistidwell.com/jsencrypt/demo/index.html>



Contributions

Repositories

Public activity


Edit profile

Popular repositories


	inline-widgets-behavior	15 ★
Allows to render widgets in page content of Y...		
	phpbb-integration-kit	6 ★
Synchronises phpBB3 forum users with Yii U...		
	category-behavior	5 ★
Contains popular methods for searching and ...		
	purify-text-behavior	5 ★
HTML Purifier & Markdown Behavior for Yii M...		
	zii-toggle-column	5 ★
Allows simple manage boolean attributes insi...		

Repositories contributed to

	yiisoft/yii2	4,724 ★
Yii 2 framework main development repo		
	yiidoc/yii2-datepicker	1 ★
Extension Bootstrap DatePicker for Yii2 fram...		
	selectel/storage	4 ★
Utilities and examples for work with Selectel ...		




Owner

 **EllisDN** ▾

/

Repository name


test 

Great repository names are short and memorable. Need inspiration? How about **drunken-oc**

Description (optional)

Test repo

☒  **Public**
Anyone can see this repository. You choose who can commit.

☐  **Private**
You choose who can see and commit to this repository.

☐ **Initialize this repository with a README**

This will let you immediately clone the repository to your computer. Skip this step if you're impo

Add .gitignore: **None** ▾

Add a license: **None** ▾



Create repository

Quick setup — if you've done this kind of thing before

or HTTPS SSH `git@github.com:ElisDN/test.git`



We recommend every repository include a [README](#), [LICENSE](#), and [.gitignore](#).

...or create a new repository on the command line

```
echo "# test" >> README.md
git init
git add README.md
git commit -m "first commit"
git remote add origin git@github.com:ElisDN/test.git
git push -u origin master
```



...or push an existing repository from the command line

```
git remote add origin git@github.com:ElisDN/test.git
git push -u origin master
```



```
$ git init project  
$ cd project  
$ touch text.txt  
$ git add .  
$ git commit -m 'Initial commit'
```

```
$ git remote add origin git@github.com:XXXXXX/test.git  
$ git push -u origin master
```

```
$ git remote set-url origin https://github.com/XXXXX/test.git
```

```
$ git remote add origin git@github.com:XXXXXX/test.git
$ git push -u origin master
Counting objects: 3, done.
Writing objects: 100% (3/3), 208 bytes | 0 bytes/s, done.
Total 3 (delta 0), reused 0 (delta 0)
To git@github.com:ElisDN/test.git
 * [new branch]      master -> master
Branch master set up to track remote branch master from origin.
```


Test repo — Edit

 **1** commit

 **1** branch

 **0** releases



 branch: **master** ▼

test / +

Initial commit




ElisDN authored a minute ago



text.txt

Initial commit

Help people interested in this repository understand your project by adding a README!

 Unwatch ▾ 1

 Star 0


 Fork 0

<https://github.com/ElisDN/test>

HTTPS clone URL

https://github.cc



You can clone with [HTTPS](#), [SSH](#),
or [Subversion](#). 



Download ZIP

SSH clone URL

git@github.com:El



You can clone with [HTTPS](#), [SSH](#),
or [Subversion](#). [?](#)



Download ZIP

```
$ git clone git@github.com:XXXXXX/test.git
```

```
$ git clone git@github.com:XXXXXX/test.git
Cloning into 'test'...
remote: Counting objects: 3, done.
remote: Total 3 (delta 0), reused 3 (delta 0)
Receiving objects: 100% (3/3), done.
Checking connectivity... done
```

```
$ cd test
```

ElisDN/test

user/test

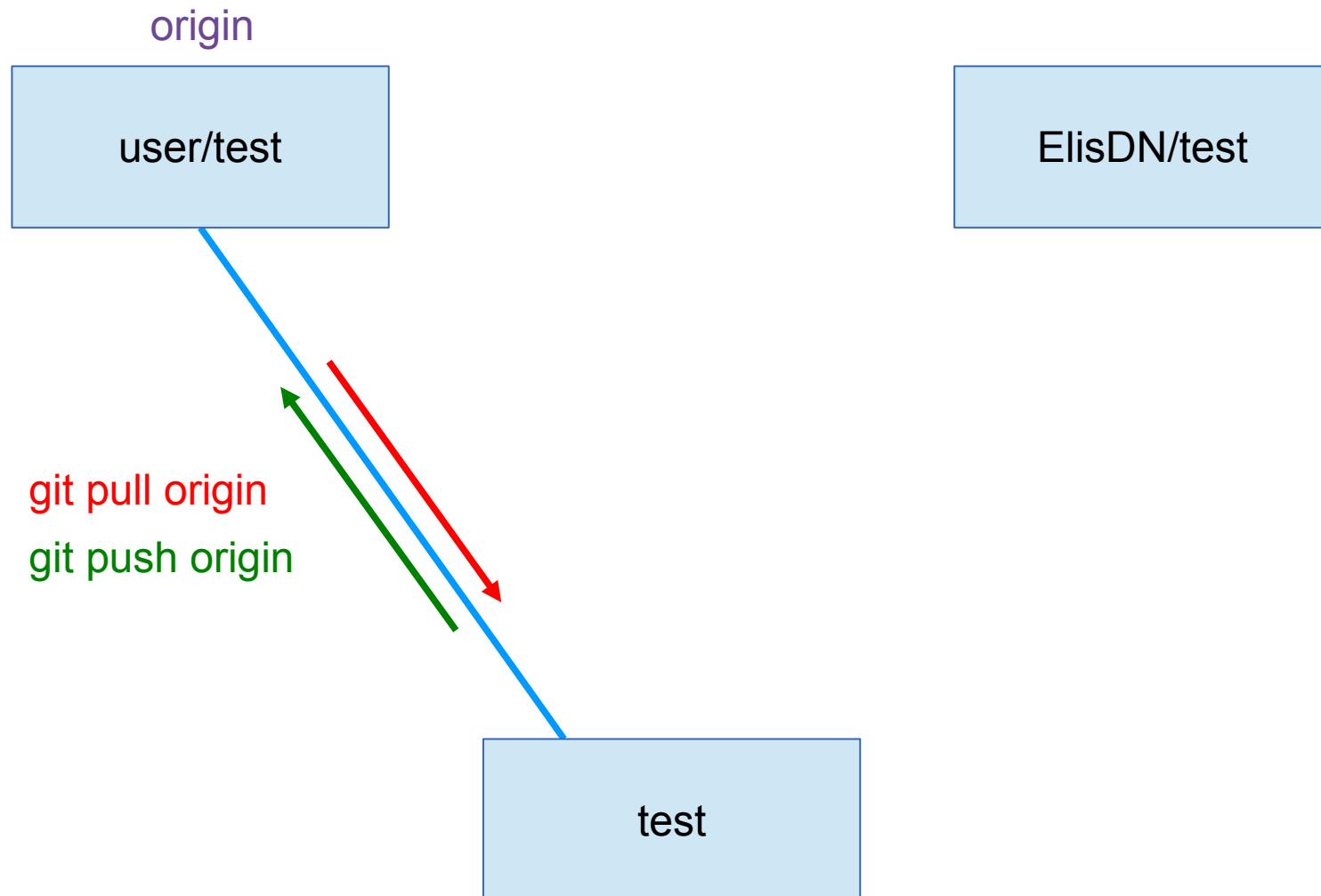
fork

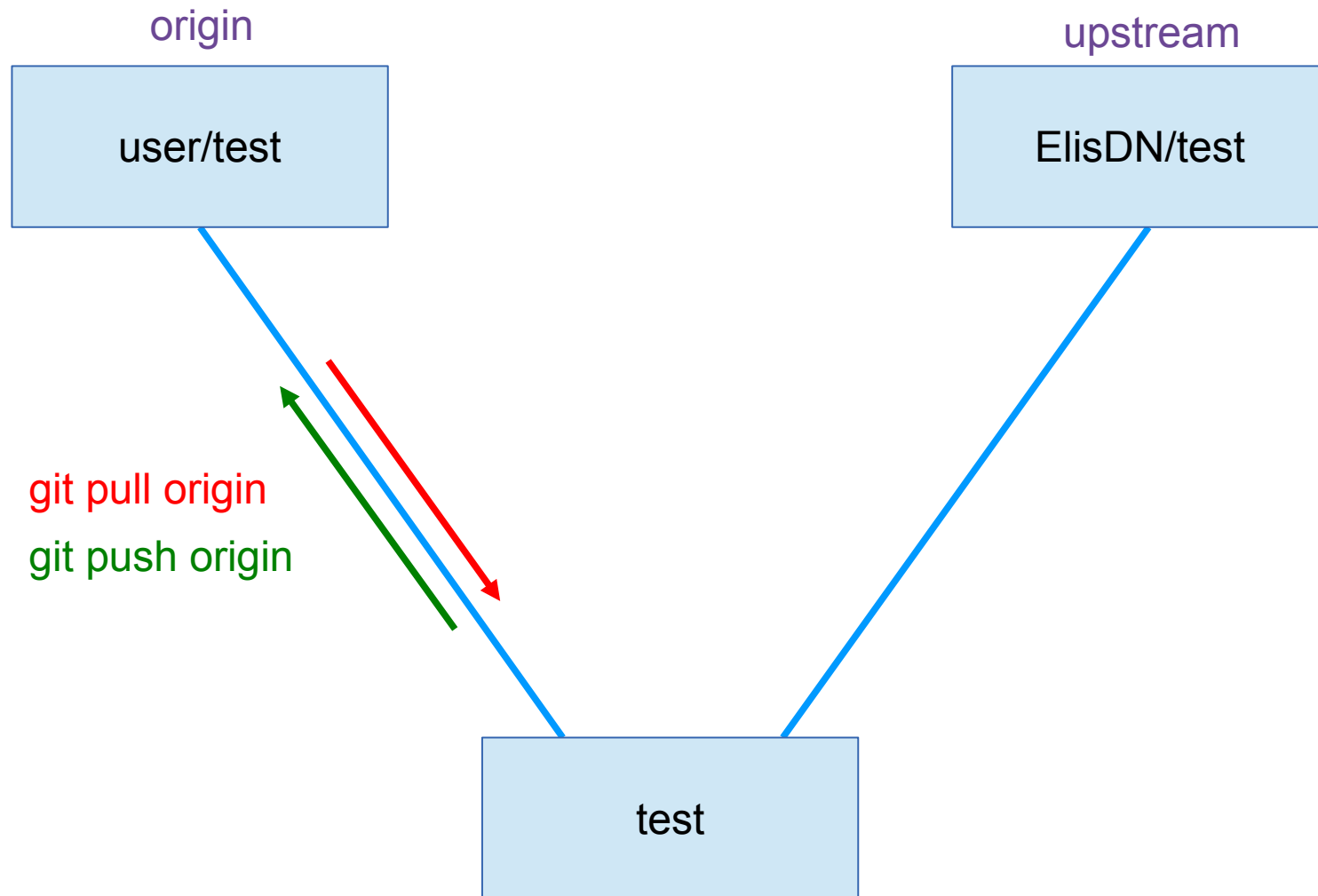


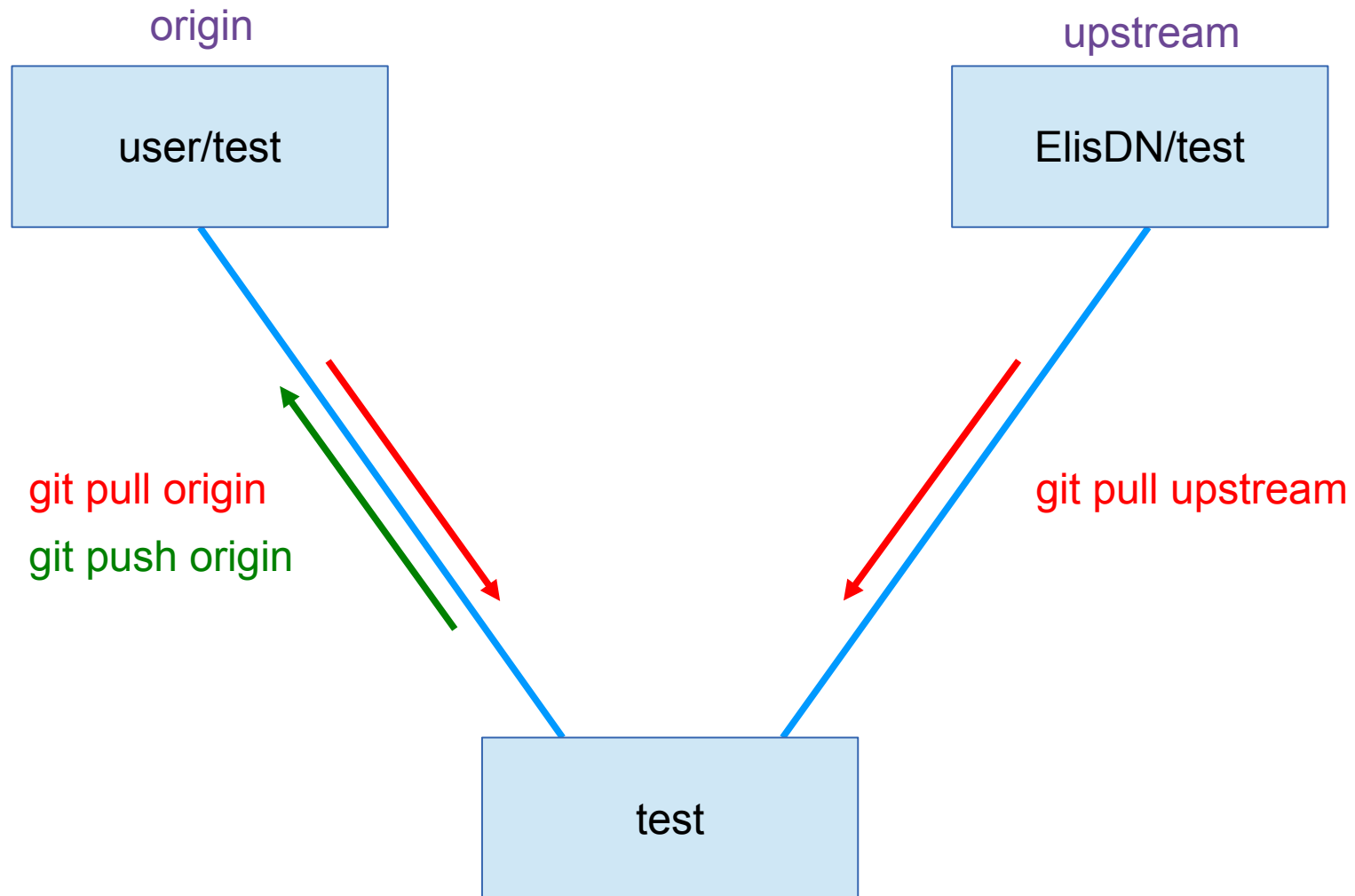
ElisDN/test

user/test

ElisDN/test







```
$ git remote add upstream git@github.com:ElisDN/test.git
```

```
$ git reset --hard HEAD~
```

```
$ git pull upstream master  
$ git push origin master
```



```
$ git checkout -b feature  
$ echo 'Vasya' >> text.txt  
$ git commit -a -m 'Added Vasya'
```

```
$ git push origin feature
```



branch: master ▾

test / +

This b

Initial



El



tex

Switch branches/tags



Branches

Tags

feature



master

Help people interested in this repository understand your project by adding a README!

 Compare & pull request



base fork: **ElisDN/test** ▼

base: **master** ▼

...

head fork: **XXXXXX/test** ▼

compare: **feature** ▼

Added Vasya

Write

Preview

 Markdown supported

 Edit in fullscreen

Leave a comment

Attach images by dragging & dropping, [selecting them](#), or pasting from the clipboard.



✓ **Able to merge.**

These branches can be automatically merged.

Create pull request

 **1** commit

 **1** file changed

 **0** commit comments


 **1** contributor

Added Paha(new function) #2

Edit New Issue



Open pavlinter wants to merge 1 commit into ElisDN:master from pavlinter:feature

Conversation 0 Commits 1 Files changed 1 +4 -0




pavlinter commented a minute ago

bla bla bla bla bla blabla bla bla



Added Paha


63523a0



This pull request can be automatically merged.

You can also merge branches on the [command line](#).

Merge pull request



Write Preview

Markdown supported Edit in fullscreen

Leave a comment

Attach images by dragging & dropping, [selecting them](#), or pasting from the clipboard.

Close pull request Comment

Labels
None yet

Milestone
No milestone


Assignee
No one—[assign yourself](#)

Notifications

Unsubscribe

You're receiving notifications because you're subscribed to this repository.

1 participant



Lock pull request

```
$ git pull upstream master  
$ git push origin master
```

```
$ git branch -d feature  
$ git push origin :feature
```


Что узнали сегодня

- Регистрация на GitHub
- Создание репозитория
- Подключение репозитория
- Клонирование
- Создание и отправка Pull Request