



PIZZA SALES REPORT

Jan / 01 / 2015 - Dec / 31 / 2015

Total Revenue

817.86K

Avg Order Value

38.31

Total Pizzas Sold

49.57K

Total Orders

21.35K

Avg Pizzas Per Order

2.32

Date

1/1/2015



12/31/2015



Name

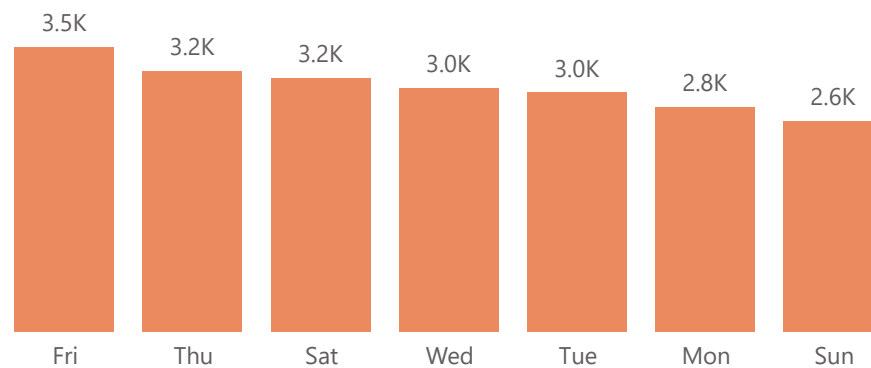
All



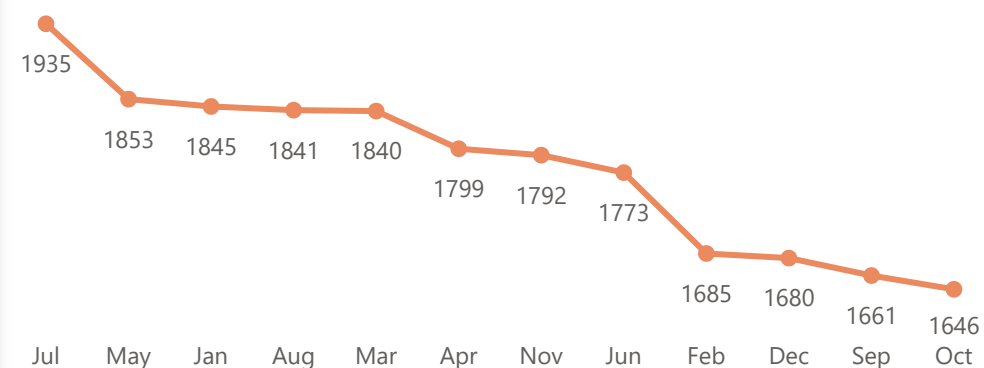
Category

- ☐ Select all
- ☐ Chicken
- ☐ Classic
- ☐ Supreme
- ☐ Veggie

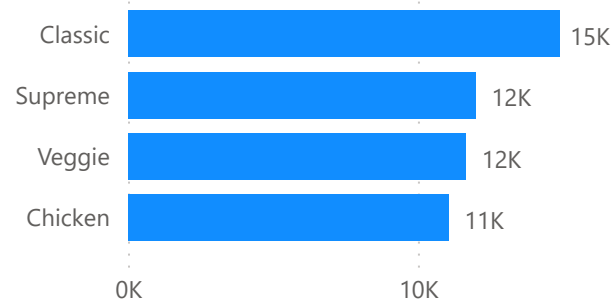
Daily Trend for Total Orders



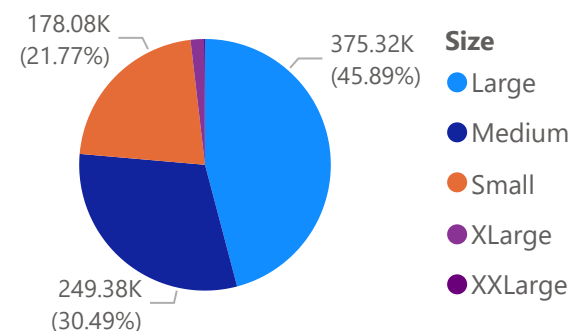
Monthly Trend for Orders



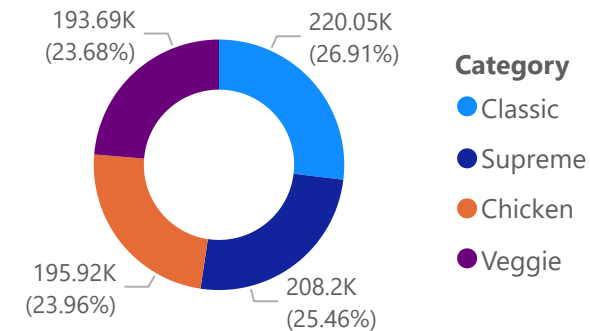
Total Pizzas Sold by Category



Percentage Of Sales By Size



Percentage Of Sales By Pizza Category





PIZZA SALES REPORT

Jan / 01 / 2015 - Dec / 31 / 2015

Total Revenue

817.86K

Avg Order Value

38.31

Total Pizzas Sold

49.57K

Total Orders

21.35K

Avg Pizzas Per Order

2.32

Date

1/1/2015



12/31/2015



Name

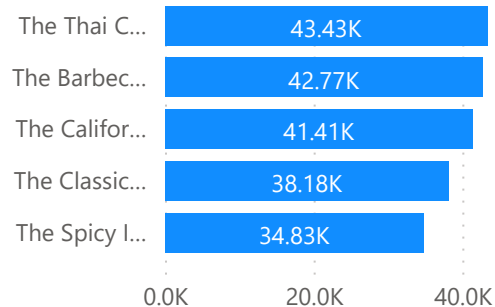
All



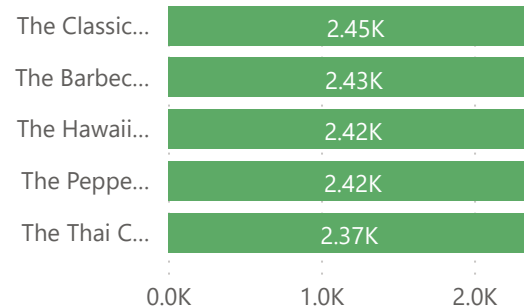
Category

- ☐ Select all
- ☐ Chicken
- ☐ Classic
- ☐ Supreme
- ☐ Veggie

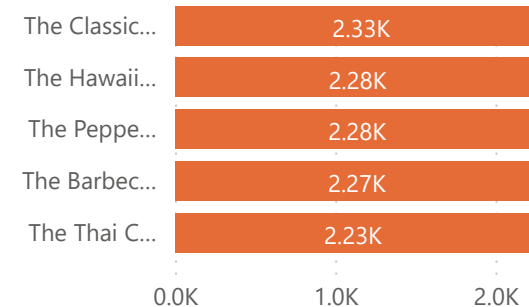
Top 05 Pizza By Revenue



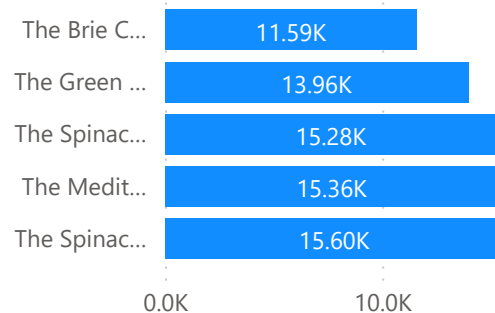
Top 05 Pizza By Quantity



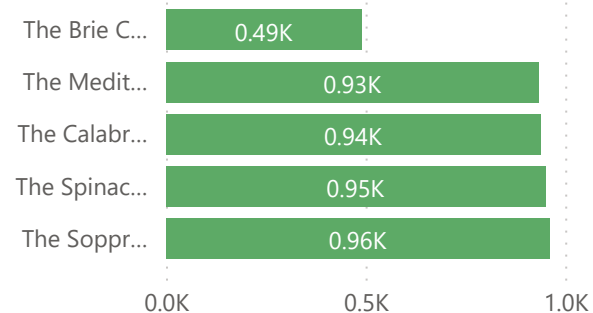
Top 05 Pizza By Total Orders



Bottom 05 Pizza By Revenue



Bottom 05 Pizza By Quantity



Bottom 05 Pizza By Total Orders

