

## Settings For Bodog and Ignition Poker

**Settings**  
(Press ESC key to close)

Table Settings

Game Play Settings

Default Buy-in

About This Software

**Table Settings**  
Game details describes the flow of action at the table. You can customize it to show more less information depending on your preferences.

**Sounds**

- ☒ **Sounds On** Turn on game play sounds on the table.
  - ☒ **Action Alerts Sounds Only** Only sound alert on your turn to act.
  - ☒ **Multi-Table Sounds** Hear sounds on all tables even when not in focus.
  - ☒ **5-Second Warning** Special alert when there are 5 seconds left in your timer.
- ☐ **Sounds Off** Turn off all game play sounds on the table.

**Chat**


- ☒ **Block All Chat** Chat from opponents on the table will not be displayed.

**Play Money**

- ☒ **Show Play Money Tables** Play Money games will be displayed in the game list.


**Change Background**

Red



**Select Card Design**

Black/White



## For Bodog Poker:

### Change Background

Red ▼



### Select Card Design

White/Red ▼



Table Settings

Game Play Settings

Default Buy-in

About This Software

Game Play SettingSeating

### Game Play Settings

☒ Show Pot Total

Display the Pot Total for each hand above the main pot.

☒ Show Bet Value

View your opponents numeric Bet Values along with their chips for each round of betting.

☐ Show Hand Strength

Display your best 5-card hand to the right of your pocket cards.

☐ Show Table Spotlight

Turn on the Spotlight to follow the action at the Poker table.

☐ Show Game Play Animation

Turn on Game Play animation such as chip and card movements.

☐ Show Winning Hands Animations

Turn on Winning Hand Animation to see 'Flaming' cards on a winning flush or a Full House and 'Electrified' cards for Quads or better.

☒ Show All-In Percentage

Turn on All-In Winning Percentage when players go All-In a Hand.

☒ Rabbit Card

Displays the next card that would have been dealt after the hand has ended.

☒ Folded Hand Display

Show your folded pocket cards until the end of each hand. Opponents will not see them.

☐ Use Four Colored Deck

Use a 4 colored deck. Clubs will be shown as green and diamonds will be blue.

☒ Disable Enter to Bet

Prevents the keyboard Enter key from placing a bet.

☒ Disable Pop to Front

Prevents the table from popping in front of other windows when it is your turn.

☒ Auto Muck Hands

Always muck losing/uncalled hands.

☐ Enable Fold and Show

Enable the ability to fold and show your hand at the showdown.

☐ Zone Poker Message

Display message during Zone Poker registration.

☒ Show Re-buy/Add-on Message

Displays the message during registration for tournaments where Re-buy/Add-on are configured.

## Settings

(Press ESC key to close)



Table Settings

Game Play Settings

Default Buy-in

About This Software

Game Play Setting

Seating

Select a Seating Position

■ Do not use preferred seating option.



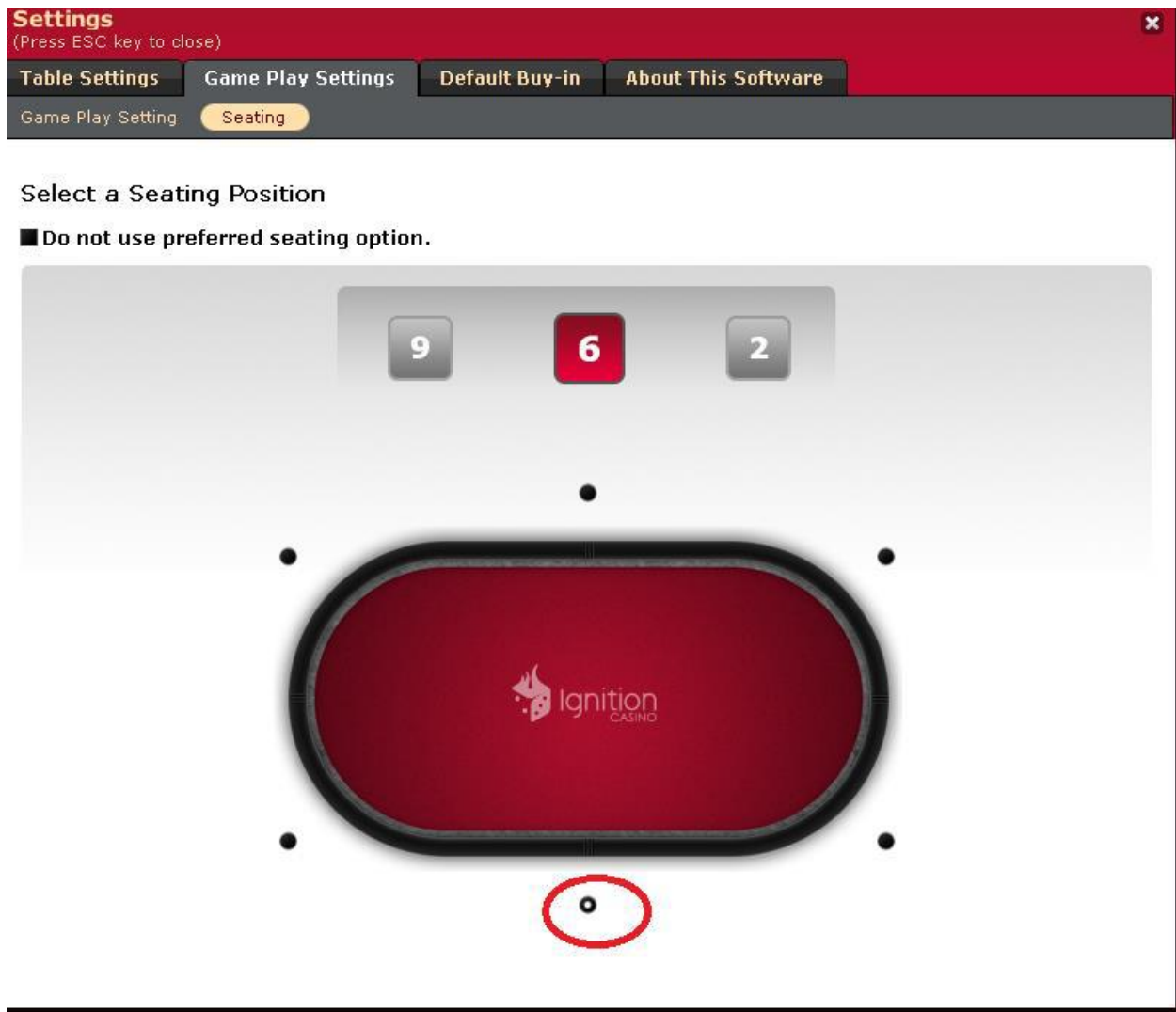


Table size should be default. If for some reason it is not – click “Default button”:

